Maharshi Karve Stree Shikshan Samstha's



Cummins College of Engineering for Women

Sharpening Engineering Acumen with a difference NAAC Accredited



Approved by AICTE, New Delhi & DTE, Mumbai Affiliated to Rashtrasant Tukadoji Maharaj Nagpur University

6.3.2.1. Number of teachers provided with financial support to attend conferences/workshops and towards membership fee of professional bodies year wise during the last five years

Year	2022-23	2021-22	2020-2021	2019-2020	2018-19
Number	33	8	4	39	18



Dr. Millind Khanapurkar Principal Habarah Karva Stras Bibkahan Sanetha'a Sarenna College of Engineering for Women

Tel. No.: 9657667030
 E-mail: office@cumminscollege.edu.in,
 website: www.cumminscollege.edu.in







Maharshi Karve Stree Shikshan Samstha's



Cummins College of Engineering for Women

Sharpening Engineering Acumen with a difference NAAC Accredited



Approved by AICTE, New Delhi & DTE, Mumbai Affiliated to Rashtrasant Tukadoji Maharaj Nagpur University

Academic Year

2022-23

Audited Statement of Accounts

Highlighting Financial Support to Teachers

Tel. No.: 9657667030 E-mail: office@cumminscollege.edu.in,
website: www.cumminscollege.edu.in









Trial Balance

1-Apr-22 to 31-Mar-23

*	Onening	Transac	tione	Page 1 Closing
Particulars	Opening Balance	Debit	Credit	Balance
Capital Account	5,18,50,885.00 Cr	26,46,982.00	1,10,77,405.00	6,02,81,308.00 Cr
Depreciation Fund	4,94,99,603.00 Cr		51,72,462.00	5,46,72,065.00 Cr
Depreciation Fund on DIK	49,494.00 Cr		10,509.00	60,003.00 Cr
Depreciation Fund on Own Asset	4,70,15,113.00 Cr			4,95,40,593.00 Cr
Depreciation Fund Specific Donation	24,34,996.00 Cr		26,36,473.00	50,71,469.00 Cr
	23,51,282.00 Cr	26,46,982.00	59,04,943.00	56,09,243.00 Cr
Non Current Liabilities		10,509.00	20,519.00	
Non Recurring DIK Utilised Non Recurring Specific Donation Utilised	27,770.00 Cr 23,23,512.00 Cr	26,36,473.00	58,84,424.00	
Current Liabilities	1,48,45,784.44 Cr	2,91,39,604.16	2,62,47,229.27	
Duties & Taxes	83,440.00 Cr	16,91,981.00	17,33,832.00	1,25,291.00 Cr
GST	34,330.00 Cr	4,44,908.00	4,43,102.00	
CGST	17,165.00 Cr	2,22,454.00	2,21,551.00	
	17,165.00 Cr	2,22,454.00	2,21,551.00	
SGST				
TDS	49,110.00 Cr	12,47,073.00	12,90,730.00	The second of th
TDS on Contractor	17,111.00 Cr	1,90,973.00	1,99,477.00	
TDS on Professional Fees TDS on Salary	31,999.00 Cr	1,68,780.00 8,87,320.00	2,03,933.00 8,87,320.00	
Deposits From Others	1,45,147.00 Cr		2,91,793.00	4,36,940.00 Cr
Secuirty Deposit From Suppliers	1,45,147.00 Cr		2,91,793.00	
	20,93,699.00 Cr	67,000.00	5,05,000.00	
Deposits From Students		The second secon	4,48,000.00	A STATE OF THE PARTY OF THE PAR
Caution Money Deposit	19,51,000.00 Cr	22,000.00	The state of the s	
Library Deposit	1,42,699.00 Cr	45,000.00	57,000.00	
Indirect Receipts & Payments	80,102.00 Cr	8,91,430.00	8,96,230.00	
College Events / Workshops		5,070.00	7,670.00	
National Seminar		5,070.00	7,670.00	
Salary Deductions	80,102.00 Cr	8,86,360.00	8,88,560.00	
Mediclaim		1,03,160.00	1,03,160.00	
Other Deduction	20,702.00 Cr	28,300.00	28,300.00	
Profession Tax	12,600.00 Cr	1,62,700.00	1,63,100.00	13,000.00 Ci
Provident Fund - Employee's Contri	46,800.00 Cr	5,92,200.00	5,94,000.00	48,600.00 Ci
Other Current Liabilities	1,04,25,048.40 Cr	1,26,44,391.16	1,03,88,192.27	81,68,849.51 Cr
Alumnae Association	1,000.00 Cr	1,600.00	600.00	
	5,04,584.00 Cr	42,87,608.16	50,11,851.16	
Amounts Payable	14,71,701.90 Cr	3,78,526.00	5,95,219.60	
Fee Refundable	1,49,562.50 Cr	1,45,864.00	1,82,161.00	
Prepaid Fees			45,96,595.51	
Provision For Expenses	80,20,624.00 Cr	78,14,463.00	1,765.00	
Staff Contingency Fund	2,77,576.00 Cr	16,330.00	1,765.00	
Recurring Grants Unutilised	1,03,865.04 Cr	26,622.00		77,243.04 Ci
Other Grants-Recurring Unutilised	1,03,865.04 Cr	26,622.00		77,243.04 Ci
Schoarships & Freeships	53,988.00 Cr	93,021.00	93,021.00	
Interest on Endownment Scholarship	53,988.00 Cr	93,021.00	93,021.00	53,988.00 Cr
University / Board Payments	3,27,799.00 Cr	19,51,478.00	16,56,323.00	32,644.00 Cr
Exam Fees Payable	3,27,799.00 Cr	19,46,038.00	16,50,883.00	
Payable F.Y.Exam Fees	0,27,700.00	7,39,139.00	7,39,164.00	
Payable L.Y.Exam Fees	5,386.00 Cr	2,15,544.00	2,36,356.00	
	3,18,128.00 Cr	6,83,123.00	3,71,416.00	
Payable S.Y.Exam Fees	4,285.00 Cr	3,08,232.00	3,03,947.00	
Payable T.Y. Exam Fees	4,200.00 01		5,440.00	
Other Fees Payable to University		5,440.00		
Bhaubij Donation Received		33,20,227.00	33,20,227.00	
Salary Payable	58,342.00 Cr	51,499.00		6,843.00 C
Specific Donation Unutilised-Non Recurring	8,95,544.00 Cr	58,84,424.00	52,66,080.00	
Specific Donation Unutilised Non Recurring Specific Donation Unutilised Recurring	5,78,810.00 Cr	25,17,531.00	20,96,531.00	1,57,810.00 C

Carried Over

6.66.96.669.44 Cr

3.17.86.586.16

3.73.24.634.27 7.22.34.717.55 Cr

land

Particulars	Opening Transactions		tions	s Closing	
Particulars	Balance	Debit	Credit	Balance	
Brought Forward	6,66,96,669.44 Cr	3,17,86,586.16	3,73,24,634.27	7,22,34,717.55 Ci	
Fixed Assets	6,38,73,550.97 Dr	87,70,048.00	1.05.186.00	7,25,38,412.97 Di	
Fixed Assets-DIK	77,264.00 Dr	20,519.00		97,783.00 Di	
Equipment - DIK	35,500.00 Dr			35,500.00 D	
Mechanical Lab Equipments (DIK)	32,000.00 Dr			32,000.00 D	
Office/ Other Equipments (DIK)	3,500.00 Dr			3,500.00 D	
Library Books -DIK	41,764.00 Dr	4,219.00		45,983.00 D	
Library Books General (DIK)	41,764.00 Dr	4,219.00		45,983.00 D	
Furniture & Fixtures -(DIK)		14,300.00		14,300.00 D	
Vehicles (DIK)		2,000.00		2,000.00 D	
Fixed Assets-Own	5,89,18,748.97 Dr	11,31,633.00		6,00,50,381.97 D	
Computers-Own	97,61,283.50 Dr	4,05,874.00		1,01,67,157.50 D	
Computer Lab Computers (Own)	13,41,820.00 Dr	4,05,874.00		17,47,694.00 D	
Electronics Lab Computers (Own)	16,500.00 Dr	4,00,074.00		16,500.00 D	
Office / Others Computers (Own)	84,02,963.50 Dr			84,02,963.50 D	
	2,66,80,362.88 Dr			2,66,80,362.88 D	
Equipment -Own Allied Lab Equipments (Own)	12,75,125.63 Dr			12,75,125.63 D	
Computer Lab Eqquipments (Own)	18,600.00 Dr			18,600.00 D	
Electrical Lab Equipments (Own)	45,72,204.00 Dr			45,72,204.00 D	
Electronics Lab Equipments (Own)	6,970.00 Dr			6,970.00 D	
Mechanical Lab Equipments (Own)	69,52,872.25 Dr			69,52,872.25 D	
Net Working Project Equipments(Own)	1,40,322.00 Dr			1,40,322.00 D	
Office/ Other Equipments(Own)	1,37,14,269.00 Dr			1,37,14,269.00 D	
Library Books -Own	30,94,649.00 Dr	4,03,902.00		34,98,551.00 D	
Library Books General (Own)	29,32,157.00 Dr	4,03,902.00		33,36,059.00 D	
Library Books Students (Own)	1,62,492.00 Dr	4,00,302.00		1,62,492.00 D	
The state of the s		2 21 057 00		1,89,44,310.59 D	
Furniture & Fixtures (Own)	1,86,22,453.59 Dr	3,21,857.00		7,60,000.00 D	
Vehicles (Own)	7,60,000.00 Dr	E0 04 404 00			
Fixed Assets-SD	47,58,508.00 Dr	58,84,424.00		1,06,42,932.00 D 71,98,172.00 D	
Computers-Specific Donation	16,96,068.00 Dr	55,02,104.00			
Computer Lab Computers (SD)	9,42,500.00 Dr	55,02,104.00		64,44,604.00 D 3,77,000.00 D	
Electronics Lab Computers (SD)	3,77,000.00 Dr			1,48,680.00 D	
Networking Project Computers (SD)	1,48,680.00 Dr			2,27,888.00 D	
Office / Other Computers (SD)	2,27,888.00 Dr	0 00 000 00		34,44,760.00 D	
Equipment -Specific Donation	30,62,440.00 Dr	3,82,320.00		2,91,292.00 D	
Electronics Lab Equipments (SD)	2,91,292.00 Dr				
Mechanical Lab Equipments (SD)	15,14,730.00 Dr			15,14,730.00 D	
Net Working Project Equipments (SD)	10,65,344.00 Dr	0.00.000.00		10,65,344.00 D 5,73,394.00 D	
Office/ Other Equipments (SD)	1,91,074.00 Dr	3,82,320.00	4 05 400 00		
Work in Progress	1,19,030.00 Dr	17,33,472.00	1,05,186.00	17,47,316.00 D	
Current Assets	3,65,89,645.99 Dr	18,28,29,267.93		4,16,35,049.42 D	
Deposits (Asset)	2,64,952.00 Dr	1,40,800.00	15,000.00		
Deposits- Electricity	2,62,952.00 Dr	1,25,800.00		3,88,752.00 D	
Deposits- Gas	1,500.00 Dr			1,500.00 D	
Deposits- Telephone	500.00 Dr		100 000 00	500.00 D	
Deposits To Others		15,000.00	15,000.00		
Loans & Advances (Asset)	43,052.00 Dr	12,16,818.00	12,49,737.00	10,133.00 D	
Advance to Staff	1,072.00 Dr	10,27,865.00	10,28,937.00		
Advance for Expenses to Staff	1,072.00 Dr	10,27,865.00	10,28,937.00		
Advance to Supplier	41,980.00 Dr	1,88,953.00	2,20,800.00		
Advance to Supplier	41,980.00 Dr	1,88,953.00	2,20,800.00	10,133.00 D	
Cash-in-hand	8,035.00 Dr	1,01,39,460.00	1,01,29,305.00		
Advance to Supplier Advance to Supplier Cash-in-hand Cash In Hand Revenue Stamp Hingna, Magps: 441110	8,035.00 Dr	1,01,38,681.00 779.00	1,01,28,526.00 779.00		
Carried Over	3.37.66.527.52 Dr	22.33.85.902.09	21.52.13.684.77	4.19.38.744.84 D	

humby

Trial Balance: 1-Apr-22 to 31-Mar-23 Particulars	Opening	Transac	ctions	Page 3 Closing
Particulars	Balance	Debit	Credit	Balance
Brought Forward	3,37,66,527.52 Dr	22,33,85,902.09	21,52,13,684.77	4,19,38,744.84 Dr
Bank Accounts	7,99,791.12 Dr	13,61,04,245.16	13,67,38,370.35	1,65,665.93 Dr
Axis SB A/c No.31194	6,36,699.74 Dr	11,29,54,861.56	11,35,11,286.50	80,274.80 Dr
UCO SB A/c No.10846	6,309.34 Dr	2,31,21,438.60	2,31,14,370.85	- The state of the
Union Bank A/c No.33743	66,514.00 Dr	15,608.00	62,000.00	
Union Bank of India A/c No.32629	22,354.00 Dr	11,048.00	10,713.00	
Union Bank of India A/c No.34710- PM YUVA	42,755.00 Dr	574.00	40,000.00	
Union Bank of India - SB A/c No 36756 - IEEE	25,159.04 Dr	715.00	,	25,874.04 Dr
Fees Receivable	3,47,88,732.75 Dr	3,46,78,132.05	2,90,87,562.65	4,03,79,302.15 Dr
Fees Receivable From Samaj Kalyan	2,27,34,797.00 Dr	3,07,13,623.75	1,73,60,403.10	3,60,88,017.65 Dr
FY Fees Receivable From Samaj Kalyan	82,97,450.00 Dr	99,75,150.25	62,57,848.50	
LY Fees Receivable From Samaj Kalyan	23,57,663.00 Dr	40,50,800.75	18,89,109.50	45,19,354.25 Dr
SY Fees Receivable From Samaj Kalyan	79,91,212.00 Dr	87,66,040.25	58,04,019.25	
TY Fees Receivable From Samaj Kalyan	40,88,472.00 Dr	79,21,632.50	34,09,425.85	
Fees Receivable From Students	1,20,53,935.75 Dr	39,64,508.30	1,17,27,159.55	
FY Fees Receivable From Students	41,43,638.25 Dr	7,53,276.00	40,86,988.00	
LY Fees Receivable From Students	18,73,776.50 Dr	8,55,324.30	18,78,490.80	
SY Fees Receivable From Students	40,03,612.00 Dr	9,39,267.00	38,98,449.50	
TY Fees Receivable From Students	20,32,909.00 Dr	14,16,641.00	18,63,231.25	
Other Current Assets	4,62,941.12 Dr	4,20,809.72	4,10,704.50	
Amounts Receivable	45,237.12 Dr	16,473.34	10,056.12	
Prepaid Expenses	4,17,704.00 Dr	4,01,204.00	3,97,516.00	
TCS Receivable A/C	1,17,701.00 D1	3,132.38	3,132.38	
TDS Receivable		1,585.00	1,585.00	
TDS Receivable		1,585.00	1,585.00	
	2,22,142.00 Dr	1,27,418.00	1,51,600.00	
University/ Board Exam Exps Receivable NSS Expenses Receivable	38,092.00 Dr	26,966.00	10,500.00	
Univ. Exam Exp. Receivable: 1st Term Current Yr	30,032.00 DI	40,365.00	66,100.00	
Univ. Exam Exp. Receivable: 2nd Term Current Yr	81,338.00 Dr	60,087.00	75,000.00	
Univ. Exam Exp. Receivable: Last Yr.	1,02,712.00 Dr	00,007.00	70,000.00	1,02,712.00 Dr
Branch / Divisions	53,32,34,049.20 Cr	3,89,40,263.26	6 99 46 765 76	56,42,40,551.70 Cr
ITC Claim	33,32,34,043.20 01	2,30,765.00	2,30,765.00	the second section of the second section is a second section of the second section in the section is a second
ITC Claim (CGST)		1,03,376.00	1,03,376.00	
ITC Claim (IGST)		24,013.00	24,013.00	
ITC Claim (SGST)		1,03,376.00	1,03,376.00	
Diploma in Fashion & Garmenting, Nagpur No. 145	4,669.00 Dr	1,00,00	4,669.00	
M.K.S.S.S.	52,43,37,364.44 Cr	2,87,10,982.50		56,42,40,551.70 Cr
MKSSS Girls Hostel, Nagpur No.90	15,573.00 Cr	3,86,642.00	3,71,069.00	
Nagpur Project, Nagpur No.83	88,88,183.76 Cr	95,81,873.76	6,93,690.00	
Sitabai Nargundkar Nursing College BSC, Nagpur No.86	2,403.00 Dr	20,000.00	22,403.00	
Sitabai Nargundkar Nursing College PBBSC, Nagpur No.87	2,700.00 27	10,000.00	10,000.00	
		255-5517		6,99,15,246.00 Cr
Direct Incomes		<i>5,15,121.00</i> 5,15,121.00		6,99,15,246.00 Cr
Fees		96,926.00		2,30,79,486.00 Cr
FY Fees		76,426.00	26,01,059.00	
F.Y. Development Fund		20,500.00	The second secon	2,05,54,853.00 Cr
F.Y.Tuition Fees				
LY Fees		<i>3,872.00</i> 15.00	1,05,54,812.00 10,31,566.00	
L.Y.Development Fund		3,857.00	95,23,246.00	
L.Y. Tuition Fees		(*)		
SY Fees		3,72,018.00	2,00,07,504.00	
S.Y.Development Fund		1,21,415.00	22,79,780.00	
S.Y. Luition Fees		2,50,603.00	1,77,27,724.00	
TY Fees		42,305.00	1,66,91,639.00	
I.Y.Development Fundous Programment		20,352.00	18,70,842.00	
1.Y. Tuition Fees	\	21,953.00	1,48,20,797.00	1,47,98,844.00 Cr
S.Y.Development Fund S.Y.Tuition Fees TY Fees T.Y.Development Fund College of Engine T.Y.Tuition Fees Carried Over	49.94.67.521.68 Cr	26.28.41.286.35	35.55.90.817.53	59.22.17.052.86 Cr
His I I Manager Addition I was	The second secon	The state of the s	The second secon	

Trial Balance: 1-Apr-22 to 31-Mar-23 Particulars	Opening	Transac		Closing	
	Balance	Debit	Credit	Balance	
Brought Forward	49,94,67,521.68 Cr	26,28,41,286.35	35,55,90,817.53	59,22,17,052.86 Cr	
B: F		5,20,32,252.80	48 42 295 80	4,71,89,957.00 Dr	
Direct Expenses		90,19,512.80	47,31,446.80	42,88,066.00 Dr	
Educational Expenses		1,48,075.00	1,734.00	1,46,341.00 Dr	
Departmental Expenses		The second secon	1,754.00	5,640.00 Dr	
Allied Science Expenses		5,640.00		4,858.00 Dr	
Chemistry Lab Expenses		4,858.00			
Laboratory Expenses		34,358.00		34,358.00 Dr	
Mechanical Lab Expenses		3,000.00		3,000.00 Dr	
Training & Placement Expenses		9,916.00	10 1000011 10101	9,916.00 Dr	
Workshop Expenses		90,303.00	1,734.00	88,569.00 Dr	
Direct Expenses For Students		82,90,449.80	45,48,812.80	37,41,637.00 Dr	
Admission Processing Fee Expenses		1,11,898.00		1,11,898.00 Dr	
Educational Tours Expenses		16,800.00		16,800.00 Dr	
Education Fair Expenses		10,51,200.00		10,51,200.00 Dr	
		7,02,780.00	25,046.00	6,77,734.00 Dr	
Gathering Expenses		7,07,943.00	5,11,290.00	1,96,653.00 Dr	
Placement Expenses		14,145.00	0,11,200.00	14,145.00 Dr	
Project Expenses		40,11,864.80	40,11,864.80	14,140.00 51	
Scholarship to Students			518.00	3,36,822.00 Dr	
Sports Expenses		3,37,340.00		4,12,816.00 Dr	
Student Activity Expenses		4,12,910.00	94.00		
Student Facility Expenses		9,23,569.00		9,23,569.00 Dr	
Professional Charges		5,05,988.00	1,80,900.00		
Honorarium Paid		5,05,988.00	1,80,900.00	3,25,088.00 Dr	
University / Board Related		75,000.00		75,000.00 Dr	
Affiliation Fee Paid		50,000.00		50,000.00 Dr	
Registration Fee		25,000.00		25,000.00 Dr	
		53,64,600.00	87,238.00	52,77,362,00 Dr	
Other Direct Expenses		53,00,491.00	86,864.00		
Admission Campaign			374.00		
Advertiesment Expenses		64,109.00			
Salaries & Wages		3,76,48,140.00	23,611.00	3,76,24,529.00 Dr	
Non Teaching Admin Salary		65,34,019.00		65,34,019.00 Di	
Non Teaching Admin Salary	9	65,34,019.00		65,34,019.00 Di	
Non Teaching Technical Salary		49,83,349.00	1,275.00	49,82,074.00 Di	
Non Teaching Technical Salary		49,83,349.00	1,275.00	49,82,074.00 Di	
		2,46,13,251.00		2,45,90,915.00 Di	
Teaching Salary		2,46,13,251.00		2,45,90,915.00 Di	
Teaching Salary			22,000.00	57,248.00 Dr	
Encashment of Leave Paid		57,248.00		3,45,900.00 Di	
Gratuity Contribution Paid		3,45,900.00			
Mediclaim Policy		4,70,873.00		4,70,873.00 Di	
P.F.Administration Charges		24,750.00		24,750.00 Di	
P.F.EDLI Contribution		24,750.00		24,750.00 D	
Provident Fund - Employer's Contribution		5,94,000.00		5,94,000.00 D	
		1,577.20	2,10,277.78	2,08,700.58 Ci	
Indirect Incomes		1,577.20	1,49,377.78	the state of the s	
Other Income		1,577.20	6,000.00		
Admission Cancellation Charged Received			48,906.00		
Bank Interest Received					
Exam Form Processing Fees Received		1,575.00	1,575.00		
Interest Accrued on MSEB Deposit			15,848.00	And the second of the second o	
Library Book Fine			34,078.00		
			42,938.00		
Rounding Off A/c		2.20	32.78	30.58 C	
Sale of Admission Form			60,900.00	60,900.00 C	
Sale of Admission Form			60,900.00		
Misc. Receipts Rounding Off A/c Sale of Admission Form Sale of Admission Form Nagper-441110					
Carried Over	49.94.67.521.68 Cr	31.48.75.116.35	36.06.43.391.1	54.52.35.796.44 C	
The state of the s			Erlings		

Trial Balance: 1-Apr-22 to 31-Mar-23 Particulars	Opening	Transa	ctions	Page 5 Closing
÷	Balance	Debit	Credit	Balance
Brought Forward	49,94,67,521.68 Cr	31,48,75,116.35	36,06,43,391.11	54,52,35,796.44 Cr
Indirect Expenses		4,69,56,838.76	11.88.564.00	4,57,68,274.76 Dr
Establishment Expenses		4,44,28,358.76		4,32,39,794.76 Dr
Office Expenses		3,28,09,972.76		3,16,92,388.76 Dr
Audit Fee		1,71,136.00	790.00	1,70,346.00 Dr
Bank Charges		11,422.45	1.5 5.5 5.5	11,422.45 Dr
Courier Expenses		1,030.00		1,030.00 Dr
Electricity Expenses		45,75,782.81		45,75,782.81 Dr
Entertainment Expenses		95,381.00		95,381.00 Dr
Function Expenses		4,35,827.00	672.00	
Ground Maintenance Expenses		8,76,000.00		8,76,000.00 Dr
Houses Keeping Expenses		18,36,502.00	134.00	
Infrastructure Facility Expenses		1,31,13,500.00		1,31,13,500.00 Dr
Insurance Expenses		1,09,489.00		1,09,489.00 Dr
Internet Expenses		3,82,346.00	5,476.00	
Management Expenses		49,64,380.00		49,64,380.00 Dr
Microsoft License Fee - Expenses		2,69,883.00		2,69,883.00 Dr
News Papers & Periodicals Expenses		10,676.00		10,676.00 Dr
Office Expenses		25,194.00	334.00	24,860.00 Dr
Postage Expenses		3,395.00		3,395.00 Dr
Professional Charges Paid		70,800.00	708.00	70,092.00 Dr
Professional Membership Expenses		18,880.00	10,000.00	8,880.00 Dr
Sanitation Expenses		6,92,000.00		6,92,000.00 Dr
Security Expenses		29,95,434.00	53,050.00	29,42,384.00 Dr
Seminar Expenses		3,58,605.00		3,58,605.00 Dr
Software Expenses		11,55,673.50	10,46,420.00	1,09,253.50 Dr
Subscription for Journal		1,81,373.00		1,81,373.00 Dr
Telephone Expenses		1,679.00		1,679.00 Dr
Wastage Management Expenses		4,38,000.00		4,38,000.00 Dr
Website Development Expenses		15,584.00		15,584.00 Dr
Printing & Stationery		10,67,473.00	10,112.00	10,57,361.00 Dr
Printing Expenses		7,45,013.00	6,358.00	7,38,655.00 Dr
Stationary Expenses		2,82,828.00	3,754.00	2,79,074.00 Dr
Xeroxing Expenses		39,632.00	* T. * D. T. H. T. S.	39,632.00 Dr
Repairs & Maintenance		63,91,535.00	42,848.00	
Equipment AMC Expenses		31,858.00	214.00	31,644.00 Dr
R & M - Building		30,27,557.00	29,642.00	
R & M - Computer		2,63,070.00	8,676.00	
R & M - Electrical		7,24,459.00	114.00	
R & M - Equipment		2,29,477.00	606.00	
R & M - Equipment R & M - Furniture & Fixture		7,14,720.00	174.00	
R & M - Others		8,54,099.00	496.00	
R & M - Vehicle		5,31,295.00	2,926.00	
Software AMC Expenses		15,000.00	2,020.00	15,000.00 Dr
		41,59,378.00	18,020.00	
Travelling & Conveyance		36,58,139.00	16,174.00	
Bus Transport Charges Paid		1,24,838.00	10,174.00	1,24,838.00 Dr
Conveyance Expenses		20,194.00	104.00	
Transport & Octroi Expenses		3,56,207.00	1,742.00	
Travelling Expneses			1,742.00	25,25,480.00 Di
Depreciation Account		25,25,480.00		3,000.00 Di
Prior Period Adjustments A/c		3,000.00		
Profit & Loss A/c	49,94,67,521.68 Dr			49,94,67,521.68 Dr

Grand Total

36,18,31,955.11 36,18,31,955.11

Dr. Milind Khanapurkar Principal

Maharshi Karve Stree Shikshan Sanstha's Cummins College of Engineering for Women Hingna, Nagpur-441110.



Income and Expenditure Statement

1-Apr-22 to 31-Mar-23

Particulars	1-Apr-22 to	31-Mar-23	Particulars	1-Apr-22 to	31-Mar-23
Direct Expenses		4,71,89,957.00	Direct Incomes		6,99,15,246.00
Educational Expenses	42,88,066.00		Fees	6,99,15,246.00	-,,,
Other Direct Expenses	52,77,362.00				
Salaries & Wages	3,76,24,529.00		Indirect Incomes		2,08,700.58
			Other Income	1,47,800.58	-,,
Indirect Expenses		4,57,68,274.76	Sale of Admission Form	60,900.00	
Establishment Expenses	4,32,39,794.76				
Depreciation Account	25,25,480.00		Excess of expenditure over income		2,28,34,285.18
Prior Period Adjustments A/c	3,000.00		,		-,,- ,
Total		9,29,58,231.76	Total		9,29,58,231.76





Dr. Milind Khanapurkar Principal

Maharshi Karve Stree Shikshan Sanstha's Cummins College of Engineering for Women Hingna, Nagpur-441110.

1 AUG 2023

For G. D. Apte & Co. Chartered Accountant

S. S. Peshwe Partner Membership No. 121546

UDIN: 2312154618GWIKDX6277

Direct Expenses Group Summary 1-Apr-22 to 31-Mar-23

Particulars	Closing Balance
	Debit Credit
Educational Expenses	42,88,066.00
Departmental Expenses	1,46,341.00
Allied Science Expenses	5,640.00
Chemistry Lab Expenses	4,858.00
Laboratory Expenses	34,358.00
Mechanical Lab Expenses	3,000.00
Training & Placement Expenses	9,916.00
Workshop Expenses	88,569.00
Direct Expenses For Students	37,41,637.00
Admission Processing Fee Expenses	1,11,898.00
Educational Tours Expenses	16,800.00
Education Fair Expenses	10,51,200.00
Gathering Expenses	6,77,734.00
Placement Expenses	1,96,653.00
Project Expenses	14,145.00
Sports Expenses	3,36,822.00
Student Activity Expenses	4,12,816.00
Student Facility Expenses	9,23,569.00
Professional Charges	3,25,088.00
Honorarium Paid	3,25,088.00
University / Board Related	75,000.00
Affiliation Fee Paid	50,000.00
Registration Fee	25,000.00
Other Direct Expenses	52,77,362.00
Admission Campaign	52,13,627.00
Advertiesment Expenses	63,735.00
Salaries & Wages	
Non Teaching Admin Salary	3,76,24,529.00
Non Teaching Admin Salary	65,34,019.00
Non Teaching Technical Salary	65,34,019.00
Non Teaching Technical Salary	49,82,074.00
March 1997 Control of the control of	49,82,074.00
Teaching Salary	2,45,90,915.00
Teaching Salary	2,45,90,915.00
Encashment of Leave Paid	57,248.00
Gratuity Contribution Paid	3,45,900.00
Mediclaim Policy	4,70,873.00
P.F.Administration Charges	24,750.00
P.F.EDLI Contribution	24,750.00
Provident Fund - Employer's Contribution	5,94,000.00
Grand Total	4,71,89,957.00





Principal
Maharshi Karvo Stree Shikshan Sanetha's
Cummins College of Engineering for Women
Hingna, Nagpur-441110.

Indirect Expenses Group Summary

1-Apr-22 to 31-Mar-23

Particulars	Closing Balance
	Debit Credit
Establishment Expenses	4,32,39,794.76
Office Expenses	3,16,92,388.76
Audit Fee	1,70,346.00
Bank Charges	11,422.45
Courier Expenses	1,030.00
Electricity Expenses	45,75,782.81
Entertainment Expenses	95,381.00
Function Expenses	4,35,155.00
Ground Maintenance Expenses	8,76,000.00
Houses Keeping Expenses	18,36,368.00
Infrastructure Facility Expenses	1,31,13,500.00
Insurance Expenses	1,09,489.00
Internet Expenses	3,76,870.00
Management Expenses	49,64,380.00
Microsoft License Fee - Expenses	
News Papers & Periodicals Expenses	2,69,883.00
Office Expenses	10,676.00
Postage Expenses	24,860.00
Professional Charges Paid	3,395.00
Professional Membership Expenses	70,092.00
Sanitation Expenses	8,880.00
Security Expenses	6,92,000.00
Seminar Expenses	29,42,384.00
Software Expenses	3,58,605.00
Subscription for Journal	1,09,253.50
Telephone Expenses	1,81,373.00
Wastage Management Expenses	1,679.00
Website Development Expenses	4,38,000.00
Website Development Expenses	15,584.00
Printing & Stationery	10,57,361.00
Printing Expenses	7,38,655.00
Stationary Expenses	2,79,074.00
Xeroxing Expenses	39,632.00
Repairs & Maintenance	63,48,687.00
Equipment AMC Expenses	31,644.00
R & M - Building	29,97,915.00
R & M - Computer	2,54,394.00
R & M - Electrical	7,24,345.00
R & M - Equipment	2,28,871.00
R & M - Furniture & Fixture	7,14,546.00
R & M - Others	8,53,603.00
R & M - Vehicle	5,28,369.00
Software AMC Expenses	15,000.00
Travelling & Conveyance	
Bus Transport Charges Paid	41,41,358.00
Conveyance Expenses	36,41,965.00
Transport & Octroi Expenses	1,24,838.00
Travelling Expneses	20,090.00
	3,54,465.00
Depreciation Account	25,25,480.00
rior Period Adjustments A/c	3,000.00
Grand Total	4,57,68,274.76







Direct Incomes Group Summary 1-Apr-22 to 31-Mar-23

Particulars	Closing Palence
	Closing Balance
	Debit Credit
Fees	6,99,15,246.00
FY Fees	2,30,79,486.00
F.Y. Development Fund	
F.Y.Tuition Fees	25,24,633.00
LY Fees	2,05,54,853.00
L.Y.Development Fund	1,05,50,940.00
L.Y. Tuition Fees	10,31,551.00
	95,19,389.00
SY Fees	1,96,35,486.00
S.Y.Development Fund	21,58,365.00
S.Y.Tuition Fees	1,74,77,121.00
TY Fees	
T.Y.Development Fund	1,66,49,334.00
T.Y.Tuition Fees	18,50,490.00
1.1.100011 665	1,47,98,844.00
Grand Total	6,99,15,246.00





Principal shi Karve Stree Shikshan Sans ins College of Engineering for We Hingna, Nagpur-441110.

Indirect Incomes

Group Summary 1-Apr-22 to 31-Mar-23

Particulars	Closing	Page 1
	Debit	Credit
Other Income Admission Cancellation Charged Received Bank Interest Received Interest Accrued on MSEB Deposit Library Book Fine Misc. Receipts Rounding Off A/c		1,47,800.58 6,000.00 48,906.00 15,848.00 34,078.00 42,938.00 30.58
Sale of Admission Form Sale of Admission Forms		60,900.00 <i>60,900.00</i>
Grand Total		2,08,700.58





Dr. Millind Khanapurkar Principal Maharshi Karve Strea Shikshan Sanetha's Cummins College of Engineering for Women Hingna, Nagpur-441110.

Balance Sheet

1-Apr-22 to 31-Mar-23

				63,64,75,269.25
56,42,40,551.70	50,42,40,051.70			
	56 42 40 551 70			
1,57,810.00		Current Period	2,28,34,285.18	
A CONTRACTOR OF THE PARTY OF TH				52,23,01,806.86
		University/ Board Exam Exps Receivable	1,97,960.00	
		Fees Receivable	4,03,79,302.15	
		Bank Accounts	1,65,665.93	
		Cash-in-hand	18,190.00	
		Loans & Advances (Asset)	10,133.00	
		Deposits (Asset)	3,90,752.00	
	1,19,53,409.55	Current Assets		4,16,35,049.42
		Work in Progress		
50,05,245.00				
E 46 72 065 00	6,02,81,308.00		07 700 00	7,25,38,412.97
as at 3	1-Wai-23	Assets	as at 3	1-Mar-23
	5,46,72,065.00 56,09,243.00 1,25,291.00 4,36,940.00 25,31,699.00 84,902.00 81,68,849.51 77,243.04 53,988.00 32,644.00 6,843.00 2,77,200.00 1,57,810.00	5,46,72,065.00 56,09,243.00 1,19,53,409.55 1,25,291.00 4,36,940.00 25,31,699.00 84,902.00 81,68,849.51 77,243.04 53,988.00 32,644.00 6,843.00 2,77,200.00 1,57,810.00 56,42,40,551.70	6,02,81,308.00 Fixed Assets Fixed Assets-DIK Fixed Assets-Own Fixed Assets-SD Work in Progress 1,25,291.00 4,36,940.00 25,31,699.00 84,902.00 81,68,849.51 77,243.04 53,988.00 32,644.00 6,843.00 2,77,200.00 1,57,810.00 Fixed Assets Fixed Assets-DIK Fixed Assets-Own Fixed Assets-Own Fixed Assets-Own Fixed Assets-Own Fixed Assets-DIK Fixed Assets-DIK Fixed Assets-DIK Fixed Assets-Own Fixed Assets-Own Fixed Assets-Own Fixed Assets-Own Fixed Assets-Own Fixed Assets-Own Fixed Assets-DIK Fixed Assets-DIK Fixed Assets-Own Fixed Assets Own Fixed Asset	6,02,81,308.00 Fixed Assets Fixed Assets-DIK 97,783.00 Fixed Assets-Own 6,00,50,381.97 Fixed Assets-SD 1,06,42,932.00 Work in Progress 17,47,316.00 1,19,53,409.55 Current Assets Deposits (Asset) 3,90,752.00 Loans & Advances (Asset) 10,133.00 Cash-in-hand 18,190.00 Bank Accounts 1,65,665.93 81,68,849.51 Fees Receivable 4,03,79,302.15 77,243.04 Other Current Assets 4,73,046.34 53,988.00 Suniversity/ Board Exam Exps Receivable 1,97,960.00 2,77,200.00 Current Period 2,28,34,285.18





Dr. Milind Khanapurkar Principal

Maharshi Karve Stree Shikshan Sanstha's Cummins College of Engineering for Women Hingna, Nagpur-441110.

1 1 AUG 2023

For G. D. Apte & Co. Chartered Accountar

s. s. Peshwe

Partner Membership No. 121546

UDIN: 23121546BGWKD×62T7

Capital Account Group Summary 1-Apr-22 to 31-Mar-23

				Page 1	
Particulars	Opening	Transac	tions	Closing	
	Balance	Debit	Credit	Balance	
Depreciation Fund	4,94,99,603.00 Cr		51,72,462.00	5,46,72,065.00 Cr	
Depreciation Fund on DIK	49,494.00 Cr		10,509.00		
Depreciation Fund on Own Asset	4,70,15,113.00 Cr		25,25,480.00	4,95,40,593.00 Cr	
Depreciation Fund Specific Donation	24,34,996.00 Cr		26,36,473.00		
Non Current Liabilities	23,51,282.00 Cr	26,46,982.00	59,04,943.00	56,09,243.00 Cr	
Non Recurring DIK Utilised	27,770.00 Cr	10,509.00	20,519.00	37,780.00 Cr	
Non Recurring Specific Donation Utilised	23,23,512.00 Cr	26,36,473.00	58,84,424.00	55,71,463.00 Cr	
Grand Total	5,18,50,885.00 Cr	26,46,982.00	1,10,77,405.00	6,02,81,308.00 Cr	





Dr. Milind Khanapurkar Principal
Maharshi Karve Stree Shikshan Sanetha's
Cummins College of Engineering for Women
Hingna, Nagpur-441110.

Current Liabilities

Group Summary 1-Apr-22 to 31-Mar-23

Duties & Taxes 83,440.00 Cr 16,91,981.00 Credit Balance Outies & Taxes 34,330.00 Cr 4,44,908.00 4,43,102.00 32,524.00 Cr CGST 34,330.00 Cr 4,24,908.00 4,43,102.00 32,524.00 Cr SGST 17,165.00 Cr 2,22,454.00 2,21,551.00 16,262.00 Cr TDS 49,110.00 Cr 12,47,073.00 12,90,730.00 92,767.00 Cr TDS on Contractor 17,111.00 Cr 1,90,973.00 1,99,477.00 25,615.00 Cr TDS on Salary 31,999.00 Cr 1,88,780.00 2,03,933.00 67,152.00 Cr Deposits From Others 1,45,147.00 Cr 2,91,793.00 4,36,940.00 Cr Secuirly Deposit From Students 20,33,699.00 Cr 67,000.00 5,05,000.00 25,31,899.00 Cr Caution Money Deposit 1,42,699.00 Cr 45,000.00 57,000.00 25,31,899.00 Cr Library Deposit 1,42,699.00 Cr 8,91,430.00 8,96,230.00 25,31,899.00 Cr College Events / Workshops 0 5,070.00 7,670.00 2,500.00 Cr National Seminar	Particulars	Opening	Transac	tions	Page 1 Closing	
GST				A SHAREST CO.	the Law You have been proportionally	
SST	Duties & Taxes	83,440.00 Cr	16.91.981.00	17.33.832.00	1.25.291.00 Cr	
CGST SGST 17,165.00 Cr 17,165.00 Cr 49,110.00 Cr TDS on Contractor 2,22,454.00 49,110.00 Cr 12,47,073.00 2,21,551.00 12,90,730.00 16,262.00 Cr 16,262.00 Cr 22,91,793.00 12,90,730.00 25,615.00 Cr 25,150.00 Cr 7DS on Salary 2,21,551.00 1,80,730.00 2,21,551.00 1,99,477.00 22,767.00 Cr 25,150.00 Cr 67,152.00 Cr 2,91,793.00 25,615.00 Cr 67,152.00 Cr 2,91,793.00 2,91,793.00 4,36,940.00 Cr 2,91,793.00 4,36,940.00 Cr 2,91,793.00 4,36,940.00 Cr 2,91,793.00 4,36,940.00 Cr 2,91,793.00 4,36,940.00 Cr 2,91,793.00 4,36,940.00 Cr 2,91,793.00 4,36,940.00 Cr 2,91,793.00 2,31,899.00 Cr 4,800.00 6,700.00 5,05,000.00 25,31,899.00 Cr 2,91,793.00 4,36,940.00 Cr 2,91,700.00 2,91,793.00 4,36,940.00 Cr 2,91,793.00 4,36,940.00 Cr 2,91,793.00 4,36,940.00 Cr 2,91,793.00 2,91,793.00 4,36,940.00 Cr 2,91,793.00 2,91,793.00 4,36,940.00 Cr 2,91,793.00 3,92,200.00 3,92,200.00 3,92,200.00 3,92,200.00 3,92,200.00 3,92,200.00 3,92,200.00	GST	The second secon				
SGST		17,165.00 Cr			16,262.00 Cr	
TDS	SGST	17,165.00 Cr	2,22,454.00			
TDS on Contractor 17,111.00 Cr 1,90,973.00 1,99,477.00 25,615.00 Cr TDS on Professional Fees 31,999.00 Cr 1,68,780.00 2,03,933.00 67,152.00 Cr 1,68,7820.00 8,87,320.00 8,87,320.00 8,87,320.00 8,87,320.00 8,87,320.00 8,87,320.00 4,36,940.00 Cr 2,91,793.00 2,51,699.00 Cr 2,91,793.00 2,51,699.00 Cr 2,91,793.00 2,51,699.00 Cr 2,91,793.00 3,91,790.00 Cr 2,91,793.00 3,91,790.00 Cr 2,91,793.00 3,91,790.00 Cr 3,91,430.00 3,96,230.00 3,94,090.00 Cr 3,91,430.00 3,96,230.00 3,94,090.00 Cr 3,91,430.00 3,96,230.00 3,90,000 Cr 3,91,430.00 3,96,230.00 3,90,000 Cr 3,90,000	TDS	49,110.00 Cr	12,47,073.00	12,90,730.00		
Deposits From Others 1,45,147.00 Cr 2,91,793.00 4,36,940.00 Cr 2,91,793.00 4,48,000.00 2,51,699.00 Cr 4,600.00 4,48,000.00 2,51,699.00 Cr 4,600.00 6,51,000.00 6,51,	TDS on Contractor	17,111.00 Cr	1,90,973.00		25,615.00 Cr	
Deposits From Others 1,45,147.00 Cr 2,91,793.00 4,36,940.00 Cr Security Deposit From Students 20,93,699.00 Cr 67,000.00 5,05,000.00 25,31,699.00 Cr 67,000.00 5,05,000.00 23,77,000.00 Cr 22,000.00 4,48,000.00 23,77,000.00 Cr 24,000.00 57,000.00 2,600.00 Cr 26,000.00 7,670.00 2,600.00 Cr 26,000.00		31,999.00 Cr	1,68,780.00	2,03,933.00	67,152.00 Cr	
Security Deposits From Students 20,93,699.00 Cr 67,000.00 5,05,000.00 25,31,699.00 Cr 22,000.00 4,48,000.00 25,37,000.00 1,42,699.00 Cr 45,000.00 5,05,000.00 23,77,000.00 1,42,699.00 Cr 45,000.00 57,000.00 1,54,699.00 Cr 45,000.00 57,000.00 1,54,699.00 Cr 45,000.00 57,000.00 1,54,699.00 Cr 67,000.00 7,670.00 2,600.00 Cr 6,000.00 Cr 6,000.00 Cr 7,670.00 2,600.00 Cr 7,670.00 7,670.00 2,600.00 Cr 7,670.00 7,670.00 2,600.00 Cr 7,670.00 7,670.00 2,600.00 Cr 7,000.00 Cr 7,000.00 7,670.00 2,600.00 Cr 7,000.00 Cr 7,000.00 7,670.00 2,600.00 Cr 7,000.00 Cr 7,000.00	TDS on Salary		8,87,320.00	8,87,320.00		
Deposits From Students	Deposits From Others	1,45,147.00 Cr		2,91,793.00	4,36,940.00 Cr	
Caution Money Deposit 19,51,000.00 Cr 22,000.00 4,48,000.00 23,77,000.00 Cr 1,54,699.00 Cr 45,000.00 57,000.00 1,54,699.00 Cr 1,54,699.00 Cr 45,000.00 57,000.00 1,54,699.00 Cr 6,91,430.00 8,96,230.00 8,96,230.00 8,96,230.00 8,96,230.00 8,96,230.00 8,96,230.00 8,96,230.00 8,96,230.00 2,600.00 Cr 2,600.00 Cr 5,070.00 7,670.00 2,600.00 Cr 2,600.00 Cr 5,070.00 7,670.00 2,600.00 Cr 2,600.00 Cr 8,86,360.00 8,86,560.00 8,86,560.00 8,300.00 22,000.00 Cr 1,03,160.00 1,03,160.00 1,03,160.00 1,03,160.00 1,03,160.00 1,03,160.00 1,03,160.00 1,03,160.00 1,03,160.00 2,000.0	Secuirty Deposit From Suppliers	1,45,147.00 Cr		2,91,793.00	4,36,940.00 Cr	
Library Deposit	Deposits From Students	20,93,699.00 Cr	67,000.00	5,05,000.00	25,31,699.00 Cr	
Indirect Receipts & Payments So,102.00 Cr S,91,430.00 S,96,230.00 S4,902.00 Cr College Events / Workshops 5,070.00 7,670.00 2,600.00 Cr S,000.00 S,000	Caution Money Deposit	19,51,000.00 Cr	22,000.00	4,48,000.00	23,77,000.00 Cr	
College Events / Workshops S,070.00 7,670.00 2,600.00 Cr National Seminar S,070.00 7,670.00 2,600.00 Cr Salary Deductions 80,102.00 Cr 8,86,360.00 8,88,560.00 82,302.00 Cr Medicialim 1,03,160.00 1,03,160.00 1,03,160.00 Other Deduction 20,702.00 Cr 28,300.00 28,300.00 20,702.00 Cr Profession Tax 12,600.00 Cr 1,62,700.00 5,94,000.00 48,600.00 Cr Profession Tax 1,04,25,048.40 Cr 1,26,44,391.16 1,03,88,192.27 Alumnae Association 1,000.00 Cr 1,600.00 600.00 Amounts Payable 5,04,584.00 Cr 42,87,608.16 50,11,851.16 12,28,827.00 Cr Prepaid Fees 1,49,562.50 Cr 1,45,864.00 1,82,161.00 1,85,859.50 Cr Prepaid Fees 1,49,562.50 Cr 1,45,864.00 1,82,161.00 1,85,859.50 Cr Provision For Expenses 80,20,624.00 Cr 78,14,463.00 45,96,595.51 48,02,756.51 Cr Staff Contingency Fund 2,77,576.00 Cr 16,300.00 1,765.00 2,63,011.00 Cr Recurring Grants Unutilised 1,03,865.04 Cr 26,622.00 77,243.04 Cr Other Grants-Recurring Unutilised 1,03,865.04 Cr 26,622.00 77,243.04 Cr Other Grants-Recurring Unutilised 1,03,865.04 Cr 26,622.00 77,243.04 Cr Schoarships & Freeships 53,988.00 Cr 93,021.00 93,021.00 53,988.00 Cr Payable F.Y.Exam Fees 5,386.00 Cr 93,021.00 93,021.00 53,988.00 Cr Payable F.Y.Exam Fees 5,386.00 Cr 1,946.038.00 16,50,883.00 32,644.00 Cr Payable E.Y.Exam Fees 5,386.00 Cr 2,15,544.00 2,36,356.00 26,198.00 Cr Payable T.Y. Exam Fees 4,285.00 Cr 3,08,232.00 3,03,947.00 Other Fees Payable to University 5,440.00 Cr 58,84,424.00 52,66,080.00 2,77,200.00 Cr Specific Donation Unutilised-Recurring 5,78,810.00 Cr 58,84,424.00 52,66,080.00 2,77,200.00 Cr Specific Donation Unutilised-Recurring 5,78,810.00 Cr 52,17,531.00 20,96,531.00 1,57,810.00 Cr	Library Deposit	1,42,699.00 Cr	45,000.00	57,000.00	1,54,699.00 Cr	
National Seminar 5,070.00 7,670.00 2,600.00 Cr Salary Deductions 80,102.00 Cr 8,86,360.00 8,85,60.00 82,302.00 Cr Mediclaim 1,03,160.00 1,03,160.00 20,702.00 Cr 28,300.00 28,300.00 20,702.00 Cr Provident Fund - Employee's Contri 46,800.00 Cr 1,62,700.00 1,63,100.00 13,000.00 Cr Other Current Liabilities 1,04,25,048.40 Cr 1,26,44,391.16 1,03,88,192.27 81,68,849.51 Cr Alumnae Association 1,000.00 Cr 1,600.00 600.00 600.00 Amounts Payable 5,04,584.00 Cr 42,87,608.16 50,11,851.16 12,28,827.00 Cr Fee Refundable 14,71,701.90 Cr 3,78,526.00 5,95,219.60 1,688,395.50 Cr Provision For Expenses 80,20,624.00 Cr 78,14,463.00 45,96,595.51 48,02,766.51 Cr Stalf Contingency Fund 2,77,576.00 Cr 16,330.00 1,765.00 2,63,011.00 Cr Recurring Grants Unutilised 1,03,865.04 Cr 26,622.00 77,243.04 Cr Schoarships & Freeships 53,988.00 Cr 93,021.00	Indirect Receipts & Payments	80,102.00 Cr	8,91,430.00	8,96,230.00	84,902.00 Cr	
Salary Deductions 80,102.00 Cr 8,86,360.00 8,88,560.00 82,302.00 Cr Mediclalim	College Events / Workshops		5,070.00	7,670.00	2,600.00 Cr	
Mediclaim 1,03,160.00 1,03,160.00 20,702.00 Cr 28,300.00 28,300.00 20,702.00 Cr 28,300.00 28,300.00 20,702.00 Cr 28,300.00 28,300.00 20,702.00 Cr 20,702.00 Cr 28,300.00 28,300.00 28,300.00 20,702.00 Cr Cr 28,300.00 28,300.00 28,300.00 28,300.00 28,300.00 28,300.00 20,702.00 Cr Cr 1,62,700.00 1,63,100.00 13,000.00 Cr 1,600.00 5,94,000.00 48,600.00 Cr 5,94,000.00 48,600.00 Cr 600.00	National Seminar		5,070.00	7,670.00	2,600.00 Cr	
Mediclaim Other Deduction Profession Tax Provident Fund - Employee's Contri 20,702.00 Cr 46,800.00 Cr 46,800.00 Cr 1,62,700.00 1,63,100.00 1,63,100.00 1,63,100.00 1,63,100.00 1,63,000.00 1,600.00 1,600.00 1,000.00 Cr 1,600.00 1,000.00 Cr 1,600.00 1,000.00 Cr 1,600.00 1,000.00 Cr 1,600.00 1,000.00 Cr 1,600.00 1,000.00 Cr 1,600.00 1,000.00 1,000.00 Cr 1,600.00 1,000.00 1,000.00 Cr 1,600.00 1,000.00 1,000.00 Cr 1,600.00 1,000.00 1,000.00 1,000.00 1,000.00 1,000.00 Cr 1,600.00 1,000.0	Salary Deductions	80,102.00 Cr	8,86,360.00	8,88,560.00	82,302.00 Cr	
Profession Tax	Mediclaim		1,03,160.00	1,03,160.00		
Provident Fund - Employee's Contri 46,800.00 Cr 5,92,200.00 5,94,000.00 48,600.00 Cr Other Current Liabilities 1,04,25,048.40 Cr 1,26,44,391.16 1,03,88,192.27 81,68,849.51 Cr Alumnae Association 1,000.00 Cr 1,600.00 600.00 Amounts Payable 5,04,584.00 Cr 1,600.00 Cr 50,11,851.16 12,28,827.00 Cr Fee Refundable 14,71,701.90 Cr 3,78,526.00 5,95,219.60 16,88,395.50 Cr Prepaid Fees 1,49,562.50 Cr 1,45,864.00 1,82,161.00 1,85,859.50 Cr Provision For Expenses 80,20,624.00 Cr 78,14,463.00 45,96,595.51 48,02,756.51 Cr Staff Contingency Fund 2,77,576.00 Cr 16,330.00 1,765.00 2,63,011.00 Cr Recurring Grants Unutilised 1,03,865.04 Cr 26,622.00 77,243.04 Cr Other Grants-Recurring Unutilised 1,03,865.04 Cr 26,622.00 77,243.04 Cr Schoarships & Freeships 53,988.00 Cr 93,021.00 93,021.00 53,988.00 Cr University / Board Payments 3,27,799.00 Cr 19,51,478.00 16,56,323.00 <th< td=""><td>Other Deduction</td><td>20,702.00 Cr</td><td>28,300.00</td><td>28,300.00</td><td>20,702.00 Cr</td></th<>	Other Deduction	20,702.00 Cr	28,300.00	28,300.00	20,702.00 Cr	
Other Current Liabilities 1,04,25,048.40 Cr 1,26,44,391.16 1,03,88,192.27 81,68,849.51 Cr Alumnae Association 1,000.00 Cr 1,600.00 600.00 Amounts Payable 5,04,584.00 Cr 42,87,608.16 50,11,851.16 12,28,827.00 Cr Fee Refundable 14,71,701.90 Cr 3,78,526.00 5,95,219.60 16,88,395.50 Cr Prepaid Fees 1,49,562.50 Cr 1,45,864.00 1,82,161.00 1,85,859.50 Cr Provision For Expenses 80,20,624.00 Cr 78,14,463.00 45,96,595.51 48,02,756.51 Cr Staff Contingency Fund 2,77,576.00 Cr 16,330.00 1,765.00 2,63,011.00 Cr Recurring Grants Unutilised 1,03,865.04 Cr 26,622.00 77,243.04 Cr Other Grants-Recurring Unutilised 1,03,865.04 Cr 26,622.00 77,243.04 Cr Schoarships & Freeships 53,988.00 Cr 93,021.00 93,021.00 53,988.00 Cr Interest on Endownment Scholarship 53,988.00 Cr 93,021.00 93,021.00 53,988.00 Cr University / Board Payments 3,27,799.00 Cr 19,51,478.00 16,56,323.00 32					13,000.00 Cr	
Alumnae Association 1,000.00 Cr 1,600.00 600.00 Amounts Payable 5,04,584.00 Cr 42,87,608.16 50,11,851.16 12,28,827.00 Cr Fee Refundable 14,71,701.90 Cr 3,78,526.00 5,95,219.60 16,88,395.50 Cr Prepaid Fees 1,49,562.50 Cr 1,45,864.00 1,82,161.00 1,85,859.50 Cr Provision For Expenses 80,20,624.00 Cr 78,14,463.00 45,96,595.51 48,02,756.51 Cr Staff Contingency Fund 2,77,576.00 Cr 16,330.00 1,765.00 2,63,011.00 Cr Recurring Grants Unutilised 1,03,865.04 Cr 26,622.00 77,243.04 Cr Other Grants-Recurring Unutilised 1,03,865.04 Cr 26,622.00 77,243.04 Cr Schoarships & Freeships 53,988.00 Cr 93,021.00 93,021.00 53,988.00 Cr Interest on Endownment Scholarship 53,988.00 Cr 93,021.00 93,021.00 53,988.00 Cr Exam Fees Payable 3,27,799.00 Cr 19,51,478.00 16,56,323.00 32,644.00 Cr Exam Fees Payable F.Y.Exam Fees 5,386.00 Cr 2,15,544.00 7,39,164.00 25.00 Cr <td>Provident Fund - Employee's Contri</td> <td>46,800.00 Cr</td> <td>5,92,200.00</td> <td>5,94,000.00</td> <td>48,600.00 Cr</td>	Provident Fund - Employee's Contri	46,800.00 Cr	5,92,200.00	5,94,000.00	48,600.00 Cr	
Amounts Payable 5,04,584.00 Cr 42,87,608.16 50,11,851.16 12,28,827.00 Cr Fee Refundable 14,71,701.90 Cr 3,78,526.00 5,95,219.60 16,88,395.50 Cr Prepaid Fees 1,49,562.50 Cr 1,45,864.00 1,82,161.00 1,85,899.50 Cr Provision For Expenses 80,20,624.00 Cr 78,14,463.00 45,96,595.51 48,02,756.51 Cr Staff Contingency Fund 2,77,576.00 Cr 16,330.00 1,765.00 2,63,011.00 Cr Recurring Grants Unutilised 1,03,865.04 Cr 26,622.00 77,243.04 Cr Other Grants-Recurring Unutilised 1,03,865.04 Cr 26,622.00 93,021.00 53,988.00 Cr Schoarships & Freeships 53,988.00 Cr 93,021.00 93,021.00 53,988.00 Cr Interest on Endownment Scholarship 53,988.00 Cr 93,021.00 93,021.00 53,988.00 Cr Exam Fees Payable 3,27,799.00 Cr 19,51,478.00 16,56,323.00 32,644.00 Cr Exam Fees Payable E.Y.Exam Fees 5,386.00 Cr 2,15,544.00 2,36,356.00 25.00 Cr Payable S.Y.Exam Fees 3,18,128.00 Cr 6,83,123.00 </td <td>Other Current Liabilities</td> <td>1,04,25,048.40 Cr</td> <td>1,26,44,391.16</td> <td>1,03,88,192.27</td> <td>81,68,849.51 Cr</td>	Other Current Liabilities	1,04,25,048.40 Cr	1,26,44,391.16	1,03,88,192.27	81,68,849.51 Cr	
Fee Refundable 14,71,701.90 Cr 3,78,526.00 5,95,219.60 16,88,395.50 Cr Prepaid Fees 1,49,562.50 Cr 1,45,864.00 1,82,161.00 1,85,859.50 Cr Provision For Expenses 80,20,624.00 Cr 78,14,463.00 45,96,595.51 48,02,756.51 Cr Staff Contingency Fund 2,77,576.00 Cr 16,330.00 1,765.00 2,63,011.00 Cr Recurring Grants Unutilised 1,03,865.04 Cr 26,622.00 77,243.04 Cr Other Grants-Recurring Unutilised 1,03,865.04 Cr 26,622.00 77,243.04 Cr Schoarships & Freeships 53,988.00 Cr 93,021.00 93,021.00 53,988.00 Cr Interest on Endownment Scholarship 53,988.00 Cr 93,021.00 93,021.00 53,988.00 Cr University / Board Payments 3,27,799.00 Cr 19,51,478.00 16,56,323.00 32,644.00 Cr Exam Fees Payable F.Y.Exam Fees 5,386.00 Cr 2,15,544.00 2,36,356.00 26,198.00 Cr Payable S.Y.Exam Fees 5,386.00 Cr 2,15,544.00 3,03,947.00 25,00 Cr Payable T.Y. Exam Fees 4,285.00 Cr 3,08,232.00 3,03,	Alumnae Association					
Prepaid Fees 1,49,562.50 Cr 1,45,864.00 1,82,161.00 1,85,859.50 Cr Provision For Expenses 80,20,624.00 Cr 78,14,463.00 45,96,595.51 48,02,756.51 Cr Staff Contingency Fund 2,77,576.00 Cr 16,330.00 1,765.00 2,63,011.00 Cr Recurring Grants Unutilised 1,03,865.04 Cr 26,622.00 77,243.04 Cr Other Grants-Recurring Unutilised 1,03,865.04 Cr 26,622.00 77,243.04 Cr Schoarships & Freeships 53,988.00 Cr 93,021.00 93,021.00 53,988.00 Cr Interest on Endownment Scholarship 53,988.00 Cr 93,021.00 93,021.00 53,988.00 Cr University / Board Payments 3,27,799.00 Cr 19,51,478.00 16,56,323.00 32,644.00 Cr Exam Fees Payable 3,27,799.00 Cr 19,46,038.00 16,50,883.00 32,644.00 Cr Payable F.Y.Exam Fees 5,386.00 Cr 2,15,544.00 2,36,356.00 26,198.00 Cr Payable S.Y.Exam Fees 3,18,128.00 Cr 6,83,123.00 3,71,416.00 6,421.00 Cr Payable T.Y. Exam Fees 4,285.00 Cr 51,499.00 5,440.00 </td <td></td> <td></td> <td></td> <td></td> <td></td>						
Provision For Expenses Staff Contingency Fund 80,20,624.00 Cr 2,77,576.00 Cr 78,14,463.00 16,330.00 45,96,595.51 1,765.00 48,02,756.51 Cr 2,63,011.00 Cr 48,02,756.51 Cr 48,02,756.51 Cr 48,02,756.51 Cr 26,622.00 Cr 77,243.04 Cr 77,243.04 Cr 26,622.00 Cr 77,243.04 Cr 77,243.04 Cr 26,622.00 Cr 93,021.00 Sq,021.00						
Staff Contingency Fund 2,77,576.00 Cr 16,330.00 1,765.00 2,63,011.00 Cr Recurring Grants Unutilised 1,03,865.04 Cr 26,622.00 77,243.04 Cr Other Grants-Recurring Unutilised 1,03,865.04 Cr 26,622.00 77,243.04 Cr Schoarships & Freeships 53,988.00 Cr 93,021.00 93,021.00 53,988.00 Cr Interest on Endownment Scholarship 53,988.00 Cr 93,021.00 93,021.00 53,988.00 Cr University / Board Payments 3,27,799.00 Cr 19,51,478.00 16,56,323.00 32,644.00 Cr Exam Fees Payable 3,27,799.00 Cr 19,46,038.00 16,50,883.00 32,644.00 Cr Payable F.Y.Exam Fees 5,386.00 Cr 2,15,544.00 2,36,356.00 26,198.00 Cr Payable T.Y. Exam Fees 3,18,128.00 Cr 6,83,123.00 3,71,416.00 6,421.00 Cr Payable T.Y. Exam Fees 4,285.00 Cr 3,08,232.00 3,03,947.00 5,440.00 Other Fees Payable to University 5,440.00 5,440.00 5,440.00 5,440.00 Salary Payable 58,95,544.00 Cr 58,84,424.00 52,66,080.00						
Recurring Grants Unutilised 1,03,865.04 Cr 26,622.00 77,243.04 Cr Other Grants-Recurring Unutilised 1,03,865.04 Cr 26,622.00 77,243.04 Cr Schoarships & Freeships 53,988.00 Cr 93,021.00 93,021.00 53,988.00 Cr Interest on Endownment Scholarship 53,988.00 Cr 93,021.00 93,021.00 53,988.00 Cr University / Board Payments 3,27,799.00 Cr 19,51,478.00 16,56,323.00 32,644.00 Cr Exam Fees Payable 3,27,799.00 Cr 19,46,038.00 16,50,883.00 32,644.00 Cr Payable F.Y.Exam Fees 7,39,139.00 7,39,164.00 25.00 Cr Payable L.Y.Exam Fees 5,386.00 Cr 2,15,544.00 2,36,356.00 26,198.00 Cr Payable S.Y.Exam Fees 3,18,128.00 Cr 6,83,123.00 3,71,416.00 6,421.00 Cr Payable T.Y. Exam Fees 4,285.00 Cr 3,08,232.00 3,03,947.00 5,440.00 Other Fees Payable to University 58,342.00 Cr 51,499.00 6,843.00 Cr Salary Payable 58,342.00 Cr 58,84,424.00 52,66,080.00 2,77,200.00 Cr						
Other Grants-Recurring Unutilised 1,03,865.04 Cr 26,622.00 77,243.04 Cr Schoarships & Freeships 53,988.00 Cr 93,021.00 93,021.00 53,988.00 Cr Interest on Endownment Scholarship 53,988.00 Cr 93,021.00 93,021.00 53,988.00 Cr University / Board Payments 3,27,799.00 Cr 19,51,478.00 16,56,323.00 32,644.00 Cr Exam Fees Payable 3,27,799.00 Cr 19,46,038.00 16,50,883.00 32,644.00 Cr Payable F.Y.Exam Fees 7,39,139.00 7,39,164.00 25.00 Cr Payable L.Y.Exam Fees 5,386.00 Cr 2,15,544.00 2,36,356.00 26,198.00 Cr Payable S.Y.Exam Fees 3,18,128.00 Cr 6,83,123.00 3,71,416.00 6,421.00 Cr Other Fees Payable to University 5,440.00 5,440.00 5,440.00 Bhaubij Donation Received 33,20,227.00 33,20,227.00 6,843.00 Cr Specific Donation Unutilised-Non Recurring 8,95,544.00 Cr 58,84,424.00 52,66,080.00 2,77,200.00 Cr Specific Donation Unutilised-Recurring 5,78,810.00 Cr 25,17,531.00 20,96,531.00				1,765.00		
Schoarships & Freeships 53,988.00 Cr 93,021.00 93,021.00 53,988.00 Cr Interest on Endownment Scholarship 53,988.00 Cr 93,021.00 93,021.00 53,988.00 Cr University / Board Payments 3,27,799.00 Cr 19,51,478.00 16,56,323.00 32,644.00 Cr Exam Fees Payable 3,27,799.00 Cr 19,46,038.00 16,50,883.00 32,644.00 Cr Payable F.Y.Exam Fees 7,39,139.00 7,39,164.00 25.00 Cr Payable L.Y.Exam Fees 5,386.00 Cr 2,15,544.00 2,36,356.00 26,198.00 Cr Payable S.Y.Exam Fees 3,18,128.00 Cr 6,83,123.00 3,71,416.00 6,421.00 Cr Other Fees Payable to University 5,440.00 5,440.00 5,440.00 Bhaubij Donation Received 33,20,227.00 33,20,227.00 6,843.00 Cr Salary Payable 58,342.00 Cr 51,499.00 52,66,080.00 2,77,200.00 Cr Specific Donation Unutilised-Non Recurring 5,78,810.00 Cr 25,17,531.00 20,96,531.00 1,57,810.00 Cr	Recurring Grants Unutilised	The second secon				
Interest on Endownment Scholarship 53,988.00 Cr 93,021.00 93,021.00 53,988.00 Cr University / Board Payments 3,27,799.00 Cr 19,51,478.00 16,56,323.00 32,644.00 Cr Exam Fees Payable 3,27,799.00 Cr 19,46,038.00 16,50,883.00 32,644.00 Cr Payable F.Y.Exam Fees 7,39,139.00 7,39,164.00 25.00 Cr Payable L.Y.Exam Fees 5,386.00 Cr 2,15,544.00 2,36,356.00 26,198.00 Cr Payable S.Y.Exam Fees 3,18,128.00 Cr 6,83,123.00 3,71,416.00 6,421.00 Cr Payable T.Y. Exam Fees 4,285.00 Cr 3,08,232.00 3,03,947.00 6,421.00 Cr Other Fees Payable to University 5,440.00 5,440.00 5,440.00 6,843.00 Cr Salary Payable 58,342.00 Cr 51,499.00 6,843.00 Cr 6,843.00 Cr Specific Donation Unutilised-Non Recurring 8,95,544.00 Cr 58,84,424.00 52,66,080.00 2,77,200.00 Cr Specific Donation Unutilised-Recurring 5,78,810.00 Cr 25,17,531.00 20,96,531.00 1,57,810.00 Cr	Other Grants-Recurring Unutilised					
University / Board Payments 3,27,799.00 Cr 19,51,478.00 16,56,323.00 32,644.00 Cr Exam Fees Payable 3,27,799.00 Cr 19,46,038.00 16,50,883.00 32,644.00 Cr Payable F.Y.Exam Fees 7,39,139.00 7,39,164.00 25.00 Cr Payable L.Y.Exam Fees 5,386.00 Cr 2,15,544.00 2,36,356.00 26,198.00 Cr Payable S.Y.Exam Fees 3,18,128.00 Cr 6,83,123.00 3,71,416.00 6,421.00 Cr Payable T.Y. Exam Fees 4,285.00 Cr 3,08,232.00 3,03,947.00 5,440.00 Other Fees Payable to University 5,440.00 5,440.00 5,440.00 Salary Payable 58,342.00 Cr 51,499.00 6,843.00 Cr Specific Donation Unutilised-Non Recurring 8,95,544.00 Cr 58,84,424.00 52,66,080.00 2,77,200.00 Cr Specific Donation Unutilised-Recurring 5,78,810.00 Cr 25,17,531.00 20,96,531.00 1,57,810.00 Cr	Schoarships & Freeships	and the second of the second o			and the second s	
Exam Fees Payable 3,27,799.00 Cr 19,46,038.00 16,50,883.00 32,644.00 Cr Payable F.Y.Exam Fees 7,39,139.00 7,39,164.00 25.00 Cr Payable L.Y.Exam Fees 5,386.00 Cr 2,15,544.00 2,36,356.00 26,198.00 Cr Payable S.Y.Exam Fees 3,18,128.00 Cr 6,83,123.00 3,71,416.00 6,421.00 Cr Payable T.Y. Exam Fees 4,285.00 Cr 3,08,232.00 3,03,947.00 5,440.00 Other Fees Payable to University 5,440.00 5,440.00 5,440.00 Salary Payable 58,342.00 Cr 51,499.00 6,843.00 Cr Specific Donation Unutilised-Non Recurring 8,95,544.00 Cr 58,84,424.00 52,66,080.00 2,77,200.00 Cr Specific Donation Unutilised-Recurring 5,78,810.00 Cr 25,17,531.00 20,96,531.00 1,57,810.00 Cr	Interest on Endownment Scholarship					
Payable F.Y.Exam Fees 7,39,139.00 7,39,164.00 25.00 Cr Payable L.Y.Exam Fees 5,386.00 Cr 2,15,544.00 2,36,356.00 26,198.00 Cr Payable S.Y.Exam Fees 3,18,128.00 Cr 6,83,123.00 3,71,416.00 6,421.00 Cr Payable T.Y. Exam Fees 4,285.00 Cr 3,08,232.00 3,03,947.00 5,440.00 Other Fees Payable to University 5,440.00 5,440.00 5,440.00 Salary Payable 58,342.00 Cr 51,499.00 6,843.00 Cr Specific Donation Unutilised-Non Recurring 8,95,544.00 Cr 58,84,424.00 52,66,080.00 2,77,200.00 Cr Specific Donation Unutilised-Recurring 5,78,810.00 Cr 25,17,531.00 20,96,531.00 1,57,810.00 Cr	University / Board Payments		The second secon	AND STREET, ST	and the second s	
Payable L.Y.Exam Fees 5,386.00 Cr 2,15,544.00 2,36,356.00 26,198.00 Cr Payable S.Y.Exam Fees 3,18,128.00 Cr 6,83,123.00 3,71,416.00 6,421.00 Cr Payable T.Y. Exam Fees 4,285.00 Cr 3,08,232.00 3,03,947.00 5,440.00 Other Fees Payable to University 5,440.00 5,440.00 33,20,227.00 33,20,227.00 Salary Payable 58,342.00 Cr 51,499.00 6,843.00 Cr 6,843.00 Cr Specific Donation Unutilised-Non Recurring 8,95,544.00 Cr 58,84,424.00 52,66,080.00 2,77,200.00 Cr Specific Donation Unutilised-Recurring 5,78,810.00 Cr 25,17,531.00 20,96,531.00 1,57,810.00 Cr	Exam Fees Payable	3,27,799.00 Cr			and the second s	
Payable S.Y.Exam Fees 3,18,128.00 Cr 6,83,123.00 3,71,416.00 6,421.00 Cr Payable T.Y. Exam Fees 4,285.00 Cr 3,08,232.00 3,03,947.00 5,440.00 Other Fees Payable to University 5,440.00 5,440.00 33,20,227.00 33,20,227.00 Salary Payable 58,342.00 Cr 51,499.00 6,843.00 Cr 6,843.00 Cr Specific Donation Unutilised-Non Recurring 8,95,544.00 Cr 58,84,424.00 52,66,080.00 2,77,200.00 Cr Specific Donation Unutilised-Recurring 5,78,810.00 Cr 25,17,531.00 20,96,531.00 1,57,810.00 Cr						
Payable T.Y. Exam Fees 4,285.00 Cr 3,08,232.00 3,03,947.00 Other Fees Payable to University 5,440.00 5,440.00 Bhaubij Donation Received 33,20,227.00 33,20,227.00 Salary Payable 58,342.00 Cr 51,499.00 6,843.00 Cr Specific Donation Unutilised-Non Recurring 8,95,544.00 Cr 58,84,424.00 52,66,080.00 2,77,200.00 Cr Specific Donation Unutilised-Recurring 5,78,810.00 Cr 25,17,531.00 20,96,531.00 1,57,810.00 Cr		the state of the s				
Other Fees Payable to University 5,440.00 5,440.00 Bhaubij Donation Received 33,20,227.00 33,20,227.00 Salary Payable 58,342.00 Cr 51,499.00 6,843.00 Cr Specific Donation Unutilised-Non Recurring 8,95,544.00 Cr 58,84,424.00 52,66,080.00 2,77,200.00 Cr Specific Donation Unutilised-Recurring 5,78,810.00 Cr 25,17,531.00 20,96,531.00 1,57,810.00 Cr		the state of the s			6,421.00 Cr	
Bhaubij Donation Received 33,20,227.00 33,20,227.00 Salary Payable 58,342.00 Cr 51,499.00 6,843.00 Cr Specific Donation Unutilised-Non Recurring 8,95,544.00 Cr 58,84,424.00 52,66,080.00 2,77,200.00 Cr Specific Donation Unutilised-Recurring 5,78,810.00 Cr 25,17,531.00 20,96,531.00 1,57,810.00 Cr		4,285.00 Cr		A STATE OF THE PARTY OF THE PAR		
Salary Payable 58,342.00 Cr 51,499.00 6,843.00 Cr Specific Donation Unutilised-Non Recurring 8,95,544.00 Cr 58,84,424.00 52,66,080.00 2,77,200.00 Cr Specific Donation Unutilised-Recurring 5,78,810.00 Cr 25,17,531.00 20,96,531.00 1,57,810.00 Cr	Other Fees Payable to University			and the second s		
Specific Donation Unutilised-Non Recurring 8,95,544.00 Cr 58,84,424.00 52,66,080.00 2,77,200.00 Cr Specific Donation Unutilised-Recurring 5,78,810.00 Cr 25,17,531.00 20,96,531.00 1,57,810.00 Cr	Bhaubij Donation Received	ET \$ 19 55 A		33,20,227.00		
Specific Donation Unutilised-Recurring 5,78,810.00 Cr 25,17,531.00 20,96,531.00 1,57,810.00 Cr	Salary Payable					
Grand Total 1,48,45,784.44 Cr 2,91,39,604.16 2,62,47,229.27 1,19,53,409.55 Cr	Specific Donation Unutilised-Recurring	5,78,810.00 Cr	25,17,531.00	20,96,531.00	1,57,810.00 Cr	
	Grand Total	1,48,45,784.44 Cr	2,91,39,604.16	2,62,47,229.27	1,19,53,409.55 Cr	





Dr. Milind Khanapurkar
Principal
Isharshi Karve Stree Shikshan Sanetha's
Fumming College of Engineering for Women

Fixed Assets

Group Summary 1-Apr-22 to 31-Mar-23

Particulars	Opening	Transactions		Closing Page	
	Balance	Debit	Credit	Balance	
Fixed Assets-DIK	77,264.00 Dr	20,519.00		97,783.00 Dr	
Equipment - DIK	35,500.00 Dr	-0,010.00		35,500.00 Dr	
Mechanical Lab Equipments (DIK)	32,000.00 Dr			32,000.00 Dr	
Office/ Other Equipments (DIK)	3,500.00 Dr			3,500.00 Dr	
Library Books -DIK	41,764.00 Dr	4,219.00		45,983.00 Dr	
Library Books General (DIK)	41,764.00 Dr	4,219.00		45,983.00 Dr	
Furniture & Fixtures -(DIK)	COLUMN TO THE STATE OF THE STAT	14,300.00		14,300.00 Di	
Vehicles (DIK)		2,000.00		2,000.00 Di	
Fixed Assets-Own	5,89,18,748.97 Dr	11,31,633.00		6,00,50,381.97 Dr	
Computers-Own	97,61,283.50 Dr	4,05,874.00		1,01,67,157.50 Dr	
Computer Lab Computers (Own)	13,41,820.00 Dr	4,05,874.00		17,47,694.00 Dr	
Electronics Lab Computers (Own)	16,500.00 Dr	81.00		16,500.00 Dr	
Office / Others Computers (Own)	84,02,963.50 Dr			84,02,963.50 Dr	
Equipment -Own	2,66,80,362.88 Dr			2,66,80,362.88 Dr	
Allied Lab Equipments (Own)	12,75,125.63 Dr			12,75,125.63 Dr	
Computer Lab Eqquipments (Own)	18,600.00 Dr			18,600.00 Dr	
Electrical Lab Equipments (Own)	45,72,204.00 Dr			45,72,204.00 Dr	
Electronics Lab Equipments (Own)	6,970.00 Dr			6,970.00 Dr	
Mechanical Lab Equipments(Own)	69,52,872.25 Dr			69,52,872.25 Dr	
Net Working Project Equipments(Own)	1,40,322.00 Dr			1,40,322.00 Dr	
Office/ Other Equipments(Own)	1,37,14,269.00 Dr			1,37,14,269.00 Dr	
Library Books -Own	30,94,649.00 Dr	4,03,902.00		34,98,551.00 Dr	
Library Books General (Own)	29,32,157.00 Dr	4,03,902.00		33,36,059.00 Dr	
Library Books Students (Own)	1,62,492.00 Dr			1,62,492.00 Dr	
Furniture & Fixtures (Own)	1,86,22,453.59 Dr	3,21,857.00		1,89,44,310.59 Dr	
Vehicles (Own)	7,60,000.00 Dr	The Control of		7,60,000.00 Dr	
Fixed Assets-SD	47,58,508.00 Dr	58,84,424.00		1,06,42,932.00 Dr	
Computers-Specific Donation	16,96,068.00 Dr	55,02,104.00		71,98,172.00 Dr	
Computer Lab Computers (SD)	9,42,500.00 Dr	55,02,104.00		64,44,604.00 Dr	
Electronics Lab Computers (SD)	3,77,000.00 Dr			3,77,000.00 Dr	
Networking Project Computers (SD)	1,48,680.00 Dr			1,48,680.00 Dr	
Office / Other Computers (SD)	2,27,888.00 Dr			2,27,888.00 Dr	
Equipment -Specific Donation	30,62,440.00 Dr	3,82,320.00		34,44,760.00 Dr	
Electronics Lab Equipments (SD)	2,91,292.00 Dr			2,91,292.00 Dr	
Mechanical Lab Equipments (SD)	15,14,730.00 Dr			15,14,730.00 Dr	
Net Working Project Equipments (SD)	10,65,344.00 Dr			10,65,344.00 Dr	
Office/ Other Equipments (SD)	1,91,074.00 Dr	3,82,320.00		5,73,394.00 Dr	
Work in Progress	1,19,030.00 Dr	17,33,472.00	1,05,186.00	17,47,316.00 Dr	
Grand Total	6,38,73,550.97 Dr	87,70,048.00	1,05,186.00	7,25,38,412.97 Dr	





Dr. Milind Khanapurkar Principal Maharshi Karve Stres Shikshan Sanetha's Cummins College of Engineering for Women Hingna, Nagpur-44110.

Current Assets

Group Summary 1-Apr-22 to 31-Mar-23

Particulars	Opening	Transactions		Page 1 Closing	
	Balance	Debit	Credit	Balance	
Deposits (Asset)	2,64,952.00 Dr	1,40,800.00	15,000.00	3,90,752.00 Dr	
Deposits- Electricity	2,62,952.00 Dr	1,25,800.00		3,88,752.00 Dr	
Deposits- Gas	1,500.00 Dr 500.00 Dr			1,500.00 Dr	
Deposits To Others	300.00 DI	15,000.00	15,000.00	500.00 Di	
Loans & Advances (Asset)	43,052.00 Dr	12,16,818.00	12,49,737.00	10,133.00 Dr	
Advance to Staff	1,072.00 Dr	10,27,865.00	10,28,937.00		
Advance for Expenses to Staff	1,072.00 Dr	10,27,865.00	10,28,937.00		
Advance to Supplier	41,980.00 Dr	1,88,953.00	2,20,800.00	10,133.00 Dr	
Advance to Supplier	41,980.00 Dr	1,88,953.00	2,20,800.00	10,133.00 Dr	
Cash-in-hand	8,035.00 Dr	1,01,39,460.00	1,01,29,305.00	18,190.00 Dr	
Cash In Hand Revenue Stamp	8,035.00 Dr	1,01,38,681.00 779.00	1,01,28,526.00 779.00	18,190.00 Dr	
Bank Accounts	7,99,791.12 Dr	13,61,04,245.16	13,67,38,370.35	1,65,665.93 Dr	
Axis SB A/c No.31194	6,36,699.74 Dr	11,29,54,861.56	11,35,11,286.50	80,274.80 Dr	
UCO SB A/c No.10846	6,309.34 Dr	2,31,21,438.60	2,31,14,370.85	13,377.09 Di	
Union Bank A/c No.33743	66,514.00 Dr	15,608.00	62,000.00	20,122.00 Di	
Union Bank of India A/c No.32629	22,354.00 Dr	11,048.00	10,713.00	22,689.00 Di	
Union Bank of India A/c No.34710- PM YUVA	42,755.00 Dr	574.00	40,000.00		
Union Bank of India - SB A/c No 36756 - IEEE	25,159.04 Dr	715.00		25,874.04 Di	
Fees Receivable	3,47,88,732.75 Dr	3,46,78,132.05		4,03,79,302.15 Dr	
Fees Receivable From Samaj Kalyan	2,27,34,797.00 Dr	3,07,13,623.75	1,73,60,403.10		
FY Fees Receivable From Samaj Kalyan	82,97,450.00 Dr	99,75,150.25		1,20,14,751.75 Di	
LY Fees Receivable From Samaj Kalyan	23,57,663.00 Dr	40,50,800.75	18,89,109.50	45,19,354.25 Di 1,09,53,233.00 Di	
SY Fees Receivable From Samaj Kalyan	79,91,212.00 Dr	87,66,040.25 79,21,632.50	34,09,425.85		
TY Fees Receivable From Samaj Kalyan	40,88,472.00 Dr	39,64,508.30	1,17,27,159.55		
Fees Receivable From Students FY Fees Receivable From Students	1,20,53,935.75 Dr 41,43,638.25 Dr	7,53,276.00	40,86,988.00		
LY Fees Receivable From Students	18,73,776.50 Dr	8,55,324.30	18,78,490.80		
SY Fees Receivable From Students	40,03,612.00 Dr	9,39,267.00	38,98,449.50		
TY Fees Receivable From Students	20,32,909.00 Dr	14,16,641.00	18,63,231.25		
Other Current Assets	4,62,941.12 Dr	4,20,809.72	4,10,704.50	4,73,046.34 Di	
Amounts Receivable	45,237.12 Dr	16,473.34	10,056.12		
Prepaid Expenses	4,17,704.00 Dr	4,01,204.00	3,97,516.00	4,21,392.00 D	
TCS Receivable A/C		3,132.38	3,132.38		
TDS Receivable		1,585.00	1,585.00		
TDS Receivable		1,585.00	1,585.00		
University/ Board Exam Exps Receivable	2,22,142.00 Dr	1,27,418.00	1,51,600.00		
NSS Expenses Receivable	38,092.00 Dr	26,966.00	10,500.00		
Univ. Exam Exp. Receivable: 1st Term Current Yr		40,365.00	66,100.00		
Univ. Exam Exp. Receivable: 2nd Term Current Yr	81,338.00 Dr	60,087.00	75,000.00		
Univ. Exam Exp. Receivable: Last Yr.	1,02,712.00 Dr			1,02,712.00 D	
Grand Total	3,65,89,645.99 Dr	18,28,29,267.93	17,77,83,864.50	4,16,35,049.42 D	





Dr. Milind Khanapurkar Principal Maharshi Karve Stres Shikshan Sanetha's Cummins College of Engineering for Worsen Hingna, Nagpur-44110.

Branch / Divisions

Group Summary 1-Apr-22 to 31-Mar-23

				Page 1	
Particulars	Opening	Transa	ctions	Closing	
	Balance	Debit	Credit	Balance	
ITC Claim		2,30,765.00	2,30,765.00		
ITC Claim (CGST)		1,03,376.00	1,03,376.00		
ITC Claim (IGST)		24,013.00	24,013.00		
ITC Claim (SGST)		1,03,376.00	1,03,376.00		
Diploma in Fashion & Garmenting, Nagpur No. 145	4,669.00 Dr		4,669.00		
M.K.S.S.S.	52,43,37,364.44 Cr	2,87,10,982.50	6,86,14,169.76	56,42,40,551.70 Cr	
MKSSS Girls Hostel, Nagpur No.90	15,573.00 Cr	3,86,642.00	3,71,069.00		
Nagpur Project, Nagpur No.83	88,88,183.76 Cr	95,81,873.76	6,93,690.00		
Sitabai Nargundkar Nursing College BSC, Nagpur No.86	2,403.00 Dr	20,000.00	22,403.00		
Sitabai Nargundkar Nursing College PBBSC, Nagpur No.87		10,000.00	10,000.00		
Grand Total	53,32,34,049.20 Cr	3,89,40,263.26	6,99,46,765.76	56,42,40,551.70 Cr	





Dr. Milind Khanapurkar Principal Asharshi Karve Stree Shikshan Sanetha's Cummins College of Engineering for Womer Hingna, Nagpur-44110.

Summary of Fixed Assets as on 31.03.2023

Particulars		Opening B	Opening Balance (as on 01.04.2022)						
	Grant	Donation in Kind	Specific Donation	Own Funds	Total				
Computer	1.5	-	1,696,068	9,761,284	11,457,352				
Furniture		- 1	-	18,622,453	18,622,453				
Equipments-Others		3,500	390,322	8,549,558	8,943,380				
Equipment-Solar System		-	-	-	-				
Library Books	-	41,764	-	3,094,649	3,136,413				
Vehicles		-	-	760,000	760,000				
Temporary Shed	-	-	-	(*)	-				
Science Equipmennts		32,000	2,672,118	10,654,005	13,358,123				
Machinery	-	-	-	358,631	358,631				
Tools & Implements	-	-	- \	2,435,790	2,435,790				
Furnance	-	-	-	-	-				
Electrical Fittings	-	-	-	4,682,379	4,682,379				
Intangible Assets	-	-		-					
Work in Progress	-	-	-	119,030	119,030				
Total		77,264	4,758,508	59,037,779	63,873,551				

Particulars	Additions during the year (Upto 31.03.2023)						
	Grant	Donation in Kind	Specific Donation	Own Funds	Total		
Computer	-	-	5,502,104	405,874	5,907,978		
Furniture	-	14,300	-	321.857	336,157		
Equipments-Others	-	0	382,320	-	382,320		
Equipment-Solar System	-	-	-	-			
Library Books		4,219	-	403,902	408,121		
Vehicles	-	2,000	-	27	2,000		
Temporary Shed	-	-	-				
Science Equipmennts		-	-	-	-		
Machinery		-		-			
Tools & Implements	-	-		-			
Furnance	1.50		•	*			
Electrical Fittings		-	-	* 1			
Intangible Assets	+	-	-	2			
Work in Progress	-	-		1,733,472	1,733,472		
Total	-	20,519	5,884,424	2,865,105	8,770,048		

Particulars	Written off during the year (upto 31.03.2023)						
	Grant	Donation in Kind	Specific Donation	Own Funds	Total		
Computer	(*)	-		-	0.5		
Furniture	-		-				
Equipments-Others	-	- 1		-			
Equipment-Solar System	*	*		-1			
Library Books	-	-		-			
Vehicles	-	*	.*	-			
Temporary Shed	-	-	i.e.	-			
Science Equipmennts	-	-		* 1			
Machinery	-	- 1	-	-			
Tools & Implements	- 1	42	120	-			
Furnance	=	-	-	*			
Electrical Fittings	-		0.00	-			
Intangible Assets	-		(20)	-			
Work in Progress	-	-	0.50	105,186	105,186		





Dr. Milind Khanapurkar Principal Maharshi Karve Stree Shikshan Sanetha' Cummine College of Engineering for Wome Hingna, Nagpur-441110.

Total	-	-	-	105,186	105,186
Particulars		Closing B	alance as on 31.	03.2023	
	Grant	Donation in Kind	Specific Donation	Own Funds	Total
Computer		-	7,198,172	10,167,158	17,365,330
Furniture	·	14,300	-	18,944,310	18,958,610
Equipments-Others	*	3,500	772,642	8,549,558	9,325,700
Equipment-Solar System	(*)	-	-	-	-
Library Books	-	45,983		3,498,551	3,544,534
Vehicles		2,000		760,000	762,000
Temporary Shed			-	-	-
Science Equipmennts	-	32,000	2,672,118	10,654,005	13,358,123
Machinery	-	-		358,631	358,631
Tools & Implements	-	-	-	2,435,790	2,435,790
Furnance	-	*	-	-	M.
Electrical Fittings		-	140	4,682,379	4,682,379
Intangible Assets	÷:	12	-	£1	-
Work in Progress	-	-	-	1,747,316	1,747,316
Total		97,783	10,642,932	61,797,698	72,538,413





Dr. Milind Khanapurkar Principal Maharshi Karve Stree Shikshan Sanetha's Cummins College of Engineering for Women Hingna, Nagpur-441110.

Depreciation Fund as on 31.03.2023

Particulars	Opening Balance (as on 01.04.2021)						
	Grant	Donation in Kind	Specific Donation	Own Funds	Total		
Computer	-	-	1,559,335	9,745,024	11,304,359		
Furniture	27.0	-	-	10,977,506	10,977,506		
Equipments-Others		350	77,247	5,129,477	5.207.073		
Equipment-Solar System		-	-	-			
Library Books	1.0	24,744	-	3,014,163	3,038,907		
Vehicles	-	-	-	456,000	456.000		
Temporary Shed	-	-	-	-	-		
Science Equipmennts	-	24,400	798,414	10,252,007	11,074,821		
Machinery	-	4	-	322,768	322,768		
Tools & Implements	-	-	-	2,435,790	2,435,790		
Furnance	140		-	-	-		
Electrical Fittings	-	2	-	4,682,379	4,682,379		
Intangible Assets		-	-	-	-		
Work in Progress	140	2	-	-	-		
Total	-	49,494	2,434,996	47,015,113	49,499,603		

Particulars	Additions during the year (upto 31.03.2023)						
	Grant	Donation in Kind	Specific Donation	Own Funds	Total		
Computer		5	2,291,997	173,190	2,465,186		
Furniture	-	1,430	-	1,409,897	1,411,327		
Equipments-Others	-	350	77,264	657,870	735,484		
Equipment-Solar System	-	2	-	-	=		
Library Books		5,429	-	127,350	132,779		
Vehicles	-	100	-	38,000	38,100		
Temporary Shed	=		-	-	-		
Science Equipmennts		3,200	267,212	83,311	353,723		
Machinery	-	-	6 5 .4	35,863	35,863		
Tools & Implements	-	-	-	-	-		
Furnance	-	-	150	-	-		
Electrical Fittings	-	-		5	-		
Intangible Assets	-	-	150	ā	-		
Work in Progress	-	5	-		-		
Total	*	10,509	2,636,473	2,525,480	5,172,462		

Particulars	Additions during the year (upto 31.03.2023) (for Assets transferred from Other Units)						
	Grant	Donation in Kind	Specific Donation	Own Funds	Total		
Computer	-	1-	-	-			
Furniture	-		-	*	-		
Equipments-Others	-		-	*	-		
Equipment-Solar System	-	-	-	-	-		
Library Books	-	-	-	-	-		
Vehicles	-	(. +)	-	-	-		
Temporary Shed	-			=	-		
Science Equipmennts	-		_		-		
Machinery	-	oile	-		+		



Dr. Milind Khanapurkar Principal Maharshi Karvo Stree Shikshan Sanetha Cummins College of Engineering for Worko Hingna, Nagpur-441110.

Total	7.	-	•	72	-
Work in Progress	-	-	-	4	
Intangible Assets	-		-	-	-
Electrical Fittings	-		5	-	-
Furnance	**		-	-	-
Tools & Implements	-	2 * 2	-	-	-

Particulars	Written off during the year (upto 31.03.2023)					
	Grant	Donation in Kind	Specific Donation	Own Funds	Total	
Computer	-	(e.		*		
Furniture	<u> </u>	-	-	*		
Equipments-Others	-	-	-	-		
Equipment-Solar System	-	1 -1	-	2		
Library Books	-	-		-		
Vehicles	:=	-	-	-	,	
Temporary Shed	-	-	-	-	,	
Science Equipmennts	-	-	-	-		
Machinery	-:	*		-	,	
Tools & Implements	· ·	-				
Furnance		-	-			
Electrical Fittings	(- -)	5	-	-		
Intangible Assets	(=)	-	-	-		
Work in Progress	-	-	*	-		
Total		3	•	-		

Particulars	Closing Balance as on 31.03.2023						
1 31	Grant	Donation in Kind	Specific Donation	Own Funds	Total		
Computer	-	-	3,851,332	9,918,214	13,769,546		
Furniture	-	1,430		12,387,403	12,388,833		
Equipments-Others	-	700	154,511	5,787,347	5,942,558		
Equipment-Solar System		-		-	-		
Library Books	c= :	30,173	1-	3,141,512	3,171,686		
Vehicles	-	100		494,000	494,100		
Temporary Shed	1=1	-	-	-	-		
Science Equipmennts	-	27,600	1,065,626	10,335,318	11,428,544		
Machinery	-	-	-	358,631	358,631		
Tools & Implements	-			2,435,790	2,435,790		
Furnance	-	-	*	-	-		
Electrical Fittings	: m:	:*1.	-	4,682,379	4,682,379		
Intangible Assets	S#4	140	-	180			
Work in Progress		-		-	-		
Total	-	60,003	5,071,468	49,540,594	54,672,065		





Dr. Milind Khanapurkar
Principal
Isharshi Karve Stree Shikshan Sanetha'
ummins College of Engineering for Wome

Maharshi Karve Stree Shikshan Samstha's



Cummins College of Engineering for Women

Sharpening Engineering Acumen with a difference NAAC Accredited



Approved by AICTE, New Delhi & DTE, Mumbai Affiliated to Rashtrasant Tukadoji Maharaj Nagpur University

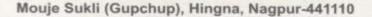
Academic Year

2021-22

Audited Statement of Accounts

Highlighting Financial Support to Teachers

Tel. No.: 9657667030 E-mail: office@cumminscollege.edu.in,
website: www.cumminscollege.edu.in









Independent Auditor's Report

To the Principal

Report on Financial Statements:

In our opinion, the accompanying financial statements of **Cummins College of Engineering.**, **Nagpur** ("the Unit"), as of March 31, 2022 and for the year then ended have been prepared, in all material respects, in accordance with the instructions issued by management of the Samstha from time to time and the accounting policies adopted by the Maharshi Karve Stree Shikshan Samstha ("the Samstha").

In our opinion and to the best of our information and according to the explanations given to us, the aforesaid financial statements give the information required by The Maharashtra Public Trust Act, 1950 and rules thereof, in the manner so required and give a true and fair view in conformity with the accounting principles generally accepted in India, of the state of affairs of the Unit as at March $3\dot{1}$, 2022 and its **deficit** for the year ended on that date

Basis for our opinion:

We conducted our audit in accordance with the Standards on Auditing (SAs) issued by the Institute of Chartered Accountants of India. Our responsibilities under those standards are further described in the Auditor's Responsibilities for the Audit of the Financial Statements section of our report. We are independent of the Unit in accordance with the code of ethics issued by the Institute of Chartered Accountants of India together with ethical requirements that are relevant to our audit of the financial statements under the provisions of The Maharashtra Public Trust Act, 1950 and the rules made there under and we have fulfilled our other ethical responsibilities in accordance with these requirements and the code of ethics. We believe that the audit evidence we have obtained is sufficient and appropriate to provide a basis for our opinion.

Responsibility of the Management and those charged with the governance for the Financial Statements:

The Management of the Unit is responsible for the preparation of these financial statements that give a true and fair view of the financial position, financial performance of the Unit in accordance with the accounting principles generally accepted in India, The Maharashtra Public Trust Act, 1950 and rules thereof. This responsibility also includes maintenance of adequate accounting records in accordance with the provisions of the Act for safeguarding of the assets of the Unit and for preventing and detecting frauds and other irregularities; selection and application of appropriate accounting policies; making judgments and estimates that are reasonable and prudent; and design, implementation and maintenance

Page 1 of 3

Mumbai: Windsor, Office No. 604, 6th Floor, CST Road, Kalina, Santacruz (East) Mumbai – 400 098. Phone: +91 22 4922 0555 Email: audit@gdaca.com

Pune: GDA House, Plot No. 85, Right Bhusari Colony, Paud Road, Pune 411 038. Phone: +91 20 6680 7200 Email: audit@gdaca.com







of adequate internal financial controls, that were operating effectively for ensuring the accuracy and completeness of the accounting records, relevant to the preparation and presentation of the financial statements that give a true and fair view and are free from material misstatement, whether due to fraud or error. In preparing the financial statements, the management is responsible for assessing the ability of the Unit to continue as a going concern, disclosing, as applicable, matters related to going concern and using the going concern basis of accounting unless the management either intends to cease operations, or has no realistic alternative but to do so. Those management of the Unit is also responsible for overseeing the Unit's financial reporting process.

Auditor's Responsibilities for the Audit of the Financial Statements:

Our objectives are to obtain reasonable assurance about whether the financial statements as a whole are free from material misstatement, whether due to fraud or error, and to issue an auditor's report that includes our opinion. Reasonable assurance is a high level of assurance, but is not a guarantee that an audit conducted in accordance with SAs will always detect a material misstatement when it exists. Misstatements can arise from fraud or error and are considered material if, individually or in the aggregate, they could reasonably be expected to influence the economic decisions of users taken on the basis of these financial statements

As part of an audit in accordance with Standards on Auditing, we exercise professional judgment and maintain professional skepticism throughout the audit. We also:

- Identify and assess the risks of material misstatement of the financial statements, whether due to fraud or error, design and perform audit procedures responsive to those risks, and obtain audit evidence that is sufficient and appropriate to provide a basis for our opinion. The risk of not detecting a material misstatement resulting from fraud is higher than for one resulting from error, as fraud may involve collusion, forgery, intentional omissions, misrepresentations, or the override of internal control.
- Obtain an understanding of internal control relevant to the audit in order to design procedures that are appropriate in the circumstances.
- Evaluate the appropriateness of accounting policies used and the reasonableness of accounting estimates and related disclosures made by management.
- Conclude on the appropriateness of management's use of going concern basis of accounting and, based on the audit evidence obtained, whether a material uncertainty exists related to events or conditions that may cast significant doubt on the ability of the Unit to continue as a going concern. If we conclude that a material uncertainty exists, we are required to draw attention in our auditor's report to the related disclosures in the financial statements or, if such disclosures are inadequate, to modify our opinion. Our conclusions are based on the audit evidence obtained up to the date

Page 2 of 3

Mumbai: Windsor, Office No. 604, 6th Floor, CST Road, Kalina, Santacruz (East) Mumbai – 400 098. Phone: +91 22 4922 0555 Email: audit@gdaca.com

Pune: GDA House, Plot No. 85, Right Bhusari Colony, Paud Road, Pune 411 038. Phone: +91 20 6680 7200 Email: audit@adaca.com







of our auditor's report. However, future events or conditions may cause the Unit to cease to continue as a going concern.

 Evaluate the overall presentation, structure and content of the financial statements, including the disclosures, and whether the financial statements represent the underlying transactions and events in a manner that achieves fair presentation.

We communicate with those charged with governance regarding, among other matters, the planned scope and timing of the audit and significant audit findings, including any significant deficiencies in internal control that we identify during our audit.

We also provide those charged with governance with a statement that we have complied with relevant ethical requirements regarding independence, and to communicate with them all relationships and other matters that may reasonably be thought to bear on our independence, and where applicable, related safeguards.

Restriction on Use and Distribution:

The financial statements referred to in this report ("Financial Statements of constituent unit") have been prepared solely for purpose of providing information to the Samstha to enable it to prepare its financial statements. As a result, Financial Statements of constituent unit are not a complete set of financial statements in accordance with applicable Accounting Standards issued by the Institute of Chartered Accountants of India, read with the Mumbai Public Trusts Act, 1950 and the rules thereunder and Other Generally Accepted Accounting Principles. The Financial Statements of constituent unit may, therefore, not be suitable for another purpose.

This report is intended solely for the preparation of Consolidated Financial Statements of the samstha and should not be used by or distributed to, anyone for any other purpose without prior written consent.

For, G. D. Apte & Co. Chartered Accountants

Firm Registration No. 100515W

(Saurabh Peshwe)

Partner

Membership No. 121546 UDIN: 22121546ALDVAS7016

Place: Pune

Date: 09.06.2022

Page 3 of 3

ege of E

Mumbai: Windsor, Office No. 604, 6th Floor, CST Road, Kalina, Santacruz (East) Mumbai – 400 098. Phone: +91 22 4922 0555 Email: audit@gdaca.com

Pune: GDA House, Plot No. 85, Right Bhusari Colony, Paud Road,

Pune 411 038. Phone: +91 20 6680 7200 Email: audit@gda



Trial Balance 1-Apr-21 to 31-Mar-22

Particulars	Opening	Opening Transactio		Page Closing
	Balance	Debit	Credit	Balance
Capital Account	4,90,82,339.00 Cr	4,35,908.00	32.04.454.00	5,18,50,885.00
Depreciation Fund	4,67,46,000.00 Cr		27 53 603 00	4,94,99,603.00
Depreciation Fund on DIK	40,721.00 Cr		8,773.00	
Depreciation Fund on Own Asset	4,46,97,418.00 Cr			4,70,15,113.00
Depreciation Fund Specific Donation	20,07,861.00 Cr		4,27,135.00	24,34,996.00 (
Non Current Liabilities	23,36,339.00 Cr	4,35,908.00	4,50,851.00	
Non Recurring DIK Utilised	12,828.00 Cr	8,773.00	23,715.00	and the second s
Non Recurring Specific Donation Utilised	23,23,511.00 Cr	4,27,135.00	4,27,136.00	
current Liabilities				
Duties & Taxes	84,71,765.19 Cr	1,84,16,070.00		1,48,45,784.44 (
GST	68,829.00 Cr	13,26,592.00	13,41,203.00	83,440.00 (
CGST	6,978.00 Cr	3,14,616.00	3,41,968.00	34,330.00 (
IGST	3,489.00 Cr	1,52,376.00	1,66,052.00	17,165.00 (
SGST	0.400.00.0	9,864.00	9,864.00	
TDS	3,489.00 Cr	1,52,376.00	1,66,052.00	17,165.00 (
	61,851.00 Cr	10,11,976.00	9,99,235.00	49,110.00 (
TDS on Contractor	21,270.00 Cr	1,03,050.00	98,891.00	17,111.00 (
TDS on Professional Fees	, 40,581.00 Cr	1,47,157.00	1,38,575.00	31,999.00
TDS on Salary		7,61,769.00	7,61,769.00	
Deposits From Others	6,150.00 Cr		1,38,997.00	1,45,147.00 (
Secuirty Deposit From Suppliers	6,150.00 Cr		1,38,997.00	1,45,147.00 (
Deposits From Students	16,84,699.00 Cr	59,000.00	4,68,000.00	20,93,699.00
Caution Money Deposit	16,08,000.00 Cr	26,000.00	3,69,000.00	
Library Deposit	76,699.00 Cr	33,000.00	99,000.00	19,51,000.00
Indirect Receipts & Payments	61,800.00 Cr			1,42,699.00 (
College Events / Workshops	01,000.00 01	9,26,995.00	9,45,297.00	80,102.00 0
National Workshop		27,540.00	27,540.00	
	04 000 00 0	27,540.00	27,540.00	
Salary Deductions	61,800.00 Cr	8,99,455.00	9,17,757.00	80,102.00 C
House Rent Recovery		7,875.00	7,875.00	
Mediclaim		95,480.00	95,480.00	
Other Deduction			20,702.00	20,702.00 C
Profession Tax	11,400.00 Cr	1,48,100.00	1,49,300.00	12,600.00 C
Provident Fund - Employee's Contri	50,400.00 Cr	6,48,000.00	6,44,400.00	46,800.00 C
Other Current Liabilities	57,01,246.15 Cr	77,00,425.00	1.24.24.227.25	1,04,25,048.40 C
Alumnae Association	200.00 Cr		800.00	1,000.00 C
Amounts Payable	3,69,627.00 Cr	37,42,153.00	38,77,110.00	5,04,584.00 C
Fee Refundable	14,19,550.65 Cr	5,22,431.00	5,74,582.25	14,71,701.90 C
Prepaid Fees	1,09,702.50 Cr	6,004.00	45,864.00	1,49,562.50 C
Provision For Expenses	35,22,520.00 Cr	34,25,727.00	79,23,831.00	80,20,624.00 C
Staff Contingency Fund	2,79,646.00 Cr	4,110.00	2,040.00	2,77,576.00 C
Recurring Grants Unutilised	71,540.04 Cr	3,240.00	The second secon	
Other Grants-Recurring Unutilised	71,540.04 Cr		35,565.00	1,03,865.04 C
Schoarships & Freeships		3,240.00	35,565.00	1,03,865.04 C
Interest on Endownment Scholarship	53,988.00 Cr	1,08,127.00	1,08,127.00	53,988.00 C
Iniversity / Board Payments	53,988.00 Cr	1,08,127.00	1,08,127.00	53,988.00 C
	6,681.00 Cr	16,84,451.00	20,05,569.00	3,27,799.00 C
Exam Fees Payable	6,681.00 Cr	16,84,451.00	20,05,569.00	3,27,799.00 C
Payable F.Y.Exam Fees		3,43,737.00	3,43,737.00	
Payable L.Y.Exam Fees		5,46,866.00	5,52,252.00	5,386.00 C
Payable S.Y.Exam Fees	2,396.00 Cr	3,05,707.00	6,21,439.00	3,18,128.00 C
Payable T.Y. Exam Fees	4,285.00 Cr	4,88,141.00	4,88,141.00	4,285.00 C
Bhaubij Donation Received		5,28,000.00	5,28,000.00	,,_00.00 0
Salary Payable	1,73,929.00 Cr	13,60,114.00	12,44,527.00	50 240 00 0
Specific Donation Unutilised Non Recurring	5,45,093.00 Cr	5,45,093.00		58,342.00 C
Specific Donation Unutilised-Recurring	97,810.00 Cr		8,95,544.00	8,95,544.00 C
· 6 / 001/10	07,010.00 01	41,74,033.00	46,55,033.00	5,78,810.00 C
illind Khanapurkar Principal	5,75,54,104.19 Cr	1,88,51,978.00	2,79,94,543.25	5,66,96,669.44 Cı

Trial Balance: 1-Apr-21 to 31-Mar-22 Particulars	Opening	Transa	ections	Page 2
	Balance	Debit	Credit	Balance
Brought Forward	5,75,54,104.19 Cr	1,88,51,978.00	2,79,94,543.25	6,66,96,669.44 C
Fixed Assets	6,31,24,359.97 Dr	7,74,386.00	25 195 00	6,38,73,550.97 D
Fixed Assets-DIK	53,549.00 Dr	23,715.00	23,193.00	77,264.00 D
Equipment - D!K	32,000.00 Dr	3,500.00		35,500.00 D
Mechanical Lab Equipments (DIK)	32,000.00 Dr	0,000.00		32,000.00 D
Office/ Other Equipments (DIK)	02,000.00 27	3,500.00		3,500.00 D
Library Books -DIK	21,549.00 Dr	20,215.00		
Library Books General (DIK)	21,549.00 Dr	20,215.00		41,764.00 D 41,764.00 D
Fixed Assets-Own	5,86,39,253.97 Dr	2,79,495.00		
Computers-Own	97,34,183.50 Dr	27,100.00		5,89,18,748.97 D
Computer Lab Computers (Own)	13,14,720.00 Dr	27,100.00		97,61,283.50 D
Electronics Lab Computers (Own)	16,500.00 Dr	27,100.00		13,41,820.00 D
Office / Others Computers (Own)	84,02,963.50 Dr			16,500.00 D 84,02,963.50 D
Equipment -Own	2,64,65,637.88 Dr	2,14,725.00		
Allied Lab Equipments (Own)	12,75,125.63 Dr	2,14,723.00		2,66,80,362.88 D
Computer Lab Eqquipments (Own)	18,600.00 Dr			12,75,125.63 D
Electrical Lab Equipments (Own)	45,72,204.00 Dr			18,600.00 D
Electronics Lab Equipments (Own)	6,970.00 Dr			45,72,204.00 D
Mechanical Lab Equipments(Own)	69,52,872.25 Dr			6,970.00 Di
Net Working Project Equipments(Own)	1,36,023.00 Dr	4,299.00		69,52,872.25 Di
Office/ Other Equipments(Own)	1,35,03,843.00 Dr			1,40,322.00 Di
Library Books -Own		2,10,426.00		1,37,14,269.00 Di
Library Books General (Own)	30,56,979.00 Dr	37,670.00		30,94,649.00 Di
Library Books Students (Own)	28,94,487.00 Dr	37,670.00		29,32,157.00 Di
	1,62,492.00 Dr			1,62,492.00 Di
Furniture & Fixtures (Own)	1,86,22,453.59 Dr			1,86,22,453.59 Dr
Vehicles (Own)	7,60,000.00 Dr			7,60,000.00 Dr
Fixed Assets-SD	43,31,372.00 Dr	4,27,136.00		47,58,508.00 Dr
Computers-Specific Donation	14,68,180.00 Dr	2,27,888.00		16,96,068.00 Di
Computer Lab Computers (SD)	9,42,500.00 Dr			9,42,500.00 Di
Electronics Lab Computers (SD)	3,77,000.00 Dr			3,77,000.00 Di
Networking Project Computers (SD)	1,48,680.00 Dr			1,48,680.00 Di
Office / Other Computers (SD)		2,27,888.00		2,27,888.00 Dr
Equipment -Specific Donation	28,63,192.00 Dr	1,99,248.00		30,62,440.00 Dr
Electronics Lab Equipments (SD)	2,91,292.00 Dr			2,91,292.00 Dr
Mechanical Lab Equipments (SD)	15,14,730.00 Dr			15,14,730.00 Dr
Net Working Project Equipments (SD)	8,66,096.00 Dr	1,99,248.00		. 10,65,344.00 Dr
Office/ Other Equipments (SD)	1,91,074.00 Dr			1,91,074.00 Dr
Work in Progress	1,00,185.00 Dr	44,040.00	25,195.00	1,19,030.00 Dr
Current Assets	2,60,77,922.82 Dr	12,87,51,680.43	11 82 39 957 26	3,65,89,645.99 Dr
Deposits (Asset)	2,64,952.00 Dr		11,02,00,007.20	2,64,952.00 Dr
Deposits- Electricity	2,62,952.00 Dr			2,62,952.00 Dr
Deposits- Gas	1,500.00 Dr			1,500.00 Dr
Deposits- Telephone	500.00 Dr			500.00 Dr
Loans & Advances (Asset)	71,980.00 Dr	3,91,001.00	4,19,929.00	
Advance to Staff	30,000.00 Dr	2,91,377.00	3,20,305.00	43,052.00 Dr
Advance for Evnances to Ctaff	00 000 00 0	2,91,377.00		1,072.00 Dr
Advance to Supplier Advance to Supplier Advance to Supplier	41,980.00 Dr		3,20,305.00	1,072.00 Dr
Advance to Supplier	41,900.00 Dr	. 99,624.00	99,624.00	41,980.00 Dr
ridvance to Supplier	0 41,300.00 DI	99,624.00	99,624.00	41,980.00 Dr
Cash In Hand	11,092.00 Dr 11,092.00 Dr 2,80,570.07 Dr	54,44,316.50	54,47,373.50	8,035.00 Dr
Revenue Stamp	11,092.00 Dr	54,43,600.50	54,46,657.50	8,035.00 Dr
Revenue Stamp	3	716.00	716.00	
Bank Accounts	2,80,570.07 Dr	9,10,82,366.60	9,05,63,145.55	7,99,791.12 Dr
103	1,35,781.69 Dr	7,76,68,359.85	7,71,67,441.80	6,36,699.74 Dr
UCO SB A/c No. 10846	9,730.34 Dr	1,33,92,282.75	1,33,95,703.75	
Union Bank A/c No.33743	62,944.00 Dr	3,570.00		66,514.00 Dr

Cummins College of Engineering, Nagpur No.89
Trial Balance: 1-Apr-21 to 31-Mar-22

Particulars	Opening	Transa	ctions	Page 3
*	Balance	Debit	Credit	Balance
Brought Forward	3,16,48,178.60 Dr	14,83,78,044.43	14,62,59,695.51	3,37,66,527.52 D
Union Bank of India A/c No.32629	21,700.00 Dr	654.00		00 0E4 00 D
Union Bank of India A/c No.34710- PM YUVA	41,506.00 Dr	1,249.00		22,354.00 D
Union Bank of India - SB A/c No 36756 - IEEE	8,908.04 Dr	16,251.00		42,755.00 D
Fees Receivable	2,48,26,293.75 Dr	3,12,15,016.00	2 12 52 577 00	25,159.04 D
Fees Receivable From Samaj Kalyan	1,44,50,339.75 Dr	1,98,31,519.50	2,12,52,577.00	3,47,88,732.75 D
FY Fees Receivable From Samaj Kalyan	68,37,373.25 Dr	62,65,382.00	48,05,305.25	2,27,34,797.00 D
LY Fees Receivable From Samaj Kalyan	15,08,030.50 Dr	25,10,749.25	16,61,116.75	82,97,450.00 D
SY Fees Receivable From Samaj Kalyan	38,02,664.25 Dr	73,70,251.25	31,81,703.50	23,57,663.00 D
TY Fees Receivable From Samaj Kalyan	23,02,271.75 Dr	36,85,137.00	18,98,936.75	79,91,212.00 D
Fees Receivable From Students	1,03,75,954.00 Dr	1,13,83,496.50	97,05,514.75	40,88,472.00 D
FY Fees Receivable From Students	39,18,516.75 Dr	39,00,228.25		1,20,53,935.75 D
LY Fees Receivable From Students	18,93,576.75 Dr	18,98,660.25	36,75,106.75 19,18,460.50	· 41,43,638.25 D
SY Fees Receivable From Students	26,59,599.25 Dr	37,79,505.00		18,73,776.50 D
, TY Fees Receivable From Students	19,04,261.25 Dr	18,05,103.00	24,35,492.25	40,03,612.00 D
Other Current Assets	4,26,517.00 Dr		16,76,455.25	20,32,909.00 D
Amounts Receivable		5,18,603.33	4,82,179.21	4,62,941.12 Dr
Prepaid Expenses	35,290.00 Dr	99,397.12	89,450.00	45,237.12 Dr
TCS Receivable A/C	3,91,227.00 Dr	4,17,704.00	3,91,227.00	4,17,704.00 Dr
TDS Receivable		1,502.21	1,502.21	
TDS Receivable	1	1,237.00	1,237.00	
		1,237.00	1,237.00	
University/ Board Exam Exps Receivable	1,96,518.00 Dr	99,140.00	73,516.00	2,22,142.00 Dr
NSS Expenses Receivable	36,272.00 Dr	11,820.00	10,000.00	38,092.00 Dr
Univ. Exam Exp. Receivable: 2nd Term Current Yr	36,851.00 Dr	87,320.00	42,833.00	81,338.00 Dr
Univ. Exam Exp. Receivable: Last Yr.	1,23,395.00 Dr		20,683.00	1,02,712.00 Dr
Branch / Divisions	50,45,09,877.97 Cr	1,34,41,335.77		53,32,34,049.20 Cr
ITC Claim		59,433.00	59,433.00	33,32,34,043.20 Cl
ITC Claim (CGST)		25,945.00	25,945.00	
ITC Claim (IGST)		7,543.00	7,543.00	
ITC Claim (SGST)		25,945.00	25,945.00	
Diploma in Fashion & Garmenting, Nagpur No. 145		4,669.00	25,545.00	4 000 00 D
M.K.S.S.S.	49,61,90,459.21 Cr	1,29,47,648.77	4 10 04 EE 4 00	4,669.00 Dr
, MKSSS Girls Hostel, Nagpur No.90	1,58,677.00 Dr	2,99,361.00		52,43,37,364.44 Cr
Nagpur Project, Nagpur No.83	84,78,095.76 Cr	38,509.00	4,73,611.00	15,573.00 Cr
Sitabai Nargundkar Nursing College BSC, Nagpur No.86	04,70,033.70 01		4,48,597.00	88,88,183.76 Cr
		91,715.00	89,312.00	2,403.00 Dr
Direct Incomes		8,91,214.00	5,34,62,509.90	5,25,71,295.90 Cr
Fees		8,91,214.00	5,34,62,509.90	5,25,71,295.90 Cr
FY Fees		5,82,807.00	1,76,33,892.00	1,70,51,085.00 Cr
F.Y. Development Fund		1,07,854.00	19,91,518.00	18,83,664.00 Cr
F.Y.Tuition Fees		4,74,953.00	1,56,42,374.00	1,51,67,421.00 Cr
LY Fees		125.00	78,38,462.00	78,38,337.00 Cr
L.Y.Development Fund		125.00	6,61,936.00	6,61,811.00 Cr
L.Y. Tuition Fees			71,76,526.00	71,76,526.00 Cr
SY Fees		2,21,208.00		1,71,30,734.00 Cr
S.Y.Development Fund		21,170.00	19,22,708.00	
S V Tuition Food		2,00,038.00		19,01,538.00 Cr
TY Fees	ns Cou			1,52,29,196.00 Cr
T.Y.Development Fund	ns College	87,074.00		1,05,51,139.90 Cr
T.Y. Tuition Fees	2	9,885.00	10,41,436.00	10,31,551.00 Cr
.9/	19	77,189.00	95,96,777.90	95,19,588.90 Cr
Direct Expenses	Engineer Engineer	4,96,64,759.49		1,38,37,489.49 Dr
Educational Expenses	049.	81,65,344.00	48,82,437.00	32,82,907.00 Dr
	151	86,407.00	72,003.00	14,404.00 Dr
Departmental Expenses	1.51		, =,000.00	11,101.00 01
Library Expenses	1030	12,320.00	54.00	
Library Expenses	mon von			12,266.00 Dr 1,178.00 Dr

Carried Over



47,28,61,699.37 Cr 21,23,75,353.69 24,77,14,982.41 50,82,01,328.09 Cr

Brought Forward	Trial Balance: 1-Apr-21 to 31-Mar-22 Particulars	Opening	Transa	ctions	Page 4 Closing
Direct Expenses For Students					
Admission Processing Fee Expenses Education Fair Expenses Placement Ex	Brought Forward	47,28,61,699.37 Cr	21,23,75,353.69	24,77,14,982.41	50,82,01,328.09 Cr
Admission Processing Fee Expenses Education Fair Expenses Placement Ex	Direct Expenses For Students		74 56 234 00	45 31 377 00	29 24 857 00 Dr
Education Fair Expenses				40,07,077.00	
Placement Expenses 4,73,889,00 4,71,602,00 2,287,000 Student Activity Expenses 6,839,00 40,59,775,00 6,339,300 6,339,300 6,339,300 6,339,300 6,339,300 6,339,300 6,339,300 7,78,650,000	Education Fair Expenses				
Scholarship to Students Activity Expenses 68.393.00 9.39.775.00 7.97.831.000 Student Facility Expenses 68.393.00 9.32.954.00 9				4 74 600 00	
Student Activity Expenses 9.32,954.00 9.30,00.00 2.73,650.00 Professional Charges 3.66,650.00 93,000.00 2.73,650.00 Drofessional Charges 2.06,053.00 1,86,057.00 50,000.00 Drofessional Charges 2.06,053.00 1,86,057.00 50,000.00 Drofessional Charges 40,02,377.49 18,460.00 39,83,917.49 Drofessional Charges 40,02,377.49 18,460.00 39,83,917.49 Drofessional Charges 59,094.00 262.00 58,832.00 Drofessional Charges 59,094.00 262.00 58,832.00 Drofessional Charges 59,094.00 262.00 58,832.00 Drofessional Charges 59,83,421.00 59,83,421.00 Drofessional Charges 59,83,42					
Student Facility Expenses 9,32,954.00 9,32,954.00 9,30,00.00 2,73,650.00 1,60,657.00 1				40,59,775.00	
Professional Charges	Student Facility Expenses				
Honorarium Paid University Poard Related Affiliation Fee Paid Book Paid Affiliation Fee Paid Affiliation Fee Paid Affiliation Fee Paid Book Paid Affiliation Fee Paid Affiliation Fee Paid Affiliation Fee Paid Advertisement Expenses 40,02,377.49 18,460,00 26,20 39,28,987.00 26,20 39,28,987.00 26,20 39,28,987.00 39					
University / Board Related					
Affiliation Fee Paid Registration Fee Other Direct Expenses 40.02,377.49 18,460.00 39,83,917.49 D Redission Campaign 39,43,283.49 18,198.00 39,25,085.49 18,198.00 39,25,085.49 18,198.00 39,25,085.49 18,198.00 39,25,085.49 18,198.00 39,25,085.49 18,198.00 26,200 58,832.00 D Selaries & Wages Non Teaching Admin Salary Non Teaching Admin Salary Non Teaching In Echnical Salary Non Teaching Technical Salary Non Teaching Technica				93,000.00	2,73,650.00 Dr
Registration Fee			2,56,053.00	1,86,057.00	69,996.00 Dr
Registration Fee			50,000.00		50,000.00 Dr
Other Direct Expenses 40,02,377.49 18,460.00 39,83,917.49 262.00 58,65.49 0 39,43,283.49 18,198.00 39,25,085.49 0 262.00 58,832.00 D 36,842.00 59,83,421.00 59,83,421.00 59,83,421.00 59,83,421.00 59,83,421.00 59,83,421.00 59,83,421.00 59,83,421.00 59,83,421.00 59,83,421.00 59,83,421.00 59,83,421.00 59,83,421.00 59,83,421.00 59,83,421.00 60,750.00 59,83,421.00 59,83,421.00 59,83,421.00 59,83,421.00 59,83,421.00 59,83,421.00 59,83,421.00 59,83,421.00 69,750.	Registration Fee		2,06,053.00	1,86,057.00	
Admission Campaign Advertiesment Expenses S9,094,00 Salaries & Wages S1,74,97,038.00 S26,6373.00 S65,665.00 Non Teaching Admin Salary Non Teaching Technical Salary Non Teaching Technical Salary Advisor Teaching Salary Feaching Salary Feac	Other Direct Expenses		40.02.377.49		
Advertiesment Expenses					
Salaries & Wages 3,74,97,038.00 9,26,373.00 3,65,70,665.00 Non Teaching Admin Salary 59,83,421.00 59,83,421.00 59,83,421.00 59,83,421.00 59,83,421.00 59,83,421.00 59,83,421.00 59,83,421.00 59,83,421.00 59,83,421.00 59,83,421.00 59,83,421.00 59,83,421.00 59,83,421.00 59,83,421.00 59,83,421.00 59,83,421.00 59,83,421.00 59,83,421.00 44,10,361.00 44,10,361.00 44,10,361.00 44,10,361.00 44,10,361.00 50,83,421.00 44,10,361.00 50,83,421.00 50,83,440.00 50,83,440.00 50,83,440.00 50,83,440.00 50,93,440.00					
Non Teaching Admin Salary Non Teaching Admin Salary Non Teaching Technical Salary Non Teaching Technical Salary Non Teaching Technical Salary Teaching Salary					
Non Teaching Admin Salary Non Teaching Technical Salary Non Teaching Technical Salary Non Teaching Technical Salary Teaching S		•		9,26,373.00	
Non Teaching Technical Salary Non Teaching Technical Salary Teaching Salary Te					
Non Teaching Technical Salary		1			
Teaching Salary					44,10,361.00 Dr
Teaching Salary	The state of the s		44,10,361.00		44,10,361.00 Dr
Teaching Salary	Teaching Salary		2,04,57,844.00	8,49,198.00	1,96,08,646.00 Dr
Encashment of Leave Paid Gratuity Contribution Paid Medicialin Policy 3,92,644,00 P.F.Administration Charges P.F.Administrative Charges P.F.Administrative Charges P.F.Administrative Charges P.F.EDLI Contribution Provident Fund - Employer's Contribution Staff Improvement/ Welfare Expenses 13,615.00 Indirect Incomes 1,13,938.44 3,66,911.56 2,52,973.12 C Admission Cancellation Charged Received Bank Interest Received Interest	Teaching Salary		2,04,57,844.00	8,49,198.00	
Gratuity Contribution Paid 42,16,572.00 42,16,572.00 3,92,644.00 3,92,644.00 3,92,644.00 3,92,644.00 3,92,644.00 24,15,072.00 D 3,92,644.00 2,700.00 24,150.00 D P.F.Administrative Charges 6,975.00 6,975.00 6,975.00 24,150.00 D P.F.EDLI Contribution 26,850.00 2,700.00 24,150.00 D D P.F.EDLI Contribution 6,975.00 6,975.00 6,975.00 2,700.00 24,150.00 D D P.F.EDLI Contribution 6,975.00 6,975.00 6,975.00 2,700.00 24,150.00 D D D 10,150.00 D D 13,615.00 D D D 13,615.00 D D D 13,615.00 D 13,615.00 D D A 0,000.00 A 4,000.00 4,000.00 A 4,000.00 A 0,000.00 D D A 1,11,15 D D A 1,11,15 D D D D D D D D <t< td=""><td>Encashment of Leave Paid</td><td></td><td></td><td></td><td></td></t<>	Encashment of Leave Paid				
Mediclaim Policy 3,92,644.00 3,92,644.00 D 2,700.00 24,150.00 D 2,700.00 D 24,150.00 D 24,150.00 D 2,700.00 D 24,150.00 D 24,1					
P.F. Administration Charges 26,850.00 2,700.00 24,150.00 D. P.F. Administrative Charges 6,975.00 2,700.00 24,150.00 D. P. F. EDLI Contribution 6,975.00 2,700.00 24,150.00 D. P. F. EDLI Contribution 6,44,400.00 64,800.00 5,79,600.00 D. 57,9600.00 D. 57,960.00					
P.F.Administrative Charges 6,975.00 6,975.00 24,150.00 D P.F.EDLI Contribution 26,850.00 2,700.00 24,150.00 D Staff Improvement/ Welfare Expenses 13,615.00 13,615.00 D Indirect Incomes 1,13,938.44 3,66,911.56 2,52,973.12 C Other Income 1,13,938.44 3,68,911.56 2,34,973.12 C Admission Cancellation Charged Received 41,000.00 4,000.00 4,000.00 Bank Interest Received 600.00 600.00 41,165.00 C Exam Form Processing Fees Received 600.00 600.00 11,174.12 11,174.12 C Library Book Fine 130.00 130.00 C 130.00 C 130.00 C 130.00 C Misc. Receipts 7,727.68 1,01,877.68 94,150.00 C 94,150.00 C 84,354.00 C 18,000.00 C 2,74				2 700 00	
P.F.EDLI Contribution 26,850.00 2,700.00 24,150.00 DI De Provident Fund - Employer's Contribution 6,44,400.00 6,48,00.00 5,79,600.00 DI DE DE DE DE DE DE STATION DE LA COLLEGA DE LA COLLEGA DE DE DESTRUCTURE DE LA COLLEGA DE LA			•		24,130.00 DI
Provident Fund - Employer's Contribution					04 450 00 D
Staff Improvement/ Welfare Expenses					
Indirect Incomes				64,800.00	
Other Income 1,13,938.44 3,48,911.56 2,34,973.12 CO Admission Cancellation Charged Received 4,000.00 4,000.00 CO 41,165.00 CO <t< td=""><td></td><td></td><td>13,615.00</td><td></td><td>13,615.00 Dr</td></t<>			13,615.00		13,615.00 Dr
Admission Cancellation Charged Received 4,000.00 4,000.00 C Bank Interest Received 600.00 41,165.00 41,165.00 C Exam Form Processing Fees Received 600.00 600.00 11,174.12 </td <td>Indirect Incomes</td> <td></td> <td>1,13,938.44</td> <td>3,66,911.56</td> <td>2,52,973.12 Cr</td>	Indirect Incomes		1,13,938.44	3,66,911.56	2,52,973.12 Cr
Admission Cancellation Charged Received 4,000.00 4,000.00 C Bank Interest Received 600.00 600.00 41,165.00 41,165.00 C Exam Form Processing Fees Received 600.00 600.00 11,174.12	Other Income		1,13,938.44	3,48,911.56	2,34,973.12 Cr
Bank Interest Received 41,165.00 41,165.00 600.00 Exam Form Processing Fees Received 600.00 600.00 11,174.12 11,174.12 11,174.12 11,174.12 11,174.12 11,174.12 11,174.12 11,174.12 11,00.00 130.00 </td <td>Admission Cancellation Charged Received</td> <td></td> <td>· · · · · · · · · · · · · · · · · · ·</td> <td></td> <td>4,000.00 Cr</td>	Admission Cancellation Charged Received		· · · · · · · · · · · · · · · · · · ·		4,000.00 Cr
Exam Form Processing Fees Received 600.00 600.00 11,174.12 11,174.12 11,174.12 130.00					
Interest Accrued on MSEB Deposit Library Book Fine 130.00 130.00 C	Exam Form Processing Fees Received		600.00		,
Library Book Fine Misc. Receipts Notice Pay Received Recuring Dontion in Kind Rounding Off A/c Sale of Admission Forms Sale of Admission Forms Establishment Expenses Establishment Expenses Audit Fee Bank Charges Entertainment Expenses Function Expenses Ground Maintenance Expenses Houses Keeping Expenses Infrastructure Facility Expenses Infrastructure Facility Expenses 130.00 130.00 Ci 130.00 Ci 14,01,57580.00 1,05,580.00 1,05,580.00 1,05,580.00 1,05,580.00 1,05,580.00 1,05,580.00 1,05,580.00 1,05,580.00 1,05,580.00 1,00,00.00 Ci 18,000.00 Ci 1			000.00		11 174 12 Cr
Misc. Receipts 7,727.68 1,01,877.68 94,150.00 Color Notice Pay Received 1,05,580.00 1,05,580.00 84,354.00 84,354.00 Color Recuring Dontion in Kind 84,354.00 84,354.00 Color 84,354.00 Color 84,354.00 Color Sale of Admission Forms 18,000.00 18,000.00 Color 18,000.00 Color 18,000.00 Color Indirect Expenses 3,63,96,237.84 8,03,636.00 3,55,92,601.84 Dolor 3,23,9244.84 Dolor 7,56,298.00 3,32,39,244.84 Dolor 3,32,39,244.84 Dolor 7,24,389.00 2,74,06,045.84 Dolor 2,81,30,434.84 Tolor 7,24,389.00 2,74,06,045.84 Dolor 76,014.00 Dolor 1,382.00 Tolor 1,382.00 Tolor 76,014.00 Dolor 1,382.00 Tolor 1,38					
Notice Pay Received 1,05,580.00 1,05,580.00 84,354.00 84,354.00 84,354.00 Color Recurring Dontion in Kind 84,354.00 84,354.00 Color Recurring Dontion in Kind 84,354.00 84,354.00 Color Recurring Dontion in Kind 84,300.00 18,000.00 Color Recurring Dontion in Kind 84,300.00 18,000.00 Color Recurring Dontion in Kind 84,300.00 18,000.00 Color Recurring Dontion In Kind 84,000.00 18,000.00 Color Recurring Dontion In Kind 84,000.00 3,25,92,601.84 Dontion In Kind 84,000.00 3,29,244.84 Dontion In Kind 84,000.00 3,32,39,244.84 Dontion In Kind 8,03,636.00 3,29,244.84 Dontion In Kind 8,00,636.00 3,29,244.84 Dontion In Kind 8,00,636.00 3,29,250.00 Dontion In Kind 8,00,636.00 3,29,250.00 Dontion In Kind 8,00,636.00 3,29,250.00 <			7 727 68		
Recurring Dontion in Kind 84,354.00 84,354.00 Company Rounding Off A/c 30.76 30.76 30.76 Sale of Admission Forms 18,000.00 18,000.00 18,000.00 18,000.00 18,000.00 18,000.00 18,000.00 18,000.00 18,000.00 18,000.00 18,000.00 18,000.00 18,000.00 18,000.00 18,000.00 18,000.00 3,55,92,601.84 10,000.00 3,32,39,244.84 10,000.00 3,32,39,244.84 10,000.00 2,74,06,045.84 10,000.00 2,74,06,045.84 10,000.00 2,74,06,045.84 10,000.00 1,382.00 76,014.00 10,000.00 10,000.00 1,382.00 76,014.00 10,000.00 1					34,130.00 01
Rounding Off A/c 30.76 Sale of Admission Forms 18,000.00 3,35,92,601.84 10,000.00 3,55,92,601.84 10,000.00 3,23,39,244.84 17,56,298.00 3,32,39,244.84 17,56,298.00 3,32,39,244.84 17,24,389.00 2,74,06,045.84 10,000.00			1,00,000.00		04.054.00.0*
Sale of Admission Form 18,000.00 18			00.70		
Sale of Admission Forms Indirect Expenses 3,63,96,237.84 8,03,636.00 3,55,92,601.84 Dr. Establishment Expenses 3,39,95,542.84 7,56,298.00 3,32,39,244.84 Dr. Office Expenses 2,81,30,434.84 7,24,389.00 2,74,06,045.84 Dr. Audit Fee 77,396.00 1,382.00 76,014.00 Dr. Bank Charges 10,922.55 Dr. 23,31,220.79 Dr. 23,31,220.79 Dr. Entertainment Expenses 64,542.00 1,800.00 62,742.00 Dr. Function Expenses 56,541.00 3,291.00 53,250.00 Dr. Houses Keeping Expenses 13,64,114.00 19,435.00 13,44,679.00 Dr. Infrastructure Facility Expenses 1,31,13,500.00 1,31,13,500.00 Dr.			30.76		
Indirect Expenses 3,63,96,237.84 8,03,636.00 3,55,92,601.84 Dr. Establishment Expenses 3,39,95,542.84 7,56,298.00 3,32,39,244.84 Dr. Office Expenses 2,81,30,434.84 7,24,389.00 2,74,06,045.84 Dr. Audit Fee 77,396.00 1,382.00 76,014.00 Dr. Bank Charges 10,922.55 10,922.55 Dr. Electricity Expenses 23,31,220.79 23,31,220.79 Dr. Entertainment Expenses 64,542.00 1,800.00 62,742.00 Dr. Function Expenses 56,541.00 3,291.00 53,250.00 Dr. Houses Keeping Expenses 13,64,114.00 19,435.00 13,44,679.00 Dr. 1,31,13,500.00 Dr. 1,31,13,500.00 Dr.					
Establishment Expenses Office Expenses Audit Fee Bank Charges Electricity Expenses Entertainment Expenses Function Expenses Ground Maintenance Expenses Infrastructure Facility Expenses Infrastructure Facility Expenses 3,39,95,542.84 7,56,298.00 3,32,39,244.84 7,24,389.00 2,74,06,045.84 7,24,389.00 2,74,06,045.84 7,24,389.00 2,74,06,045.84 7,24,389.00 1,382.00 76,014.00 10,922.55 10,	Sale of Admission Forms			18,000.00	18,000.00 Cr
Establishment Expenses Office Expenses Audit Fee Bank Charges Electricity Expenses Entertainment Expenses Function Expenses Ground Maintenance Expenses Infrastructure Facility Expenses Infrastructure Facility Expenses 3,39,95,542.84 7,56,298.00 3,32,39,244.84 7,24,389.00 2,74,06,045.84 7,24,389.00 2,74,06,045.84 7,24,389.00 2,74,06,045.84 7,24,389.00 1,382.00 76,014.00 10,922.55 10,	Indirect Expenses		3,63,96,237.84	8.03.636.00	3.55.92.601.84 Dr
Office Expenses Audit Fee Bank Charges Electricity Expenses Entertainment Expenses Function Expenses Ground Maintenance Expenses Infrastructure Facility Expenses Infrastructure Facility Expenses Audit Fee 77,396.00 1,382.00 76,014.00 Div. 77,396.00 10,922.55 23,31,220.79 64,542.00 1,800.00 62,742.00 Div. 8,43,000.00 13,44,679.00 Div. 13,11,13,500.00 1,31,13,500.00 Div.					
Electricity Expenses Entertainment Expenses Function Expenses Ground Maintenance Expenses Houses Keeping Expenses Infrastructure Facility Expenses 10,922.55 23,31,220.79 64,542.00 1,800.00 62,742.00 Di 8,43,000.00 13,44,679.00 Di 1,31,13,500.00 1,31,13,500.00 Di		minec			
Electricity Expenses Entertainment Expenses Function Expenses Ground Maintenance Expenses Houses Keeping Expenses Infrastructure Facility Expenses 10,922.55 23,31,220.79 64,542.00 1,800.00 62,742.00 Di 8,43,000.00 13,44,679.00 Di 1,31,13,500.00 1,31,13,500.00 Di	Audit Fee	01/60			
Entertainment Expenses Function Expenses Ground Maintenance Expenses Houses Keeping Expenses Infrastructure Facility Expenses 64,542.00 53,250.00 Di 8,43,000.00 13,44,679.00 Di 13,11,13,500.00 1,31,13,500.00 Di	Bank Charges '6'/	100		1,002.00	
Entertainment Expenses Function Expenses Ground Maintenance Expenses Houses Keeping Expenses Infrastructure Facility Expenses 64,542.00 53,250.00 Di 8,43,000.00 13,44,679.00 Di 13,11,13,500.00 1,31,13,500.00 Di	Electricity Expenses	1/2 /1			
Function Expenses Ground Maintenance Expenses Houses Keeping Expenses Infrastructure Facility Expenses 1,31,13,500.00 1,800.00 62,742.00 63,942.00 63,942.00 64	Entertainment Expenses	200 10		1 000 00	
Ground Maintenance Expenses Houses Keeping Expenses Infrastructure Facility Expenses 13,64,114.00 1,31,13,500.00 1,31,13,500.00 1,31,13,500.00 1,31,13,500.00 1,31,13,500.00 1,31,13,500.00 1,31,13,500.00 1,31,13,500.00		5000			
Houses Keeping Expenses Infrastructure Facility Expenses 13,64,114.00 19,435.00 13,44,679.00 Di 1,31,13,500.00	Turiotion Expenses	13/		3,291.00	
Infrastructure Facility Expenses 13,64,114.00 19,435.00 13,44,679.00 Di		7 (82)			
1,31,13,500.00 1,31,13,500.00 Di		Wallow 103		19,435.00	
	inirastructure Facility Expenses	T. malit.	1,31,13,500.00		1,31,13,500.00 Dr
· · · · · · · · · · · · · · · · · · ·	· · · · · ·				

Carried Over

Dr. Milind Khanapurkar
Principal
Maharshi Karve Stree Shikshan Sanetha

47,28,61,699.37 Cr 24,88,85,529.97 24,88,85,529.97 47,28,61,699.37 Cr

100		
Pag	0	5
1 ay	C	J

Trial Balance: 1-Apr-21 to 31-Mar-22				Page 5
Particulars	Opening	Transa		Closing
	Balance	Debit	Credit	Balance
Brought Forward	47,28,61,699.37 Cr	24,88,85,529.97	24,88,85,529.97	47,28,61,699.37 Cr
Insurance Expenses		45,634.00	56.00	45,578.00 Dr
Internet Expenses		3,52,860.00	2,472.00	3,50,388.00 Dr
Management Expenses		39,24,580.00		39,24,580.00 Dr
Microsoft License Fee - Expenses		4,09,768.00	1,58,100.00	2,51,668.00 Dr
NAAC Expenses		20,822.00	20,840.00	18.00 Cr
News Papers & Periodicals Expenses		8,300.00		8,300.00 Dr
Office Expenses		93,767.50	5,593.00	88,174.50 Dr
Postage Expenses		3,425.00		3,425.00 Dr
Professional Charges Paid		1,180.00	14.00	1,166.00 Dr
Professional Membership Expenses		4,897.00	4,897.00	
Rates/Taxes/Cesses Paid		13,92,446.00		13,92,446.00 Dr
Sanitation Expenses		6,92,000.00		6,92,000.00 Dr
Security Expenses		21,93,499.00	15,918.00	21,77,581.00 Dr
Seminar Expenses		23,522.00	2,540.00	20,982.00 Dr
Software Expenses		4,96,474.00	4,87,600.00	8,874.00 Dr
Subscription for Journal		1,70,234.00	451.00	1,69,783.00 Dr
Telephone Expenses		4,707.00		4,707.00 Dr
Wastage Management Expenses		4,21,500.00		4,21,500.00 Dr
Website Development Expenses		9,583.00		9,583.00 Dr
Printing & Stationery		5,28,710.00	1,363.00	
Printing Expenses		4,37,882.00	86.00	4,37,796.00 Dr
Stationary Expenses		78,585.00	1,173.00	77,412.00 Dr
Xeroxing Expenses		12,243.00	104.00	12,139.00 Dr
Repairs & Maintenance		43,43,637.00	7,733.00	43,35,904.00 Dr
Equipment AMC Expenses		63,695.00	878.00	62,817.00 Dr
R & M - Building		13,84,000.00	070.00	13,84,000.00 Dr
R & M - Computer *		3,26,456.00	4,274.00	3,22,182.00 Dr
R & M - Electrical		6,92,000.00	4,274.00	6,92,000.00 Dr
		95,863.00	120.00	95,743.00 Dr
R & M - Equipment R & M - Furniture & Fixture		7,45,913.00	120.00	7,45,913.00 Dr
R & M - Others		4,64,576.00	2,439.00	4,62,137.00 Dr
R & M - Vehicle		4,98,383.00	22.00	4,98,361.00 Dr
			22.00	72,751.00 Dr
Software AMC Expenses		72,751.00	00 010 00	
Travelling & Conveyance		9,92,761.00	22,813.00	9,69,948.00 Dr
Bus Transport Charges Paid		6,27,881.00		6,27,881.00 Dr
Conveyance Expenses		77,037.00		77,037.00 Dr
Transport & Octroi Expenses		2,800.00	00.040.00	2,800.00 Dr
Travelling Expneses		2,85,043.00	22,813.00	2,62,230.00 Dr
Amounts Written Off		83,000.00		83,000.00 Dr
Depreciation Account		23,17,695.00		23,17,695.00 Dr
Prior Period Adjustments A/c			47,338.00	47,338.00 Cr
Profit & Loss A/c	47,28,61,699.37 Dr			47,28,61,699.37 Dr
Grand Total		24,88,85,529.97	24,88,85,529.97	

Dr. B. P. Joshi (Principal)

MKSSS's, Cummins College of Engg. for Women Hingna, Nagpur-441110

nomow 103 0 9 JUN 2022

Nagpur.



Income and Expenditure Statement

1-Apr-21 to 31-Mar-22

Particulars	1-Apr-21 to	31-Mar-22	Particulars	1-Apr-21 to	31-Mar-22
Direct Expenses Educational Expenses Other Direct Expenses	32,82,907.00 39.83.917.49	4,38,37,489.49	Direct Incomes Fees	5,25,71,295.90	5,25,71,295.90
Salaries & Wages Indirect Expenses	3,65,70,665.00	3,55,92,601.84	Indirect Incomes Other Income Sale of Admission Form	2,34,973.12 18,000.00	2,52,973.12
Establishment Expenses Amounts Written Off Depreciation Account Prior Period Adjustments A/c	3,32,39,244.84 83,000.00 23,17,695.00 (-)47,338.00		Excess of expenditure over income		2,66,05,822.31
Total		7,94,30,091.33	Total		7,94,30,091.33



(Principal)

MKSSS's, Cummins College of Engg. for Women
Hingna, Nagpur-441110

For G. D. Apte & Co. Chartered Accountants Firm Reg. No. 100515W

S. S. Peshwe Partner Membership No. 121546 (h)

Dr. Milind Khanapurkar Principal Maharshi Karve Stree Shikshan Sanetha's Cummins College of Engineering for Women Hinga, Nappur-44110.

UDIN: 22121546ALDVAS 7016 E 9 JUN 2022

Place .: Pune

Direct Expenses Group Summary

1-Apr-21 to 31-Mar-22

Particulars	61 1 - 1	Page
	Closing Bala Debit .	nce Credit
Educational Expenses		Credit
Departmental Expenses	32,82,907.00	
Library Expenses	14,404.00	
Training & Placement Expenses	12,266.00	
Workshop Expenses	1,178.00	
Direct Expenses For Students	960.00	
Admission Processing Fee Expenses	29,24,857.00	
Education Fair Expenses	1,13,792.00	
Placement Expenses	10,11,600.00	
Scholarship to Students	2,287.00	
	7,97,831.00	
Student Activity Expenses	66,393.00	
Student Facility Expenses	9,32,954.00	
Professional Charges	2,73,650.00	
Honorarium Paid	2,73,650.00	
University / Board Related	69,996.00	
Affiliation Fee Paid	50,000.00	
Registration Fee	19,996.00	
Other Direct Expenses	39,83,917.49	
Admission Campaign	39,25,085.49	
Advertiesment Expenses	58,832.00	
Salaries & Wages		
Non Teaching Admin Salary	3,65,70,665.00	
Non Teaching Admin Salary	59,83,421.00	
Non Teaching Technical Salary	59,83,421.00	
Non Teaching Technical Salary	44,10,361.00	
Teaching Salary	44,10,361.00	
Teaching Salary Teaching Salary	1,96,08,646.00	
Encashment of Leave Paid	1,96,08,646.00	
	13,17,506.00	
Gratuity Contribution Paid	42,16,572.00	
Mediclaim Policy	3,92,644.00	
P.F.Administration Charges	24,150.00	
P.F.EDLI Contribution	24,150.00	
Provident Fund - Employer's Contribution	5,79,600.00	
Staff Improvement/ Welfare Expenses	13,615.00	
Grand Total	4,38,37,489.49	



Dr. Millind Khanapurkar Principal Maharshi Karve Stree Shikshan Sans Cummins College of Engineering for W Hingna, Nagpur-441110.



Indirect Expenses

Group Summary

1-Apr-21 to 31-Mar	-22	
Dording Laws		Page 1
Particulars	Closing Ba Debit	lance Credit
Establishment Expenses	3,32,39,262.84	18.00
Office Expenses	2,74,06,063.84	18.00
Audit Fee	76,014.00	10.00
Bank Charges	10,922.55	
Electricity Expenses	23,31,220.79	
Entertainment Expenses	62,742.00	
Function Expenses	53,250.00	
Ground Maintenance Expenses	8,43,000.00	
Houses Keeping Expenses	13,44,679.00	
Infrastructure Facility Expenses		
Insurance Expenses	1,31,13,500.00	
Internet Expenses	45,578.00	
Management Expenses	3,50,388.00	
Microsoft License Fee - Expenses	39,24,580.00	
NAAC Expenses	2,51,668.00	
		18.00
News Papers & Periodicals Expenses	8,300.00	
Office Expenses	88,174.50	
Postage Expenses	3,425.00	
Professional Charges Paid	1,166.00	
Rates/Taxes/Cesses Paid	13,92,446.00	
Sanitation Expenses	6,92,000.00	
Security Expenses	21,77,581.00	
Seminar Expenses	20,982.00	
Software Expenses	8,874.00	
Subscription for Journal	1,69,783.00	
Telephone Expenses	4,707.00	
Wastage Management Expenses	4,21,500.00	
Website Development Expenses	9,583.00	
Printing & Stationery		
Printing Expenses	5,27,347.00	
Stationary Expenses	4,37,796.00	
	77,412.00	
Xeroxing Expenses	12,139.00	
Repairs & Maintenance	43,35,904.00	
Equipment AMC Expenses	62,817.00	
R & M - Building	13,84,000.00	
R & M - Computer	3,22,182.00	
R & M - Electrical	6,92,000.00	
R & M - Equipment	95,743.00	
R & M - Furniture & Fixture	7,45,913.00	
R & M - Others	4,62,137.00	
R & M - Vehicle	4,98,361.00	
Software AMC Expenses	72,751.00	
Travelling & Conveyance Bus Transport Charges Paid Conveyance Expenses	9,69,948.00	
Conveyance Expenses	6,27,881.00	
Transport & Octroi Expenses	77,037.00	
. Travelling Expreses	2,800.00	
Amounts Written Off	2,62,230.00	
Amounts Written Off	83,000.00	
Depreciation Account	23,17,695.00	
Conveyance Expenses Transport & Octroi Expenses Travelling Expneses Amounts Written Off Depreciation Account Prior Period Adjustments A/c Grand Total		47,338.00
Grand Total		



Grand Total



47,356.00

3,56,39,957.84

Direct Incomes

Group Summary 1-Apr-21 to 31-Mar-22

Particulare	Page 1		
Particulars		Closing Balance	
		Debit	Credit
Fees			5,25,71,295.90
FY Fees			1,70,51,085.00
F.Y. Development Fund			18,83,664.00
F.Y.Tuition Fees		•	1,51,67,421.00
LY Fees			78,38,337.00
L.Y.Development Fund			6,61,811.00
L.Y. Tuition Fees			71,76,526.00
SY Fees			1,71,30,734.00
S.Y.Development Fund			. 19,01,538.00
S.Y.Tuition Fees			1,52,29,196.00
TY Fees			1,05,51,139.90
Y.Development Fund			10,31,551.00
T.Y.Tuition Fees			95,19,588.90
Grand Total			5,25,71,295.90



Dr. Milind Khanapurkar Principal Maharshi Karve Stree Shikshan Sanatha's Cummins College of Engineering for Women Hingna, Nagpur-441110.



Indirect Incomes

Group Summary 1-Apr-21 to 31-Mar-22

Particulars	Page 1 Closing Balance
	Debit Credit
Other Income Admission Cancellation Charged Received Bank Interest Received Interest Accrued on MSEB Deposit Library Book Fine Misc. Receipts Recurring Dontion in Kind	2,34,973.12 4,000.00 41,165.00 11,174.12 130.00 94,150.00
Sale of Admission Form Sale of Admission Forms	84,354.00 18,000.00 18,000.00
Grand Total	2,52,973.12



Dr. Milind Khanapurkar Principal Maharshi Karve Stree Shikshan Sanetha's Cummins College of Engineering for Women Hingna, Nagpur-441110.



Balance Sheet

1-Apr-21 to 31-Mar-22

Liabilities	as at 3	31-Mar-22	Assets	as at 3	31-Mar-22
Capital Account Depreciation Fund Non Current Liabilities Loans (Liability)	4,94,99,603.00 23,51,282.00		Fixed Assets Fixed Assets-DIK Fixed Assets-Own Fixed Assets-SD Work in Progress	77,264.00 5,89,18,748.97 47,58,508.00 1,19,030.00	
Current Liabilities Duties & Taxes Deposits From Others Deposits From Students Indirect Receipts & Payments Other Current Liabilities Recurring Grants Unutilised Schoarships & Freeships University / Board Payments Salary Payable Specific Donation Unutilised-Non Recurring Specific Donation Unutilised-Recurring	83,440.00 1,45,147.00 20,93,699.00 80,102.00 1,04,25,048.40 1,03,865.04 53,988.00 3,27,799.00 58,342.00 8,95,544.00 5,78,810.00		Current Assets Deposits (Asset) Loans & Advances (Asset) Cash-in-hand Bank Accounts Fees Receivable Other Current Assets University/ Board Exam Exps Receivable Excess of expenditure over income Opening Balance	2,64,952.00 43,052.00 8,035.00 7,99,791.12 3,47,88,732.75 4,62,941.12 2,22,142.00	3,65,89,645.99 49,94,67,521.68
Branch / Divisions Diploma in Fashion & Garmenting, Nagpur No. 145 M.K.S.S.S. MKSSS Girls Hostel, Nagpur No.90 Nagpur Project, Nagpur No.83 Sitabai Nargundkar Nursing College BSC, Nagpur No.86	(-)4,669.00 52,43,37,364.44 15,573.00 88,88,183.76 (-)2,403.00	53,32,34,049.20	Current Period	2,66,05,822.31	
Total		59,99,30,718.64	Total		59,99,30,718.64

O 9 JUN 2022 MKSSS's, Cummins College of Engg. for Women Hingno, Nagpur-441110

For G. D. Apte & Co. Chartered Accountants Firm Reg. No. 100515W

S. S. Peshwe Partner Membership No. 121546 CO. PROPERTY OF CHAPTER AND COMPANY OF COMPA

Dr. Milind Khanapurkar Principal Maharshi Karve Stree Shikshan Sanetha's Cummins College of Engineering for Women Minona Napur-44110.

B. P. Joshi

UDIN: 22121546 ALDVASTO16

- 9 JUN 2022

Place! Pune

Capital Account Group Summary 1-Apr-21 to 31-Mar-22

Particulars	Opening	Transact	ions	Page 1	
	Balance	Debit	Credit	Balance	
Depreciation Fund Depreciation Fund on DIK Depreciation Fund on Own Asset Depreciation Fund Specific Donation	4,67,46,000.00 Cr		27,53,603.00	4,94,99,603.00 Cr	
	40,721.00 Cr 4,46,97,418.00 Cr 20,07,861.00 Cr		8,773.00 23,17,695.00 4,27,135.00	49,494.00 Cr 4,70,15,113.00 Cr	
Non Current Liabilities	23,36,339.00 Cr	4,35,908.00	4,50,851.00		
Non Recurring DIK Utilised Non Recurring Specific Donation Utilised	12,828.00 Cr 23,23,511.00 Cr	8,773.00 4,27,135.00	23,715.00 4,27,136.00	27,770.00 Cr	
Grand Total	4,90,82,339.00 Cr	4,35,908.00	32,04,454.00	5,18,50,885.00 Cr	






Current Liabilities

Group Summary 1-Apr-21 to 31-Mar-22

Particulars	Opening	Transa	ections	Page 1
	Balance	Debit	Credit	Balance
Duties & Taxes	68,829.00 Cr	13,26,592.00	13,41,203.00	
GST	6,978.00 Cr	3,14,616.00	3,41,968.00	
CGST	3,489.00 Cr	1,52,376.00	1,66,052.00	
' IGST		9,864.00	9,864.00	,
SGST	3,489.00 Cr	1,52,376.00	1,66,052.00	
TDS	61,851.00 Cr	10,11,976.00	9,99,235.00	49,110.00 Cr
TDS on Contractor TDS on Professional Fees TDS on Salary	21,270.00 Cr	1,03,050.00	98,891.00	17,111.00 Cr
	40,581.00 Cr	1,47,157.00	1,38,575.00	31,999.00 Cr
		7,61,769.00	7,61,769.00	0.,000.00 01
Deposits From Others	6,150.00 Cr		1,38,997.00	1 45 147 00 0-
Secuirty Deposit From Suppliers	6,150.00 Cr		1,38,997.00	1,45,147.00 Cr <i>1,45,147.00 Cr</i>
Deposits From Students	16,84,699.00 Cr	59,000.00	4,68,000.00	
Caution Money Deposit	16,08,000.00 Cr	26,000.00		20,93,699.00 Cr
Library Deposit	76,699.00 Cr	33,000.00	3,69,000.00 99,000.00	19,51,000.00 Cr
Indirect Receipts & Payments	61,800.00 Cr			1,42,699.00 Cr
College Events / Workshops	1 01,000.00 01	9,26,995.00	9,45,297.00	80,102.00 Cr
National Workshop		27,540.00	27,540.00	
Salary Deductions	61 900 00 0*	27,540.00	27,540.00	
House Rent Recovery	61,800.00 Cr	8,99,455.00	9,17,757.00	80,102.00 Cr
Mediclaim		7,875.00	7,875.00	
, Other Deduction		95,480.00	95,480.00	
Profession Tax	11,400.00 Cr	1,48,100.00	20,702.00	20,702.00 Cr
Provident Fund - Employee's Contri	50,400.00 Cr	6,48,000.00	1,49,300.00	12,600.00 Cr
Other Current Liabilities			6,44,400.00	46,800.00 Cr
Alumnae Association	57,01,246.15 Cr	77,00,425.00	1,24,24,227.25	1,04,25,048.40 Cr
Amounts Payable	200.00 Cr 3,69,627.00 Cr	07 40 450 00	800.00	1,000.00 Cr
Fee Refundable	14,19,550.65 Cr	37,42,153.00	38,77,110.00	5,04,584.00 Cr
Prepaid Fees	1,09,702.50 Cr	5,22,431.00	5,74,582.25	14,71,701.90 Cr
Provision For Expenses	35,22,520.00 Cr	6,004.00	45,864.00	1,49,562.50 Cr
Staff Contingency Fund	2,79,646.00 Cr	4,110.00	79,23,831.00	80,20,624.00 Cr
Recurring Grants Unutilised			2,040.00	2,77,576.00 Cr
Other Grants-Recurring Unutilised	71,540.04 Cr	3,240.00	35,565.00	1,03,865.04 Cr
	71,540.04 Cr	3,240.00	35,565.00	1,03,865.04 Cr
Schoarships & Freeships	53,988.00 Cr	1,08,127.00	1,08,127.00	53,988.00 Cr
Interest on Endownment Scholarship	53,988.00 Cr	1,08,127.00	1,08,127.00	53,988.00 Cr
University / Board Payments	6,681.00 Cr	16,84,451.00	20,05,569.00	3,27,799.00 Cr
Exam Fees Payable	6,681.00 Cr	16,84,451.00	20,05,569.00	3,27,799.00 Cr
Payable F.Y.Exam Fees		3,43,737.00	3,43,737.00	-,,
Payable L.Y.Exam Fees		5,46,866.00	5,52,252.00	5,386.00 Cr
Payable S.Y.Exam Fees	2,396.00 Cr	3,05,707.00	6,21,439.00	3,18,128.00 Cr
Payable T.Y. Exam Fees	4,285.00 Cr	4,88,141.00	4,88,141.00	4,285.00 Cr
Bhaubij Donation Received		5,28,000.00	5,28,000.00	
Salary Payable	1,73,929.00 Cr	13,60,114.00	12,44,527.00	58,342.00 Cr
Specific Donation Unutilised-Non Recurring	5,45,093.00 Cr	5,45,093.00	8,95,544.00	8,95,544.00 Cr
Specific Donation Unutilised-Recurring	97,810.00 Cr	41,74,033.00	46,55,033.00	5,78,810.00 Cr
Grand Total	84,71,765.19 Cr			
	94,71,700.19 CF	1,84,16,070.00	<i>2,47,90,089.25</i> 1	,48,45,784.44 Cr
		and the same of th		






Dr. Milind Khanapurkar Principal Maharshi Karve Stree Shikshan Sanetha's Cummils College of Engineering for Women Hingna, Nappur-441110.

Fixed Assets

Group Summary 1-Apr-21 to 31-Mar-22

Particulars	Opening	Transaction	s Closing
	Balance	Debit	Credit Balance
Fixed Assets-DIK	53,549.00 Dr	23,715.00	
Equipment - DIK	32,000.00 Dr	3,500.00	77,264.00
Mechanical Lab Equipments (DIK)	32,000.00 Dr	3,300.00	. 35,500.00
Office/ Other Equipments (DIK)		3,500.00	32,000.00
, Library Books -DIK	21,549.00 Dr	20,215.00	3,500.00
Library Books General (DIK)	21,549.00 Dr	20,215.00	41,764.00
Fixed Assets-Own	5,86,39,253.97 Dr	2,79,495.00	41,764.00
Computers-Own	97,34,183.50 Dr	27,100.00	5,89,18,748.97
Computer Lab Computers (Own)	13,14,720.00 Dr	27,100.00	97,61,283.50
Electronics Lab Computers (Own)	16,500.00 Dr	27,700.00	13,41,820.00
Office / Others Computers (Own)	84,02,963.50 Dr		16,500.00
Equipment -Own	2,64,65,637.88 Dr	2,14,725.00	84,02,963.50
Allied Lab Equipments (Own)	12,75,125.63 Dr	2,17,725.00	2,66,80,362.88
Computer Lab Eqquipments (Own)	18,600.00 Dr		12,75,125.63
Electrical Lab Equipments (Own)	45,72,204.00 Dr		. 18,600.00
Electronics Lab Equipments (Own)	6,970.00 Dr		45,72,204.00
Mechanical Lab Equipments(Own)	69,52,872.25 Dr		6,970.00
Net Working Project Equipments(Own)	1,36,023.00 Dr	4,299.00	69,52,872.25 1,40,322.00
Office/ Other Equipments(Own)	1,35,03,843.00 Dr	2,10,426.00	1,37,14,269.00
Library Books -Own	30,56,979.00 Dr	37,670.00	30,94,649.00 [
Library Books General (Own)	28,94,487.00 Dr	37,670.00	29,32,157.00 [
Library Books Students (Own)	1,62,492.00 Dr		1,62,492.00 [
Furniture & Fixtures (Own)	1,86,22,453.59 Dr		1,86,22,453.59 [
Vehicles (Own)	7,60,000.00 Dr		7,60,000.00 L
Fixed Assets-SD	43,31,372.00 Dr	4,27,136.00	
Computers-Specific Donation	14,68,180.00 Dr	2,27,888.00	47,58,508.00 E
Computer Lab Computers (SD)	9,42,500.00 Dr	2,27,000.00	16,96,068.00
Electronics Lab Computers (SD)	3,77,000.00 Dr		9,42,500.00 E 3,77,000.00 E
Networking Project Computers (SD)	1,48,680.00 Dr		1,48,680.00 [
Office / Other Computers (SD)		2,27,888.00	2,27,888.00 [
Equipment -Specific Donation	28,63,192.00 Dr	1,99,248.00	30,62,440.00 D
Electronics Lab Equipments (SD)	2,91,292.00 Dr		. 2,91,292.00 D
Mechanical Lab Equipments (SD)	15,14,730.00 Dr		15,14,730.00 D
Net Working Project Equipments (SD)	8,66,096.00 Dr	1,99,248.00	10,65,344.00 D
Office/ Other Equipments (SD)	1,91,074.00 Dr		1,91,074.00 D
Work in Progress	1,00,185.00 Dr	44,040.00	25,195.00 1,19,030.00 D
	1,00,100.00 D	77,070.00	20.1901111 1 14 11 21 11111






Dr. Milind Khanapurkar
Principal
aharshi Karve Stree Shikshan Sanetha's
ummina College of Engineering for Women
Minona Nannur-43110.

Current Assets

Group Summary 1-Apr-21 to 31-Mar-22

Particulars	Opening	Tua	Page	
*	Balance	Transactions Debit Credit		Closing
Deposits (Asset)			Orean	Balance
Deposits- Electricity	2,64,952.00 Dr			2,64,952.00 Di
Deposits- Gas	2,62,952.00 Dr			2,62,952.00 Di
Deposits- Telephone	1,500.00 Dr			1,500.00 Di
Loans & Advances (Asset)	500.00 Dr			500.00 Di
Advance to Staff	71,980.00 Dr	3,91,001.00	4,19,929.00	43,052.00 Dr
Advance for Expenses to Staff	30,000.00 Dr	2,91,377.00	3,20,305.00	1,072.00 Dr
Advance to Supplier Advance to Supplier	30,000.00 Dr	2,91,377.00	3,20,305.00	
	41,980.00 Dr	99,624.00	99,624.00	
	41,980.00 Dr	99,624.00	99,624.00	1000.00
Cash-in-hand	11,092.00 Dr	54,44,316.50	54,47,373.50	1,00,000
Cash In Hand Revenue Stamp	11,092.00 Dr	54,43,600.50	54,46,657.50	8,035.00 Dr
		716.00	716.00	0,033.00 DF
Bank Accounts Axis SB A/c No.31194	2,80,570.07 Dr	9,10,82,366.60		
	1,35,781.69 Dr	7,76,68,359.85	9,05,63,145.55	7,99,791.12 Dr
UCO SB A/c No.10846	9,730.34 Dr	1,33,92,282.75	7,71,67,441.80	6,36,699.74 Dr
Union Bank A/c No.33743	62,944.00 Dr	3,570.00	1,33,95,703.75	6,309.34 Dr
' Union Bank of India A/c No.32629	21,700.00 Dr	654.00		66,514.00 Dr
Union Bank of India A/c No.34710- PM YUVA	41,506.00 Dr	1,249.00		22,354.00 Dr
Union Bank of India - SB A/c No 36756 - IEEE	8,908.04 Dr	16,251.00		42,755.00 Dr
Fees Receivable	2,48,26,293.75 Dr		0.40.50.555	25,159.04 Dr
Fees Receivable From Samaj Kalyan	1,44,50,339.75 Dr	3,12,15,016.00		3,47,88,732.75 Dr
FY Fees Receivable From Samaj Kalyan	68,37,373.25 Dr	1,98,31,519.50	1,15,47,062.25	2,27,34,797.00 Dr
LY Fees Receivable From Samaj Kalyan	15,08,030.50 Dr	62,65,382.00	48,05,305.25	82,97,450.00 Dr
SY Fees Receivable From Samaj Kalyan	38,02,664.25 Dr	25,10,749.25	16,61,116.75	23,57,663.00 Dr
TY Fees Receivable From Samaj Kalyan	23,02,271.75 Dr	73,70,251.25	31,81,703.50	79,91,212.00 Dr
Fees Receivable From Students		36,85,137.00	18,98,936.75	40,88,472.00 Dr
FY Fees Receivable From Students	1,03,75,954.00 Dr	1,13,83,496.50	97,05,514.75	1,20,53,935.75 Dr
LY Fees Receivable From Students	39,18,516.75 Dr	39,00,228.25	36,75,106.75	41,43,638.25 Dr
SY Fees Receivable From Students	18,93,576.75 Dr	18,98,660.25	19,18,460.50	18,73,776.50 Dr
TY Fees Receivable From Students	26,59,599.25 Dr	37,79,505.00	24,35,492.25	40,03,612.00 Dr
Other Current Assets	19,04,261.25 Dr	18,05,103.00	16,76,455.25	20,32,909.00 Dr
Amounts Receivable	4,26,517.00 Dr	5,18,603.33	4,82,179.21	4,62,941.12 Dr
Prepaid Expenses	35,290.00 Dr	99,397.12	89,450.00	45,237.12 Dr
TCS Receivable A/C	3,91,227.00 Dr	4,17,704.00	3,91,227.00	4,17,704.00 Dr
		1,502.21	1,502.21	
DS Receivable		1,237.00	1,237.00	
TDS Receivable		1,237.00	1,237.00	
niversity/ Board Exam Exps Receivable	1,96,518.00 Dr	99,140.00		
NSS Expenses Receivable	36,272.00 Dr		73,516.00	2,22,142.00 Dr
Jniv. Exam Exp. Receivable: 2nd Term Current Yr	36,851.00 Dr	11,820.00	10,000.00	38,092.00 Dr
Univ. Exam Exp. Receivable: Last Yr.	1,23,395.00 Dr	87,320.00	42,833.00	81,338.00 Dr
Grand Total			20,683.00	1,02,712.00 Dr
Grand Total	2,60,77,922.82 Dr	12,87,51,680.43	1 <i>1,82,39,957.26</i> 3	65 89 645 99 Dr





Dr. Milind Khanapurkar Principal harshi Karve Stree Shikshan Sanetha's mmins College of Engineering for Women Hingna, Nagpur-441110.

Branch / Divisions

Group Summary 1-Apr-21 to 31-Mar-22

Particulars	Opening	Transactions		Page 1 Closing	
	Balance	Debit	Credit	Balance	
ITC Claim ITC Claim (CGST)		59,433.00	59,433.00		
ITC Claim (IGST)		25,945.00	25,945.00		
ITC Claim (SGST)		7,543.00	7,543.00		
		25,945.00	25,945.00		
Diploma in Fashion & Garmenting, Nagpur No. 145 M.K.S.S.S.	40 61 00 450 01 0	4,669.00		4,669.00 D	
MKSSS Girls Hostel, Nagpur No.90	49,61,90,459.21 Cr	1,29,47,648.77	4,10,94,554.00		
Nagpur Project, Nagpur No.83	1,58,677.00 Dr	2,99,361.00	4,73,611.00		
Sitabai Nargundkar Nursing College BSC, Nagpur No.86	84,78,095.76 Cr	38,509.00	4,48,597.00	88,88,183.76 Cr	
		91,715.00	89,312.00		
Grand Total	50,45,09,877.97 Cr	1,34,41,335.77	4,21,65,507.00		



Dr. Milind Khanapurkar Principal Maharshi Karve Stree Shikshan Sanetha's Cummins College of Engineering for Women Hingna, Nagpur-441110.



Summary of Fixed Assets as on 31.03.2022

Particulars	Opening Balance (as on 01.04.2021)							
	Grant	Donation in Kind	Specific Donation	Own Funds	Total			
Computer	-	-	14,68,180	97,34,184	1,12,02,364			
Furniture	-	-	-	1,86,22,453	1,86,22,453			
Equipments-Others	-	-	1,91,074	83,34,833	85,25,907			
Equipment-Solar System	-			-				
Library Books		21,549		30,56,979	30,78,528			
Vehicles	-	-	-	7,60,000	7,60,000			
Temporary Shed	-	-	-	-				
Science Equipmennts		32,000	26,72,118	1,06,54,005	1,33,58,123			
Machinery	-	-	-	3,58,631	3,58,631			
Tools & Implements		-	-	24,35,790	24,35,790			
Furnance		-	-	-				
Electrical Fittings		-	-	46,82,379	46,82,379			
Intangible Assets		-	-	-				
Work in Progress	-	-	-	1,00,185	1,00,185			
Total	-	53,549	43,31,372	5,87,39,439	6,31,24,360			

Particulars		Additions duri	ng the year (Upt	o 31.03.2022)	
4	Grant	Donation in Kind	Specific Donation	Own Funds	Total
Computer	-	-	2,27,888	27,100	2,54,988
Furniture		_	-	-	-
Equipments-Others	-	3,500	1,99,248	2,14,725	4,17,473
Equipment-Solar System	-	-	-	-	-
Library Books	-	20,215	-	37,670	57,885
Vehicles	-	-		-	-
Temporary Shed	-	-	-		-
Science Equipmennts	-	-	-		-
Machinery	-	· ·	-	-	-
Tools & Implements	-	-	-	-	-
Furnance	-	-	-		-
Electrical Fittings	1	-	-	-	-
Intangible Assets	-	-	-		-
Work in Progress	-	-	-	44,040	44,040
Total	-	23,715	4,27,136	3,23,535	7,74,386

Particulars		Written off dur	ng the year (upt	o 31.03.2022)	
	Grant	Donation in Kind	Specific Donation	Own Funds	Total
Computer	-	-	-	-	-
Furniture	-		-	-	-
Equipments-Others	-		-		-
Equipment-Solar System	-		-	-	-
Library Books	-		-		
Vehicles	-		-		
Temporary Shed	-	-	-	-	-
Science Equipmennts	-	-	-	-	-
Machinery	-	-	-	-	-
Tools & Implements	-	-	-	-	74
Furnance	-	-	-	-	-
Electrical Fittings	-	-	-	-	-
Intangible Assets	-		-	-	-
Work in Progress	-	-	-	25,195	25,195
Total		-	mmins-0	25,195	25,195





Dr. Milind Khanapurkar Principal

Particulars		Closing B	salance as on 31.	03.2022	
	Grant	Donation in Kind	Specific Donation	Own Funds	Total
Computer	-	-	16,96,068	97,61,284	1,14,57,352
Furniture	-	-	-	1,86,22,453	1,86,22,453
Equipments-Others	-	3,500	3,90,322	85,49,558	89,43,380
Equipment-Solar System	-	-	-	-	
Library Books	-	41,764	-	30,94,649	31,36,413
Vehicles	-			7,60,000	7,60,000
Temporary Shed	-	-	-	-	-
Science Equipmennts	-	32,000	26,72,118	1,06,54,005	1,33,58,123
Machinery	-	-	-	3,58,631	3,58,631
Tools & Implements	-		-	24,35,790	24,35,790
Furnance	-	-	-	-	
Electrical Fittings				46,82,379	46,82,379
Intangible Assets	-	-	-		
Work in Progress	-	-	-	1,19,030	1,19,030
Total	-	77,264	47,58,508	5,90,37,779	6,38,73,551



Dr. Milind Khanapurkar Principal Maharshi Karve Stree Shikshan Sanetha's Cummins College of Engineering for Women Hingna, Nagpur-441110.



Depreciation Fund as on 31.03.2022

Particulars		Opening Ba	alance (as on 0	1.04.2021)	
	Grant	Donation in Kind	Specific Donation	Own Funds	Total
Computer	-	-	14,38,444	97,33,484	1,11,71,928
Furniture	-	-	-	95,46,223	95,46,223
Equipments-Others	-	-	38,214	44,71,607	45,09,821
Equipment-Solar System	-	-	-	-	-
Library Books	-	19,521	-	29,54,335	29,73,856
Vehicles	-	-	-	4,18,000	4,18,000
Temporary Shed	-	-	-	-	-
Science Equipmennts	-	21,200	5,31,202	1,01,68,696	1,07,21,098
Machinery	-	-	-	2,86,905	2,86,905
Tools & Implements	-	-	-	24,35,790	24,35,790
Furnance		-	-	-	-
Electrical Fittings	-	-	-	46,82,379	46,82,379
Intangible Assets	-	-	-	-	
Work in Progress	-	-	-	-	-
Total	-	40,721	20,07,860	4,46,97,419	4,67,46,000

Particulars		Additions duri	ng the year (up	to 31.03.2022)	
	Grant	Donation in Kind	Specific Donation	Own Funds	Total
Computer	-		1,20,891	11,540	1,32,431
Furniture	-	-	-	14,31,283	14,31,283
Equipments-Others	-	350	39,032	6,57,870	6,97,252
Equipment-Solar System	-	-	-	-	-
Library Books	-	5,223	-	59,828	65,051
Vehicles	-	-	-	38,000	38,000
Temporary Shed	-	-	-	-	-
Science Equipmennts	-	3,200	2,67,212	83,311	3,53,723
Machinery	4-		-	35,863	35,863
Tools & Implements	-	-	-	-	
Furnance	-	-	-	-	
Electrical Fittings	-	-	-	-	
Intangible Assets	-	-	-	-	-
Work in Progress	-	-	-	-	-
Total	-	8,773	4,27,135	23,17,695	27,53,603

Particulars	Additions durin Grant	Donation	Specific	Own Funds	Total
	orun.	in Kind	Donation		
Computer	5-12	-	-	-	
Furniture	-	-	-	-	
Equipments-Others	-	-	-	-	
Equipment-Solar System	-	-		-	
Library Books	-	-	-	-	
Vehicles	-	-	-	-	
Temporary Shed	-	-	-	-	
Science Equipmennts	-	-	-	-	
Machinery	-	-	-	-	





Dr. Milind Khanapurkar Principal Maharshi Karve Stree Shikshan Sanetha's Cummins College of Engineering for Women Hingna, Nagpur-441110.

Total	-	-	-	-	
Work in Progress	-	-	-	-	-
Intangible Assets	-	-	-	-	-
Electrical Fittings	-	-	-	-	-
Furnance	-	-	-	-	-
Tools & Implements	-	-	-	-	-

Particulars		Written off duri	ng the year (up	oto 31.03.2022)	
	Grant	Donation in Kind	Specific Donation	Own Funds	Total
Computer	-	-	-	-	
Furniture	-	-	-	-	
Equipments-Others	-	-	-		
Equipment-Solar System	-	-	_	-	
Library Books	-	_	_		
Vehicles	-	-	-	-	
Temporary Shed	-	-	-	-	
Science Equipmennts	-	-	-	-	
Machinery	-	-	-	-	
Tools & Implements	1-	-	-	-	
Furnance	-	-	-	-	
Electrical Fittings	-	-	-	-	
Intangible Assets	-	-	-	-	
Work in Progress	-	-	-	-	
Total	-	-	-	-	


Particulars		Closing B	alance as on 3°	1.03.2022	
	Grant	Donation in Kind	Specific Donation	Own Funds	Total
Computer	-	-	15,59,335	97,45,024	1,13,04,359
Furniture	-	-	-	1,09,77,506	1,09,77,506
Equipments-Others	-	350	77,247	51,29,477	52,07,073
Equipment-Solar System	-	-	-	-	-
Library Books	-	24,744	-	30,14,163	30,38,907
Vehicles	-	_	_	4,56,000	4,56,000
Temporary Shed	-	-	-	-	-
Science Equipmennts	-	24,400	7,98,414	1,02,52,007	1,10,74,821
Machinery	-	-	-	3,22,768	3,22,768
Tools & Implements		-	-	24,35,790	24,35,790
Furnance	-	-	-	-	
Electrical Fittings	-	-	-	46,82,379	46,82,379
Intangible Assets	-	-	-	-	-
Work in Progress	-	-	-	-	-
Total	-	49,494	24,34,996	4,70,15,113	4,94,99,603





Dr. Milind Khanapurkar
Principal
Maharshi Karve Stree Shikshan Sanetha's
Curnmins College of Engineering for Women
Hingna, Nagpur-441110.

		AMOUNT (RS.)	AMOUNT (RS.)	PAYMENTS	SCH	AMOUNT (RS.)	AMOUNT (RS.)
Opening Balances	A		291,662	Fixed Assets	I		750,67
ees	В		18,046,819	Establishment Expenses	3		65,640,448
Grants	С		32,325	Educational Expenses	к		4,405,982
ncome From Other Sources	D		-17,768	Advances	L		391,001
nterest on Saving Bank			41,165	Deposit Refunded	F		47,000
1.K.S.S.S HO : eccived during the year		41087726.00		Indirect Payments	G		6,378,273
aid during the year IKSSS Nagpur Prakalp:		12933063.56	28,154,662	Provision for Expenses Paid			3377733
eceived during the year aid during the year		374876.00 23373.00	351,503	Grants	С		
IKSSS Girls Hostel: eceived during the year aid during the year		453611.00 3000.00	450,611	Fee Receivable(Students)			118502
itabai B.Sc Nursing eceived during the year aid during the year		89312.00 89312.00	0			,	
dvances	L		361,957				
onations	E		6,068,747				
eposit Received	F		533,997				
ndirect Receipts	G		9,168,030				
ee Receivable(SK)			11,240,934				
ee Receivable(Students)				Closing Balance	A		807,826



0 9 JUN 2022

(Principal)

MKSSS's, Cummins College of Engg. for Women
Hingna, Nagpur-441110

Dr. B. P. Joshi



For G. D. Apte & Co. Chartered Accountants Firm Reg. No. 1005 514

S. S. Peshwe Partner Membership No. 121546 Dr. Milind Khanapurkar Principal Maharshi Karve Stree Shikshan Sanetha's Cummins College of Engineering for Women Hingna, Nagpur-441110.

UDIN - 22121546ALDVAS 7016

SCHEDULES TO AND FORMING PART OF STATEMENT OF RECEIPTS & PAYMENTS FOR THE YEAR ENDED ON 31st MARCH 2022

Schedule A: Opening Balances

Particulars	Opening Balance Amount (Rs.)	Closing Balance Amount (Rs.)
A)Cash in Hand	11092.00	8035.00
C) <u>Bank Balances :</u> Axis SB A/c No.31194	135781.69	636699.74
UCO SB A/c No.10846	9730.34	6309.34
Union Bank A/c No.33743	62944.00	66514.00
Union Bank of India A/c No.32629	21700.00	22354.00
Union Bank of India A/c No.34710- PM YUVA	41506.00	42755.00
Union Bank of India - SB A/c No 36756 - IEEE	8908.04	25159.04
TOTAL Rs.	291,662.07	807,826.12

Schedule B : Fees

Particulars	Amount (Rs.)
Fees	18209008.40
SUB-TOTAL	18,209,008.40
Less : Fees refunded to students Less : Fees refunded to Samaj Kalyan	162189.00
SUB-TOTAL	162,189.00
TOTAL Rs.	18,046,819.40

Schedule C: Grant Received

	Particulars	Amount (Rs.)
Salary Grant		
Non Salary Grant		
Any other Grant:		
Recurring Grant		35565.00
Non Recurring Grant		
	SUB-TOTAL	35,565.00
Less : Grant Refunded	Summins Colle	
	TOTAL Rs.	32,325.00

vemow 103

Schedule D: Income from Other Sources

Particulars	Amount (Rs.)
Admission Cancellation Charged Received	4000.00
Exam Form Processing Fees Received	525.00
Library Book Fine	130.00
Misc. Receipts	39349.00
Rounding Off A/c	-1.50
Sale of Admission Form	18000.00 Cr
Notice Pay Received	-79770.00
TOTAL Rs.	(17,767.50)

Schedule E : Donations (Received from Samstha)

Partio	culars	Amount (Rs.)
Specific Donations		
Recurring		895544.00
Non Recurring Bhaubij Donation Received		4537076.00
		528,000
Interest on Endowment		108127.00
Donation in Kind		
Recurring		
Non Recurring		
TOTA	I Bo	0.000.7.17
TOTA	L No.	6,068,747

Schedule F : Deposit

Particulars	Receipts Amount (Rs.)	Payments / Refund Amount (Rs.)
I) Deposit from Students Caution Money Deposit Library Deposit	296000.00 99000.00	14000.00 33000.00
Sub-Total	395,000	47,000
II) Deposit from others Deposits Electricity Secuirty Deposit From Suppliers	138997.00	
Sub-Total	138,997	
TOTAL Rs.	533,997	47,000







Schedule G: Indirect Receipts & Payments

Particulars	Receipts Amount (Rs.)	Payments Amount (Rs.)
National Workshop	12540	
House Rent Recovery	7875.00	
Mediclaira	95480.00	95480.00
Other Deduction	20702.00	
Profession Tax	136700.00	148100.00
Provident Fund - Employee's Contri	532800.00	648000.00
Amounts Payable	3823307.00	306313.00
Fee Refundable	435342.25	
Prepaid Fees	45864.00	
Staff Contingency Fund		4110.00
Prepaid Expenses		261334.00
Exam Fees Payable	1966608.00	
Salary Payable	947805.00	
CGST	8144.00	129200.00
SGST	8144.00	129200.00
IGST		9864.00
TDS on Contractor	89601.00	103050.00
TDS on Professional Fees	132016.00	147157.00
TDS on Salary	761769.00	761769.00
Registration Fee	34250.00	206053.00
TCS Receivable A/C		1383.21
TDS Receivable		119.00
NSS Expenses Receivable	1700.00	. 4276.00
Univ. Exam Exp. Receivable: 2nd Term Current Yr	42833.00	87320.00
Amounts Receivable	64150.00	12000.00
Alumnae Association	400.00	
TOTAL Rs.	9,168,030.25	6,378,273.21








Schedule H: Assets Written off

Particulars	Amount (Rs.)
TOTAL Rs.	



Dr. Milind Khanapurkar Principal Maharshi Karve Stres Shikshan Sanetha's Cummins College of Engineering for Women Hingna, Nappur-441110.



SCHEDULES TO AND FORMING PART OF STATEMENT OF RECEIPTS & PAYMENTS FOR THE YEAR ENDED ON 31st MARCH 2022

Schedule I: Fixed Assets

Particulars	Amount Rs.	Amount Rs.
Computers		
Computer	27100.00	
Networking Equipments	4299.00	
		31,399.00
Furniture & Fixtures		
Furniture, Fixture & Dead stock		
Equipments 5		
Office/Others Equipments	210,426.00	7
Net Working Project Equipments (SD)	199,248.00	
Office / Other Computers (SD)	227,888.00	
Equipment -Specific Donation		637,562.00
Work In Progress	44,040.00	44,040.00
Library Books		
	37,670.00	37,670.00
Total Rs.		750,671.00

Schedule J : Establishment Expenses

I: Salaries

Particulars	Amount Rs.
Salary Administration	4930934.00
Salary Administration (Technical)	3616106.00
Salary Teaching	18268510.00
Encashment of Leave Paid	26485.00
Gratuity Contribution Paid	1842748.00
Mediclaim Policy	392644.00
P.F.Administration Charges	17700.00
P.F.Administrative Charges	6975.00
P.F.EDLI Contribution	24675.00
PF Employer Contribution	592200.00
Staff Improvement/ Welfare Expenses	. 13615.00
Sub-Total Rs.	29,732,592.00



New Managing Ranging R

Dr. Milind Khanapurkar Principal Maharshi Karve Stres Shikshan Sanetha's Cummins College of Engineering for Women Histona, Nagur-41110. II - Establishment Expenses

Particulars	Amount Rs.
Affiliation Fee Paid	20000.00
Admission Campaign	3936457.00
Advertiesment Expenses	59094.00
Bank Charges	10922.55
Electricity Expenses	2020576.79
Entertainment Expenses	62942.00
Function Expenses	47371.00
Ground Maintenance Expenses	843000.00
Houses Keeping Expenses	1233125.00
Infrastructure Facility Expenses	13113500.00
Insurance Expenses	9257.00
Internet Expenses	317704.00
Management Expenses	3924580.00
Microsoft License Fee - Expenses	268062.00
NAAC Expenses	0.00
News Papers & Periodicals Expenses	7570.00
Office Expenses	93067.50
Postage Expenses	3425.00
Professional Charges Paid	1180.00
Professional Membership Expenses	4897.00
Rates/Taxes/Cesses Paid	1392446.00
Sanitation Expenses	692000.00
Security Expenses	1647507.00
Seminar Expenses	20232.00
Software Expenses	496474.00
Subscription for Journal	26093.00
Telephone Expenses	4707.00
Wastage Management Expenses	421500.00
Printing Expenses	437882.00
Stationary Expenses	78585.00
Keroxing Expenses	
Bus Transport Charges Paid	12123.00
Conveyance Expenses	320002.00
Fransport & Octroi Expenses	77037.00
Fravelling Expneses	2800.00
	280474.00
Sub-Total Rs.	31,886,592.84





Dr. Milind Khanapurkar Principal Maharshi Karve Stree Shikshan Sanetha' Cummins Collego of Engineering for Womer Hingna, Nagpur-41110.

III - Establishment Expenses

Particulars	Amount Rs.
Sub-Total Rs.	

IV - Repairs And Maintenance

Particulars	Amount Rs.
Equipment AMC Expenses	56532.00
R & M - Building	1384000.00
R & M - Computer	326456.00
R & M - Electrical	692000.00
R & M - Equipment	
R & M - Furniture & Fixture	95863.00
R & M - Others	745913.00
R & M - Vehicle	171181.00
Software AMC Expenses	492383.00
Contrare Airio Experises	56935.00
Sub-Total Rs.	4,021,263.00
Total (I+II+III+IV)	65,640,447.84

Schedules K : Educational Expenses

Particulars	Amount Rs.
Library Expenses	12320.00
Training & Placement Expenses	64933.00
Workshop Expenses	960.00
Admission Processing Fee Expenses	113792.00
Education Fair Expenses	1011600.00
Placement Expenses	473299.00
Scholarship to Students	1447435.00
Student Activity Expenses	66393.00
Student Facility Expenses	848600.00
Honorarium Paid	366650.00
Total Rs.	4,405,982.00

Schedules L : Advances

Particulars	Receipts Payments	
	Amount Rs.	Amount Rs.
Advance for Expenses to Staff	262332.51	291377.00
Diwali Adv		201077.00
Advance to Suppliers College	99624.00	99624.00
Total Rs.	361,956.51	391,001.00



Nagona Managona

Dr. Milind Khanapurkar
Principal
Maharshi Karve Stree Shikshan Sanetha's
Cummins College of Engineering for Women
Hingna, Nagpur-441110.

Maharshi Karve Stree Shikshan Samstha's



Cummins College of Engineering for Women

Sharpening Engineering Acumen with a difference NAAC Accredited



Approved by AICTE, New Delhi & DTE, Mumbai Affiliated to Rashtrasant Tukadoji Maharaj Nagpur University


Academic Year

2020-21

Audited Statement of Accounts

Highlighting Financial Support to Teachers

Tel. No.: 9657667030 E-mail: office@cumminscollege.edu.in,
website: www.cumminscollege.edu.in









FORM A-1

Audit report for Fee proposal submitted to FEES REGULATING AUTHORITY, MAHARASHTRA

- I/We have examined the balance sheet as on, 31/03/2021 and the Income and expenditure
 account for the period beginning from 01/04/2020 to ending on 31/03/2021, attached herewith,
 of M.K.S.S.S's Cummins College of Engineering for Women, Nagpur, Bachelor of Engineering
 course at which fees proposal is submitted), Maharshi Karve Stree Shikshan Samstha's Cummins
 College of Engineering for Women, Mouje Sukli (Gupchup), Tah: Hingna, Dist Nagpur 441110.
- 2. We certify that the balance sheet and the income and expenditure account are in agreement with the books of accounts.
- We confirm that the mercantile method of accounting is followed while preparing books of accounts and preparing income and expenditure account and balance sheet of the course as at 31st March, 2021.
- 4.
- A. We have obtained all the information and explanations which, to the best of our knowledge and belief, were necessary for the purpose of the audit.
- B. In our opinion, proper books of accounts have been kept by the institute so far as appears from our examination of the books.
- C. In our opinion and to the best of our information and according to the explanations given to us, the said accounts, read with notes thereon, if any, give a true and fair view:
 - a. In the case of the balance sheet, of the state of the affairs of the course as at 31st March 2021.

And

- b. In the case of the income and expenditure account of the deficit of the course for the year ended on that date subject to depreciation as debited to Income & Expenditure account and as required by FRA norms at point 10 of FORM NO. A-2.
- 5. The statement of particulars required to be furnished to FRA relating to the course for which fees proposal is submitted annexed herewith as Form No.A-2.

Mumbai Office: Windsor, Office No. 604, 6th Floor, CST Road, Kalina, Santacruz (East)

Mumbai – 400 098. Phone: +91 22 4922 0555; Fax: +91 22 4922 0505; Email: audit@gdaca.com

Pune Office: GDA House, Plot No. 85, Right Γ^Δ...Pune 411 038. Phone: +91 20 2528 0081 Fax



Dr. Milind Khanapurkar Principal Maharshi Karve Stree Shikshan Sanetha's Cummins College of Engineering for Women Minera Nanguré 41110.



6. In our opinion and the best of our information and according to explanations given to us, the particulars given in the said Form No.A-2 are true and correct.

For G. D. Apte & Co. Chartered Accountants Firm Registration No. 100515W

(Saurabh Peshwe)

Partner

Mem No.: 121546

UDIN: 21121546AAAALG9779

Place: Pune.

Date: 4.9.2021



Form No. A-2

Forming part of audit report under Form No. A-1

- 1. Code of the institute for which the fees proposal is submitted: EN4304
- 2. Name of the institution Cummins College of Engineering for Women, Nagpur
- 3. Correspondence of address of the institution: Maharshi Karve Stree Shikshan Samstha's Cummins College of Engineering for Women, Mouje Sukli (Gupchup), Tah: Hingna, Dist: Nagpur 441110
- 4. Location address of the college where the course is carried on: Maharshi Karve Stree Shikshan Samstha's Cummins College of Engineering for Women, Mouje Sukli (Gupchup), Tah: Hingna, Dist: Nagpur 441110
- 5. Academic year for which the fees proposal is submitted from 2022- 2023.
- 6. Relevant financial year 01.04.2020 TO 31.03.2021
- 7. Break of the annual salary expenditure into:

Particular	Rs.
Teaching salary	1,71,75,499
Arrears of Teaching Salary for earlier financial years	-
Non – Teaching Salary	1,00,63,040
Arrears of Non-Teaching salary for earlier financial years	-
Visiting and Guest lecture remuneration	9,27,155

8. Mode of payment of salary

Teaching Salary As mentioned above	1,71,75,499
Paid by Bank Transfer during the year	1,51,53,810
Paid by account payee cross cheque	23,965
Paid in Cash	-
Provision at the end of the financial year	19,97,724

8.1

Non – Teaching Salary as mentioned above	1,00,63,040
Paid by Bank Transfer during the year	89,56,472
Paid by Account Payee cross cheque	24,469
Paid in cash	
Provision at the end of the Financial Year	10,82,099

8,2

Visiting and Guest Lecture Salary as mentioned above	9,27,155
Paid by Bank Transfer during the year	8,91,741
Paid by Account payee cross cheque	24,814
Paid in Cash	10,600
Provision at the end of the Financial Year	-

Mumbai Office: Windsor, Office No. 604, 6th Floor, CST Road, Kalina, Santacruz (East)

Mumbai – 400 098. Phone: +91 22 4922 0555; Fax: +91 22 4922 0505; Email: audit@gdaca.com

Pune Office: GDA House, Plot No. 85, Right Bhusa Pune 411 038. Phone: +91 20 2528 0081 Fax: +91







9. Teaching Staff and Status of their approval form the University/Council as upto the end of the relating Financial Year.

Total No. of Teaching Staff of which salary reflected in the I&E Account for the related financial year	33
Approved teaching Staff	18
Unapproved Teaching Staff	15

10. Depreciation of computation as per Fees Regulating Authority Norms:

Rate of Depreciation for the Financial year 2020-21

Computer	25%
Books	25%
Plant & Machinery (Definition as per Income Tax Act, 1969)	15%
Furniture & Fixtures (Definition as per Income Tax Act, 1969)	15%

Depreciation computation as per FRA

Particular	Opening Balance	Additions	Deletions/S ales	Depreciation for the Year	Closing Balance (WDV)
Computer	21,23,870	0.00	0.00	5,30,968	15,92,902
Books	3,78,239	25,742	0.00	97,778	3,06,203
Furniture	1,07,75,421	0.00	0.00	16,16,313	91,59,108
Machinery	1,01,77,159	8,71,052	0.00	15,92,274	94,55,937
Total	2,34,54,689	8,96,794	0.00	38,37,333.00	2,05,14,150

11. Capital expenditure and deferred revenue expenditure debited to Income and Expenditure account.

Expenditure Head	Nature of Expenditure (mention details	Amount Rs.
0	0	. 0

12. Break of the University/Council/Approval authority affiliation fee

Amount of Affiliation fee as per I&E account	Rs.20000.00
Name of the university/Council/Approval Authority	Rashtrasant Tukadoji Maharaj Nagpur University
No. of Years for which the affiliation Fee paid	1 year
Amount of prepaid Affiliation fee i.e. fees paid for Subsequent years.	0

Mumbai Office: Windsor, Office No. 604, 6th Floor, CST Road, Kalina, Santacruz (East)

Mumbai – 400 098. Phone: +91 22 4922 0555; Fax: +91 22 4922 0505; Email: audit@gdaca.com

Pune Office: GDA House, Plot No. 85, Right Bhusari (Pune 411 038. Phone: +91 20 2528 0081 Fax: +91 20



Dr. Millind Khanapurkar
Principal
Maharshi Karve Stree Shikshan Sanetha's
Cummins College of Engineering for Women
Winnen Namur-44110.



13. Sanctioned strength of the students by the approval authority. Please note that the information is required not of the actual no. of students who have taken admission but sanction strength (Please mentioned branch wise details within the course).

Name of the course /Branch	Sanctioned No. of students for the Academic year 2020-21	Additional permitted for academic year 2021-22	Sanctioned No. of students for Academic year 2021-22
BE Computer	60	0	60
Engineering			
BE Mechanical	60	0	60
Engineering			
BE Electronics &	60	0	60
Telecommunication	1		







Nagpur

Balance Sheet 1-Apr-20 to 31-Mar-21

	. 04	Max Of	Assets	as at 31	-Mar-21
Liabilities	as at 31-	Mar-21	ASSELS		0.04.04.050.07
Capital Account Depreciation Fund Non Current Liabilities Loans (Liability)	4,67,46,000.00 23,36,339.00	1,90,82,339.00	Fixed Assets Fixed Assets-DIK Fixed Assets-Own Fixed Assets-SD Work in Progress	53,549.00 5,86,39,253.97 43,31,372.00 1,00,185.00	6,31,24,359.97
Current Liabilities Duties & Taxes Deposits From Others Deposits From Students Indirect Receipts & Payments Other Current Liabilities Recurring Grants Unutilised Schoarships & Freeships University / Board Payments Salary Payable Specific Donation Unutilised-Non Recurring Specific Donation Unutilised-Recurring	68,829.00 6,150.00 16,84,699.00 61,800.00 57,01,246.15 71,540.04 53,988.00 6,681.00 1,73,929.00 5,45,093.00 97,810.00	84,71,765.19	Current Assets Deposits (Asset) Loans & Advances (Asset) Cash-in-hand Bank Accounts Fees Receivable Other Current Assets University/ Board Exam Exps Receivable	2,64,952.00 71,980.00 11,092.00 2,80,570.07 2,48,26,293.75 4,26,517.00 1,96,518.00	2,60,77,922.82
Branch / Divisions M.K.S.S.S. MKSSS Girls Hostel, Nagpur No.90 Nagpur Project, Nagpur No.83 Excess of expenditure over income	49,61,90,459.21 (-)1,58,677.00 84,78,095.76 (-)44,91,64,750.44	50,45,09,877.9			
Opening Balance Current Period Total	(-)2,36,96,948.93	8,92,02,282.7	9 Total		8,92,02,282.7

4/9/21

Dr. B. P. Joshi (Principal)

MKSSS's, Commins College of Engg. for Women Hingna, Nagpur-441110

college of Engineering Hingna,

For G. D. Apte & Co. Chartered Accountants Firm Reg. No. 100515W

S. 3. Peshwe Partner Membership No. 121546

UDIN: 2112154CAAAALG9779

NLCc= 0.297V.

1610

ideot. #1 日 /#1 i ac, (consti pos (il of pget loss Rel /maner) / 田路

The same of the sa

The second secon

Parkins Westbacking the 121546



ELLEUTURA VAZITALENE : COLOGA

Capital Account Group Summary

For 31-Mar-21

		Page 1
Particulars	Closing Balance	
Faiticulais	Debit	Credit
Depreciation Fund		4,67,46,000.00
Depreciation Fund on DIK		40,721.00
		4,46,97,418.00
Depreciation Fund on Own Asset Depreciation Fund Specific Donation		20,07,861.00
Non Current Liabilities		23,36,339.00
Non Recurring DIK Utilised		12,828.00
Non Recurring DIK Utilised Non Recurring Specific Donation Utilised		23,23,511.00
Grand Total		4,90,82,339.00







Nagpur

Current Liabilities

Group Summary 1-Apr-20 to 31-Mar-21

	Page 1
Particulars	Closing Balance
1 41 (10 41 41 5	Debit Credit
Duties & Taxes	68,829.00
GST	6,978.00
TDS	61,851.00
Deposits From Others	6,150.00
Secuirty Deposit From Suppliers	6,150.00
Deposits From Students	16,84,699.00
Caution Money Deposit	16,08,000.00
Library Deposit	76,699.00
Indirect Receipts & Payments	61,800.00
College Events / Workshops	
Salary Deductions	61,800.00
Other Current Liabilities	57,01,246.15
Alumnae Association	200.00
Amounts Payable	3,69,627.00
Fee Refundable	14,19,550.65
Prepaid Fees	1,09,702.50
Provision For Expenses	35,22,520.00
Staff Contingency Fund	2,79,646.00
Recurring Grants Unutilised	71,540.04
Other Grants-Recurring Unutilised	71,540.04
Schoarships & Freeships	53,988.00
Other Schoarships	F2 000 00
Interest on Endownment Scholarship	53,988.00
University / Board Payments	6,681.00
Exam Fees Payable	6,681.00
Salary Payable	1,73,929.00
Specific Donation Unutilised-Non Recurring	5,45,093.00
Specific Donation Unutilised-Recurring	97,810.00
Grand Total	84,71,765.19

Dr. Milind Khanapurkar Principal Maharshi Karve Stres Shikshan Sanetha's Cummins College of Engineering for Women Hingna, Nappur-441110.





Branch / Divisions

Particulars	Closing Balance		
	Debit	Credit	
ITC Claim			
M.K.S.S.S. MKSSS Girls Hostel, Nagpur No.90	1,58,677.00	49,61,90,459.21	
		10,01,00,400.21	
Nagpur Project, Nagpur No.83	,,,,,,,,,,,	84,78,095.76	
Grand Total	1,58,677.00	50,46,68,554.97	







Fixed Assets

		Page 1
Particulars	Closing Ba	lance
	Debit	Credit
Fixed Assets-DIK	53,549.00	
Equipment - DIK	32,000.00	*
Library Books -DIK	21,549.00	
Fixed Assets-Own	5,86,39,253.97	
Computers-Own	97,34,183.50	
Equipment -Own	2,64,65,637.88	
Library Books -Own	30,56,979.00	
Furniture & Fixtures (Own)	1,86,22,453.59	
Vehicles (Own)	7,60,000.00	
Fixed Assets-SD	43,31,372.00	
Computers-Specific Donation	14,68,180.00	
Equipment -Specific Donation	28,63,192.00	
Work in Progress	1,00,185.00	
Grand Total	6,31,24,359.97	








Current Assets

-				
\mathbf{L}	2	~	0	
	a	u	\Box	

Particulars	Page 1	
Particulars	Closing Balance	
	Debit	Credit
Deposits (Asset)	2,64,952.00	
Deposits- Electricity	2,62,952.00	
Deposits- Gas	1,500.00	
Deposits- Telephone	500.00	
Loans & Advances (Asset)	71,980.00	
Advance to Staff	30,000.00	
Advance to Supplier	41,980.00	
Cash-in-hand	11,092.00	
Cash In Hand	11,092.00	
Bank Accounts	2,80,570.07	
Axis SB A/c No.31194	1,35,781.69	
UCO SB A/c No.10846	9,730.34	
Union Bank A/c No.33743	62,944.00	
Union Bank of India A/c No.32629	21,700.00	
Union Bank of India A/c No.34710- PM YUVA	41,506.00	
Union Bank of India - SB A/c No 36756 - IEEE	8,908.04	
Fees Receivable	2,48,26,293.75	
Fees Receivable From Samaj Kalyan	1,44,50,339.75	
Fees Receivable From Students	1,03,75,954.00	
Other Current Assets	4,26,517.00	
Amounts Receivable	35,290.00	
Prepaid Expenses	3,91,227.00	
TDS Receivable		
Jniversity/ Board Exam Exps Receivable	1,96,518.00	
NSS Expenses Receivable	36,272.00	
Univ. Exam Exp. Receivable: 2nd Term Current Yr	36,851.00	
Univ. Exam Exp. Receivable: Last Yr.	1,23,395.00	
Grand Total	2,60,77,922.82	







Nagpur

Income and Expenditure Statement

1-Apr-20 to 31-Mar-21

Particulars	1-Apr-20 to	31-Mar-21	Particulars	1-Apr-20 to 31-Mar-21	
Direct Expenses		3,46,82,026.26	Direct Incomes		3,90,03,354.50
Educational Expenses	36,34,736.00		Fees	3,90,03,354.50	
Other Direct Expenses	24,65,914.26				
Salaries & Wages	2,85,81,376.00		Indirect Incomes		92,977.50
ů.			Other Income	78,377.50	13 mm (124 1 to 1 t
Indirect Expenses		2,81,11,254.67	Sale of Admission Form	14,600.00	
Establishment Expenses	2,53,06,084.67				
Amounts Written Off	90,000.00		Excess of expenditure over income		2,36,96,948.93
Depreciation Account	27,15,170.00				
Total		6,27,93,280.93	Total		6,27,93,280.93

4/9/21

Dr. B. P. Joshi (Principal)

MKSSS's, Commins College of Engg. for Women Hingna, Nagpur-441110

> Dr. Milind Khanapurkar Principal

Principal
Principal
Maharshi Karve Stree Shikshan Sanetha's
Cummins College of Engineering for Women
Hingna, Nagpur-441110.



Hingna. Nagpur

> For G. D. Apte & Co. Chartered Accountants Firm Reg. No. 100515W


S. S. Peshwe Partner Membership No. 121546

UDIN: 21121546AAAALG9779

Direct Expenses
Group Summary 1-Apr-20 to 31-Mar-21

	Pag
Particulars	Closing Balance
	Debit Credit
Educational Expenses	36,34,736.00
Departmental Expenses	27,641.00
Electronics Lab. Expenses	18,700.00
Training & Placement Expenses	2,945.00
Workshop Expenses	5,996.00
Direct Expenses For Students	26,55,540.00
Admission Processing Fee Expenses	58,500.00
Educational Tours Expenses	8,640.00
Education Fair Expenses	6,48,000.00
E Learning Agunation Expenses	14,00,400.00
Student Activity Expenses	3,60,000.00
Student Facility Expenses	1,80,000.00
Professional Charges	9,27,155.00
Honorarium Paid	9,27,155.00
University / Board Related	24,400.00
Affiliation Fee Paid	20,000.00
Registration Fee	4,400.00
Other Direct Expenses	24,65,914.26
Admission Campaign	21,30,576.00
Advertiesment Expenses	3,35,338.26
Salaries & Wages	2,85,81,376.00
Non Teaching Admin Salary	57,98,326.00
Non Teaching Admin Salary	57,98,326.00
Non Teaching Technical Salary	42,64,714.00
Non Teaching Technical Salary	42,64,714.00
Teaching Salary	1,71,75,499.00
Teaching Salary	1,71,75,499.00
Encashment of Leave Paid	23,001.00
Gratuity Contribution Paid	3,99,180.00
Mediclaim Policy	2,93,755.00
P.F.Administration Charges	26,850.00
P.F.EDLI Contribution	26,850.00
Provident Fund - Employer's Contribution	5,66,400.00
Staff Improvement/ Welfare Expenses	6,801.00







Grand Total

Indirect Expenses Group Summary

1-Apr-20 to 31-Mar-21

Particulars	Closing Ba	Page 1
1	Debit	Credit
Establishment Expenses	2,53,06,084.67	
Office Expenses	2,17,82,382.67	
Audit Fee	1,40,846.00	
Bank Charges	10,789.46	
Electricity Expenses	16,20,467.21	ž.
Entertainment Expenses	23,978.00	
Events and Workshop Expenses	2,253.00	
Function Expenses		
Ground Maintenance Expenses	6,738.00	
Houses Keeping Expenses	3,60,000.00	
Infrastructure Facility Expenses	9,16,170.00	
Insurance Expenses	1,02,76,050.00	
	1,32,632.00	
Internet Expenses	3,81,601.00	
Management Expenses	49,25,490.00	
Microsoft License Fee - Expenses	99,661.00	
News Papers & Periodicals Expenses	6,360.00	
Office Expenses	20,076.00	
Postage Expenses	3,420.00	
Professional Charges Paid	19,726.00	
Sanitation Expenses	13,84,000.00	
Security Expenses	9,55,425.00	
Seminar Expenses	1,59,828.00	
Subscription for Journal	23,075.00	
Telephone Expenses	7,733.00	
Wastage Management Expenses	2,70,000.00	
Website Development Expenses	36,064.00	
Printing & Stationery	3,46,574.00	
Printing Expenses	2,99,623.00	
Stationary Expenses	42,802.00	
Xeroxing Expenses	4,149.00	
Repairs & Maintenance	19,42,719.00	
Equipment AMC Expenses	79,213.00	W V
R & M - Building	6,92,000.00	
R & M - Computer	91,190.00	
R & M - Equipment	47,981.00	
R & M - Furniture & Fixture	3,46,000.00	
R & M - Others	4,28,508.00	
R & M - Vehicle	2,38,701.00	
Software AMC Expenses		
	19,126.00	
Travelling & Conveyance	3,00,809.00	
Bus Transport Charges Paid	61,300.00	
Conveyance Expenses	49,565.00	
Transport & Octroi Expenses	1,800.00	
Travelling Expneses	1,88,144.00	
Green Iniative Expenses	9,33,600.00	
Amounts Written Off	90,000.00	
Depreciation Account	27,15,170.00	
Grand Total	2,81,11,254.67	







Direct Incomes

Particulars	Page 1 Closing Balance
	Debit Credit
Fees	3,90,03,354.50
FY Fees	1,36,49,334.00
LY Fees	73,10,542.00
SY Fees	1,04,27,941.50
TY Fees	76,15,537.00
Grand Total	3,90,03,354.50







Indirect Incomes

		Page 1	
Particulars	Closing Bala	Closing Balance	
	Debit	Credit	
Other Income	8.50	78,386.00	
Admission Cancellation Charged Received		1,272.00	
Bank Interest Received		33,054.00	
Interest Accrued on MSEB Deposit		12,227.00	
Library Book Fine		7,973.00	
Misc. Receipts		23,860.00	
Rounding Off A/c	8.50	Section 1 Sectio	
Revaluation Fees College Level			
Sale of Admission Form		14,600.00	
Sale of Admission Forms		14,600.00	
Grand Total	8.50	92,986.00	





Name of Unit:

Cummins College Of Engineering for Women, Nagpur

Summary of Fixed Assets as on 31.03.2021

Particulars		Opening I	Balance (as on 01	.04.2020)	
	Grant	Donation	Specific	Own Funds	Total
		in Kind	Donation		
Computer	-	-	14,68,180	97,34,184	1,12,02,364
Furniture	-	-	- 1	1,86,22,453	1,86,22,453
Equipments-Others	-	-	1,91,074	83,29,877	85,20,951
Equipment-Solar System	-	n = 1	-	-	-
Library Books	-	21,549	-	30,31,237	30,52,786
Vehicles	-	-	-	7,60,000	7,60,000
Temporary Shed	-]	-		-	-
Science Equipmennts	-	32,000	18,06,022	1,06,54,005	1,24,92,027
Machinery	-	-	-	3,58,631	3,58,631
Tools & Implements	-	-	-	24,35,790	24,35,790
Furnance	-	-	-]	-	-
Electrical Fittings	- 1	-	=	46,82,379	46,82,379
Intangible Assets	-	-	-	-	-
Work in Progress	-	-	-	1,10,072	1,10,072
Total	-	53,549	34,65,276	5,87,18,628	6,22,37,453

Particulars		Additions dur	ring the year (Upt	to 31.03.2021)	
	Grant	Donation	Specific	Own Funds	Total
		in Kind	Donation		
Computer	-	-	-	, -	
Furniture	-	-	-	-	
Equipments-Others	-	-	-	4,956	4,956
Equipment-Solar System	-	-	-	-	-
Library Books	- \	-	-	25,742	25,742
Vehicles	-	-	-	-	-
Temporary Shed	-)	-	-	-	-
Science Equipmennts	- [-	8,66,096	-	8,66,096
Machinery	-	-	-	-	-
Tools & Implements	-	-]		-	-
Furnance	-	-	-	-	-
Electrical Fittings		-	-	-	-
Intangible Assets	-	-	-	-	1-
Work in Progress	-	-	-		
Total	-	-	8,66,096	30,698	8,96,794



Dr. Milind Khanapurkar Principal Maharshi Karve Stree Shikshan Sanstha's Cummins College of Engineering for Women Hingna, Nagpur-441110.



Particulars	Written off during the year (upto 31.03.2021)							
	Grant	Donation in Kind	Specific Donation	Own Funds	Total			
Computer	-	-	-	-	1			
Furniture	-	-	-	-	-			
Equipments-Others	-	-	-	-	-			
Equipment-Solar System	-		-1		-			
Library Books	-	-	-	-	-			
Vehicles	-	-	~	-				
Temporary Shed	-	-	-	-	-			
Science Equipmennts	-	-	-	-	-			
Machinery	-	-	-	-	-			
Tools & Implements	-		-	-	-			
Furnance	-	-]	-	-	-			
Electrical Fittings	-	-	-1		-			
Intangible Assets	-	-	-	-	-			
Work in Progress	-	-		9,887	9,887			
Total	-	-		9,887	9,887			

Particulars		Closing	Balance as on 31	.03.2021	
	Grant	Donation	Specific	Own Funds	Total
		in Kind	Donation		
Computer	-	-1	14,68,180	97,34,184	1,12,02,364
Furniture		-	-	1,86,22,453	1,86,22,453
Equipments-Others		-	1,91,074	83,34,833	85,25,907
Equipment-Solar System	-	-	-	-	-
Library Books	-	21,549	-	30,56,979	30,78,528
Vehicles	-	_	-	7,60,000	7,60,000
Temporary Shed	-	-	-	-	-
Science Equipmennts	-	32,000	26,72,118	1,06,54,005	1,33,58,123
Machinery	-	-	-	3,58,631	3,58,631
Tools & Implements	-	-	-	24,35,790	24,35,790
Furnance	-			-	-
Electrical Fittings	-	-	- 1	46,82,379	46,82,379
Intangible Assets	2.1	-	-	-	-
Work in Progress	-	-1	-	1,00,185	1,00,185
Total	-	53,549	43,31,372	5,87,39,439	6,31,24,360

Dr. Milind Khanapurkar Principal Maharshi Karve Stree Shikshan Sanetha's Cummins College of Engineering for Women Hingna, Nagpur-441110.





Name of Unit:

Cummins College Of Engineering for Women, Nagpur

Depreciation Fund as on 31.03.2021

Particulars		Opening E	Balance (as on 0	1.04.2020)	
	Grant	Donation	Specific	Own Funds	Total
		in Kind	Donation		
Computer	-	-	11,15,072	95,30,258	1,06,45,330
Furniture	-	-	<u>-</u> .	80,32,621	80,32,621
Equipments-Others	- 1	-	19,107	38,35,209	38,54,316
Equipment-Solar System	-	- 1	-	-	-
Library Books		17,658	-	28,82,105	28,99,763
Vehicles	-	- 1		3,80,000	3,80,000
Temporary Shed	-	-	-	-	-
Science Equipmennts	-	18,000	2,63,990	99,52,845	1,02,34,835
Machinery	- "	×.	Ξ	2,51,042	2,51,042
Tools & Implements	_	-	-	24,35,790	24,35,790
Furnance	. +	*	-	-	-
Electrical Fittings	· -	- 1	-	46,82,379	46,82,379
Intangible Assets	-	-	-	-	-
Work in Progress			-	=	-
Total	-	35,658	13,98,169	4,19,82,249	4,34,16,076

Particulars		Additions duri	ing the year (up	to 31.03.2021)	
	Grant	Donation	Specific	Own Funds	Total
		in Kind	Donation		
Computer	-	-	3,23,372	2,03,226	5,26,598
Furniture	-	-	-	15,13,602	15,13,602
Equipments-Others	-	-	19,107	6,36,398	6,55,505
Equipment-Solar System	-	-	-	-	-
Library Books	-	1,863	- 1	72,230	74,093
Vehicles	-	- 1	-	38,000	38,000
Temporary Shed	-	-	-	-	-
Science Equipmennts	-	3,200	2,67,212	2,15,852	4,86,263
Machinery	-	-	-	35,863	35,863
Tools & Implements	-1	-	~	-	-
Furnance		-	-	-	_
Electrical Fittings		-	:	-	-
Intangible Assets	-	- 1	-	-	-
Work in Progress	_	-	:=	-	
Total	-	5,063	6,09,691	27,15,170	33,29,924







Particulars	Written off during the year (upto 31.03.2021)						
	Grant	Donation in Kind	Specific Donation	Own Funds	Total		
Computer	-	-	-	-	\ \ \ \ \ \ \ \ \ \ \ \ \ \ \ \ \ \ \		
Furniture	-	-	-	1			
Equipments-Others	-	-	-				
Equipment-Solar System	-	- 1	-				
Library Books	-	-	-	1-1			
Vehicles	-	-	-	-1			
Temporary Shed	-	-	-	-			
Science Equipmennts	-	-	- 1	-			
Machinery	-	-	-	-			
Tools & Implements	-	-	-	-			
Furnance	-	-	- '				
Electrical Fittings	- }	-	-	=;			
Intangible Assets	-		-				
Work in Progress		-					
Total	-	-	-	-			

Particulars	Closing Balance as on 31.03.2021							
	Grant	Donation	Specific	Own Funds	Total			
1		in Kind	Donation					
Computer	-	-	14,38,444	97,33,484	1,11,71,928			
Furniture	- 1	-	-	95,46,223	95,46,223			
Equipments-Others	-	-	38,214	44,71,607	45,09,821			
Equipment-Solar System	-	_	-	-	-			
Library Books	- 1	19,521	-	29,54,335	29,73,856			
Vehicles	-	-	-	4,18,000	4,18,000			
Temporary Shed	-	-	-	-	-			
Science Equipmennts	- 1	21,200	5,31,202	1,01,68,696	1,07,21,098			
Machinery	-	-	-	2,86,905	2,86,905			
Tools & Implements	-		-	24,35,790	24,35,790			
Furnance	= 1	-	-	-	-			
Electrical Fittings	-	-	-	46,82,379	46,82,379			
Intangible Assets	-	-	-	·-	-			
Work in Progress	-	-		-	-			
Total	-	40,721	20,07,860	4,46,97,419	4,67,46,000			







WDV as on 31.03.2021

Particulars			Opening Balan	ce	
	Grant	Donation	Specific	Own Funds	Total
		in Kind	Donation		
Computer	-	-	3,53,108	2,03,926	5,57,034
Furniture	-	-	-	1,05,89,832	1,05,89,832
Equipments-Others	-		1,71,967	44,94,668	46,66,635
Equipment-Solar System	-	-	-	- (-
Library Books	-	3,891	-	1,49,132	1,53,023
Vehicles	-	-	-	3,80,000	3,80,000
Temporary Shed	-	-	-]	-	-
Science Equipmennts	-	14,000	15,42,032	7,01,160	22,57,192
Machinery	-	- 1	-	1,07,589	1,07,589
Tools & Implements	-	-	-	-]	-
Furnance	-	-	-	- [-
Electrical Fittings	-	-	-	-	-
Intangible Assets	-	-		-	-
Work in Progress	-	-	-	1,10,072	1,10,072
Total	- 1	17,891	20,67,107	1,67,36,379	1,88,21,377

Particulars		Additions during the year						
	Grant	Donation in Kind	Specific Donation	Own Funds	Total			
Computer	-	-	-3,23,372	-2,03,226	-5,26,598			
Furniture	-	- 1	-]	-15,13,602	-15,13,602			
Equipments-Others	-		-19,107	-6,31,442	-6,50,549			
Equipment-Solar System	-	-	, -	-	-			
Library Books	-	-1,863	-	-46,488	-48,351			
Vehicles	-	-	-	-38,000	-38,000			
Temporary Shed	-	-	-	-	-			
Science Equipmennts	-	-3,200	5,98,884	-2,15,852	3,79,833			
Machinery	-	- 1	-	-35,863	-35,863			
Tools & Implements	-)	-	-	-	-			
Furnance	-	- 1	=	-	-			
Electrical Fittings	-	-	-	-	-			
Intangible Assets	-	- 1	-	-	-			
Work in Progress	-		-	-	-			
Total	-	-5,063	2,56,405	-26,84,472	-24,33,130			







Particulars	Deduction during the year							
	Grant	Donation in Kind	Specific Donation	Own Funds	Total			
Computer	-	-	-	-	-			
Furniture	-	-)	-	-	-			
Equipments-Others	-	- [-	-	-			
Equipment-Solar System	- \	-	-	-	-			
Library Books	-	-	-)	-	-			
Vehicles	-	-	-	-	-			
Temporary Shed	-	-	-	-	-			
Science Equipmennts	-	-	-	-	-			
Machinery	-	- 1	-	-	-			
Tools & Implements	-	-	-	-				
Furnance	-	-	-	-	-			
Electrical Fittings	-	- [-)	-				
Intangible Assets	- 1	-	-	-	-			
Work in Progress	-	-	-	9,887	9,887			
Total	-	-	-	9,887	9,887			

Particulars	Closing Balance							
	Grant	Donation	Specific	Own Funds	Total			
¥		in Kind	Donation					
Computer	-	- 1	29,736	700	30,436			
Furniture	-	-	-	90,76,230	90,76,230			
Equipments-Others	-	-	1,52,860	38,63,226	40,16,086			
Equipment-Solar System	-	1	-	-	-			
Library Books	-	2,028	-	1,02,644	1,04,672			
Vehicles	-	-	-	3,42,000	3,42,000			
Temporary Shed	-	-	-]	-	-			
Science Equipmennts	-	10,800	21,40,916	4,85,309	26,37,025			
Machinery	-		-	71,726	71,726			
Tools & Implements	-	-	-	-	-			
Furnance	-		-	-	-			
Electrical Fittings	-	-	-	-				
Intangible Assets	-	-	-	- 1	-			
Work in Progress	-	-	-	1,00,185	1,00,185			







Trial Balance

1-Apr-20 to 31-Mar-21

	Balance	D - L 3		
	Dalatice	Debit	Credit	Balance
apital Account	4,55,01,073.00 Cr	6,14,754.00	41,96,020.00	4,90,82,339.00
Depreciation Fund	4,34,16,076.00 Cr			4,67,46,000.00
Depreciation Fund on DIK	35,658.00 Cr		5,063.00	40,721.00 0
Depreciation Fund on Own Asset	4,19,82,248.00 Cr			4,46,97,418.00 (
Depreciation Fund Specific Donation	13,98,170.00 Cr		6,09,691.00	20,07,861.00 (
Non Current Liabilities	20,84,997.00 Cr	6,14,754.00	8,66,096.00	23,36,339.00 (
Non Recurring DIK Utilised	17,891.00 Cr	5,063.00	0,00,090.00	
Non Recurring Specific Donation Utilised	20,67,106.00 Cr	6,09,691.00	8,66,096.00	12,828.00 (23,23,511.00 (
urrent Liabilities	70,96,607.15 Cr	1,39,52,271.50	1,53,27,429.54	84,71,765.19 (
Duties & Taxes	85,452.00 Cr	10,68,893.00	10,52,270.00	68,829.00 (
GST	30,186.00 Cr	1,90,106.00	1,66,898.00	6,978.00 (
CGST	15,093.00 Cr	93,735.00	82,131.00	3,489.00 (
IGST		2,636.00	2,636.00	₩ 3 W ₹ 1 W
SGST	15,093.00 Cr	93,735.00	82,131.00	3,489.00 (
TDS	55,266.00 Cr	8,78,787.00	8,85,372.00	61,851.00 (
TDS on Contractor	23,801.00 Cr	47,637.00	45,106.00	21,270.00 (
TDS on Professional Fees	31,465.00 Cr	1,32,680.00	1,41,796.00	40,581.00 (
TDS on Salary	,	6,98,470.00	6,98,470.00	
Deposits From Others	6,150.00 Cr	-,,	-,,	6,150.00 (
Secuirty Deposit From Suppliers	6,150.00 Cr			6,150.00 (
	14,47,699.00 Cr	35,000.00	2,72,000.00	16,84,699.00 (
Deposits From Students				
Caution Money Deposit	13,47,000.00 Cr	11,000.00	2,72,000.00	16,08,000.00 (
Library Deposit	1,00,699.00 Cr	24,000.00		76,699.00 (
ndirect Receipts & Payments	63,200.00 Cr	10,03,282.00	10,01,882.00	61,800.00 (
College Events / Workshops		5,630.00	5,630.00	
Faculty Development Program		5,630.00	5,630.00	
Salary Deductions	63,200.00 Cr	9,97,652.00	9,96,252.00	61,800.00 (
House Rent Recovery		13,500.00	13,500.00	
Mediclaim		66,462.00	66,462.00	
Other Deduction		78,463.00	78,463.00	
Profession Tax	12,800.00 Cr	1,55,800.00	1,54,400.00	11,400.00 (
Provident Fund - Employee's Contri	50,400.00 Cr	6,83,427.00	6,83,427.00	50,400.00 (
Other Current Liabilities	53,71,418.15 Cr	47,87,120.00	51,16,948.00	57,01,246.15 (
Alumnae Association	200.00 Cr	47,07,120.00	01,10,010.00	200.00 (
	2,41,382.00 Cr	12,94,070.00	14,22,315.00	3,69,627.00
Amounts Payable				, ,
Fee Refundable	13,80,597.15 Cr	1,18,360.00	1,57,313.50	14,19,550.65 (
Prepaid Fees	94,329.00 Cr	10,636.00	26,009.50	1,09,702.50 (
Provision For Expenses	33,75,214.00 Cr	33,61,554.00	35,08,860.00	35,22,520.00 (
Staff Contingency Fund	2,79,696.00 Cr	2,500.00	2,450.00	2,79,646.00
Recurring Grants Unutilised	14,909.00 Cr	1,196.00	57,827.04	71,540.04 (
Other Grants-Recurring Unutilised	14,909.00 Cr	1,196.00	57,827.04	71,540.04 (
Schoarships & Freeships	53,988.00 Cr	7,79,892.50	7,79,892.50	53,988.00 (
Other Schoarships		6,76,933.50	6,76,933.50	
EBC Scholarships		6,76,933.50	6,76,933.50	
Interest on Endownment Scholarship	53,988.00 Cr	1,02,959.00	1,02,959.00	53,988.00 (
			16,62,204.00	6,681.00 (
University / Board Payments	5,981.00 Cr	16,61,504.00		
Exam Fees Payable	5,981.00 Cr	16,60,104.00	16,60,804.00	6,681.00
Payable F.Y.Exam Fees	- de de	2,61,562.00	2,61,562.00	
Payable L.Y.Exam Fees	150000	5,25,237.00	5,25,237.00	0.000.00
Payable S.Y.Exam Fees	1,595.00 Cr	4,15,337.00	4,16,037.00	2,396.00
Payable T.Y. Exam Fees	985.00 Cr	4,57,968.00	4,57,968.00	4,285.00 (
Other Fees Pavable to University	11/0/3	1,400.00	1,400.00	
Dr. Milind Khanapurkar	5.25.97 680.15 Cr	1.45.67.025.50	1.95.23.449.54	5.75.54.104.19

2.02.35.057.56 Dr

10.93.16.590.83

9.79.03.469.79 3.16.48.178.60 Dr

Dr. Milind Khanapurkar Principal Maharshi Karvo Stree Shikshan Sanetha's Cummins College of Engineering for Women Hinna. Napur-441110.

Carrie

College of Engineering Hingna, Nagpur-441110

T.Y. Tuition Fees

Nomen 44.91.64.750.44 Cr 11.63.03.139.62 17.90.03.443.05 51.18.65.053.87 Cr

72,17,060.50

69,85,242.00 Cr

2,31,818.50

Particulars	Opening		Transactions	
	Balance	Debit	Credit	Closing Balance
Brought Forward	44,91,64,750.44 Cr	11,63,03,139.62	17,90,03,443.05	51,18,65,053.87 Ci
Direct Expenses		3,87,81,864.76	40 99 838 50	3,46,82,026.26 Di
Educational Expenses		72,72,101.50	36,37,365.50	
Departmental Expenses		27,641.00	00,07,000.00	27,641.00 Di
Electronics Lab. Expenses		18,700.00		18,700.00 Di
Training & Placement Expenses		2,945.00		2,945.00 Di
Workshop Expenses		5,996.00		5,996.00 Dr
Direct Expenses For Students		61,85,420.50	35,29,880.50	
Admission Processing Fee Expenses		58,500.00		58,500.00 Di
Educational Tours Expenses		8,640.00		8,640.00 Di
Education Fair Expenses		6,48,000.00		6,48,000.00 Dr
E Learning Agunation Expenses		14,00,400.00		14,00,400.00 Dr
Placement Expenses		3,81,789.00	3,81,789.00	, , , , , , , , , , , , , , , , , , , ,
Scholarship to Students		31,48,091.50	31,48,091.50	
Student Activity Expenses		3,60,000.00		3,60,000.00 Dr
Student Facility Expenses		1,80,000.00		1,80,000.00 Dr
Professional Charges		9,75,355.00	48,200.00	9,27,155.00 Dr
Honorarium Paid		9,75,355.00	48,200.00	9,27,155.00 Dr
University / Board Related		83,685.00	59,285.00	24,400.00 Dr
Affiliation Fee Paid	11	20,000.00		20,000.00 Dr
Registration Fee		63,685.00	59,285.00	4,400.00 Dr
Other Direct Expenses		24,86,112.26	20,198.00	24,65,914.26 Dr
Admission Campaign		21,49,775.00	19,199.00	21,30,576.00 Dr
Advertiesment Expenses		3,36,337.26	999.00	3,35,338.26 Dr
Salaries & Wages		2,90,23,651.00	4,42,275.00	2,85,81,376.00 Dr
Non Teaching Admin Salary		57,98,326.00		57,98,326.00 Dr
Non Teaching Admin Salary		57,98,326.00		57,98,326.00 Dr
Non Teaching Technical Salary		42,64,714.00		42,64,714.00 Dr
Non Teaching Technical Salary		42,64,714.00		42,64,714.00 Dr
Teaching Salary		1,71,75,499.00		1,71,75,499.00 Dr
Teaching Salary	-	1,71,75,499.00		1,71,75,499.00 Dr
Encashment of Leave Paid		23,001.00		23,001.00 Dr
Gratuity Contribution Paid		7,19,000.00	3,19,820.00	3,99,180.00 Dr
Mediclaim Policy		2,93,755.00	-,,	2,93,755.00 Dr
P.F.Administration Charges		29,564.00	2,714.00	26,850.00 Dr
P.F.EDLI Contribution		29,564.00	2,714.00	26,850.00 Dr
Provident Fund - Employer's Contribution		6,83,427.00	1,17,027.00	5,66,400.00 Dr
Staff Improvement/ Welfare Expenses		6,801.00		6,801.00 Dr
ndirect Incomes		2,604.50	95,582.00	92,977.50 Cr
Other Income	_	468.50	78,846.00	78,377.50 Cr
Admission Cancellation Charged Received	-		1,272.00	1,272.00 Cr
Bank Interest Received			33,054.00	33,054.00 Cr
Exam Form Processing Fees Received		450.00	450.00	Suppliered Production Subject and 1952 Suppliered
Interest Accrued on MSEB Deposit			12,227.00	12,227.00 Cr
Library Book Fine			7,973.00	7,973.00 Cr
Misc. Receipts			23,860.00	23,860.00 Cr
Rounding Off A/c		18.50	10.00	8.50 Dr
Revaluation Fees College Level		2,136.00	2,136.00	
Internal L.Y.Revaluation Fees		2,136.00	2,136.00	
Sale of Admission Form	y Ar a		14,600.00	14,600.00 Cr
Sale of Admission Forms			14,600.00	14,600.00 Cr
ndirect Expenses	A 2	2,83,96,964.17		2,81,11,254.67 Dr
Establishment Expenses		2,55,91,794.17		2,53,06,084.67 Dr
Office Expenses	- OWN	2,20,42,563.17		2,17,82,382.67 Dr
Audit Fee		1,41,192.00	346.00	1,40,846.00 Dr
Carried C Kmins	44.91.64.750.44 Cr	18.34.84.573.05	18.34.84.573.05	44.04.04.750.44.0

Dr. Milind Khanapurkar Principal Maharshi Karve Stree Shikshan Sanetha's Cummins College of Engineering for Women Hingna, Nagpur-441110.

Particulars	Opening	Transac	ctions	Closing
	Balance	Debit	Credit	Balance
Brought Forward	44,91,64,750.44 Cr	18,34,84,573.05	18,34,84,573.05	44,91,64,750.44
Bank Charges		11,408.96	619.50	10,789.46
Electricity Expenses		17,98,427.21	1,77,960.00	16,20,467.21
Entertainment Expenses		39,368.00	15,390.00	23,978.00
Events and Workshop Expenses		2,253.00		2,253.00
Function Expenses		11,238.00	4,500.00	6,738.00
Ground Maintenance Expenses		3,60,000.00	Promised to the annual of	3,60,000.00
Houses Keeping Expenses		9,27,548.00	11,378.00	9,16,170.00
Infrastructure Facility Expenses		1,02,76,050.00	,	1,02,76,050.00
Insurance Expenses		1,32,824.00	192.00	1,32,632.00
Internet Expenses		3,85,996.00	4,395.00	3,81,601.00
Management Expenses		49,25,490.00	,,,,,,,,,,,,,,,,,,,,,,,,,,,,,,,,,,,,,,,	49,25,490.00
Microsoft License Fee - Expenses		1,01,218.00	1,557.00	99,661.00
News Papers & Periodicals Expenses		8,572.00	2,212.00	6,360.00
Office Expenses		51,550.00	31,474.00	20,076.00
Postage Expenses		3,420.00	01,171100	3,420.00
Professional Charges Paid		19,880.00	154.00	19,726.00
Sanitation Expenses		13,84,000.00	134.00	13,84,000.00
		9,64,409.00	8,984.00	9,55,425.00
Security Expenses			0,904.00	
Seminar Expenses		1,59,828.00	410.00	1,59,828.00
Subscription for Journal		23,494.00	419.00	23,075.00
Telephone Expenses		8,333.00	600.00	7,733.00
Wastage Management Expenses		2,70,000.00		2,70,000.00
Website Development Expenses		36,064.00	4 070 00	36,064.00
Printing & Stationery		3,47,846.00	1,272.00	3,46,574.00
Printing Expenses		3,00,082.00	459.00	2,99,623.00
Stationary Expenses		43,539.00	737.00	42,802.00
Xeroxing Expenses		4,225.00	76.00	4,149.00
Repairs & Maintenance		19,61,937.00	19,218.00	19,42,719.00
Equipment AMC Expenses		94,942.00	15,729.00	79,213.00
R & M - Building		6,92,000.00		6,92,000.00
R & M - Computer		92,024.00	834.00	91,190.00
R & M - Equipment		48,319.00	338.00	47,981.00
R & M - Furniture & Fixture		3,46,000.00		3,46,000.00
R & M - Others		4,30,825.00	2,317.00	4,28,508.00
R & M - Vehicle		2,38,701.00		2,38,701.00
Software AMC Expenses		19,126.00		19,126.00
Travelling & Conveyance		3,05,848.00	5,039.00	3,00,809.00
Bus Transport Charges Paid		63,315.00	2,015.00	61,300.00
Conveyance Expenses		49,565.00	2,013.00	49,565.00
Transport & Octroi Expenses		1,800.00		1,800.00
			3,024.00	1,88,144.00
Travelling Expneses		1,91,168.00	3,024.00	
Green Iniative Expenses		9,33,600.00		9,33,600.00
mounts Written Off		90,000.00		90,000.00
Pepreciation Account		27,15,170.00		<i>27,15,170.00</i>
ofit & Loss A/c	44,91,64,750.44 Dr			44,91,64,750.44
Grand Total		18,34,84,573.05	18,34,84,573.05	

Dr. B. P. Joshi (Principal)

MKSSS's, Cummins College of Engg. for Women Hingna, Nagpur-441110



Dr. Millind Khanapurkar Principal Maharshi Karvo Stree Shikshan Sanetha's Cummina College of Engineering for Women Hingna, Nappur-41110. Maharshi Karve Stree Shikshan Samstha's



Cummins College of Engineering for Women

Sharpening Engineering Acumen with a difference **NAAC Accredited**



Approved by AICTE, New Delhi & DTE, Mumbai Affiliated to Rashtrasant Tukadoji Maharaj Nagpur University

Academic Year

2019-20

Audited Statement of Accounts Highlighting Financial Support to Teachers

Tel. No.: 9657667030 E-mail: office@cumminscollege.edu.in, website: www.cumminscollege.edu.in







FORM A -1

Audit report for fee proposal submitted to FEES REGULATIONG AUTHORITY, Maharashtra

- 1. We have examined the Balance Sheet as on 31/03/2020 and the Income and Expenditure account for the period beginning from 01/04/2019 to ending on 31/03/2020, attached herewith, of Maharshi Karve Stree Shikshan Samstha's Cummins College of Engineering for Women - Bachelor of Enginnering Course, Mouje Sukli (Gupchup), Tah: Hingna, Dist Nagpur 441110.
- 2. We certify that the balance sheet and the income and expenditure account are in agreement with the books of accounts.
- 3. We confirm that the mercantile method of accounting is followed while preparing books of accounts and preparing income and expenditure account and balance sheet of the course as at 31st March, 2020.
- 4. A. We have obtained all the information and explanations which, to the best of our knowledge and belief, were necessary for the purpose of the audit.
 - B. In our opinion, proper books of accounts have been kept by the institute so far as appears from our examination of the books.
 - C. In our opinion and to the best of our information and according to the explanations given to us, the said accounts, read with notes thereon, if any, give a true and fair view:-
 - In the case of the balance sheet, of the state of the affairs of the course as at 31st March 2020.

And

- In the case of the income and expenditure account of the deficit of the course for the year ended on that date, subject to depreciation as debited to Income & Expenditure account and as required by FRA norms at point no. 10 of FORM NO. A-2.
- 5. The statement of particulars required to be furnished to FRA relating to the course for which fees proposal is submitted annexed herewith as Form No.A-2.

Pune Office: GDA House, Plot No. 85, Right Bhusari Colony, Paud Road,

Pune 411 038. Phone: +91 20 2528 0081 Fax: +91 20 2528 0275 Email: audit@gdaca.com

Head Office: No. 83-87, 8th Floor, Mittal Tower, 'P' Wing Mariman Point, N CO

Phone: +91 22 4922 0555; Fax: +91 22 4922 050







6. In our opinion and the best of our information and according to explanations given to us, the particulars given in the said Form No.A-2 are true and correct.

For G. D. Apte & Co. Chartered Accountants

Firm Registration No. 100515W

(Saurabh Peshwe)

Partner

Mem No.: 121546

UDIN: 20121546AAAAJK7153

Place: Pune.

Date: November 10, 2020.



Dr. Milind Khanapurkar Principal Maharshi Karve Stree Shikshan Sanetha's Cummins College of Engineering for Women Hingna, Nagpur-441110.

Pune Office: GDA House, Plot No. 85, Right Bhusari Colony, Paud Road,

Pune 411 038. Phone: +91 20 2528 0081 Fax: +91 20 2528 0275 Email: audit@gdaca.com

Head Office: No. 83-87, 8th Floor, Mittal Tower, 'B' Wing, Nariman Point, Mumbai – 400 021

Phone: +91 22 4922 0555; Fax: +91 22 4922 0505; Email: audit@gdaca.com

FORM NO. A-2

Forming part of Audit Report under Form No A-1

- 1. Code of the Institution for which the fees proposal is submitted: EN4304
- 2. Name of the Institution: Cummins College of Engineering for Women, Nagpur.
- 3. Correspondence of Address of the Institution: Maharshi Karve Stree Shikshan Samstha's Cummins
 College of Engineering for Women, Mouje Sukli (Gupchup), Tah: Hingna, Dist: Nagpur 441110.
- Location address of the college where the course is carried on.: Maharshi Karve Stree Shikshan
 Samstha's Cummins College of Engineering for Women, Mouje Sukli (Gupchup), Tah: Hingna, Dist:
 Nagpur 441110.
- 5. Academic year for which the fees proposal is submitted from 2021 to 2022
- 6. Relevant Financial Year: 2019-2020
- 7. Break of the Annual Salary expenditure into

Total salary as per I & E Accounts	Amount Rs.
Teaching Salary	1,94,48,368
Arrears of Teaching Salary for earlier financial years	0
Non-Teaching Salary	1,01,02,119
Arrears of Non-Teaching Salary for earlier financial years	0
Visiting and Guest Lecture remuneration	3,02,541

8. Mode of payment of Salary

Teaching Salary as mentioned above	1,94,48,368
Paid by Bank Transfer during the year	1,75,34,141
Paid by Account Payee cross cheque	2,46,099
Paid in Cash	0
Provision at the end of the Financial year	16,68,128

8.1

Non-Teaching Salary as mentioned above	1,01,02,119
Paid by Bank Transfer during the year	92,48,744
Paid by Account Payee cross cheque	0
Paid in Cash	15,500
Provision at the end of the Financial year	8,37,875

Pune Office: GDA House, Plot No. 85, Right Bhusari Colony, Paud Road,

Pune 411 038. Phone: +91 20 2528 0081 Fax: +91 20 2528 0275 Email: audit@gdaca.com

Head Office: No. 83-87, 8th Floor, Mittal Tower, 'Phone: +91 22 4922 0555; Fax: +91 22 4922 050







8.2

Visiting and Guest lecture Salary as mentioned above	3,02,541	
Paid by Bank Transfer during the year	1,51,919	
Paid by Account Payee cross cheque	92,130	
Paid in Cash	58,492	
Provision at the end of the Financial year	0	

9. Teaching staff and status of their approval from the University / Council as upto the end of the related financial year.

Total No. of Teaching Staff of which salary reflected in the I&E	36
Account for the	
Approved Teaching Staff	21
Unapproved Teaching staff	15

10. Depreciation of computation as per Fees Regulating Authority norms: Rate of Depreciation for the financial year 2019-20.

Computer	25%
Books	25%
Plant & Machinery (Definition as per Income Tax Act, 1969)	15%
Furniture & Fixture (Definition as per Income Tax Act, 1969)	15%

Depreciation Computation as per FRA

	Opening Balance	Additions	Deletions/S ales	Depreciation for the Year	Closing Balance (WDV)
Computer	26,54,283	1,52,180	0.00	6,82,593	21,23,870
Books	4,97,332	6,625	0.00	1,25,718	3,78,239
Furniture	1,25,23,414	1,50,023	0.00	18,98,016	1,07,75,421
Machinery	76,35,494	40,14,267	0.00	14,72,602	1,01,77,159
Total	2,33,10,523	43,23,095	0.00	41,78,929	2,34,54,689

11. Capital expenditure and deferred revenue expenditure debited to Income and expenditure Account.

nditure ead	Nature of expenditure (mention details)	Amount Rs.
0	0	0.00



Pune Office: GDA House, Plot No. 85, Right Bhusari Colony, Paud Road,

Pune 411 038. Phone: +91 20 2528 0081 Fax: +91 20 2528 0275 Email: audit@gdaca.com

Head Office: No. 83-87, 8th Floor, Mittal Tower, 'B' Wing, Nariman Point, Phone: +91 22 4922 0555; Fax: +91 22 4922 0505; Email: audit@gdaca.c





12. Break of the University / Council / Approval Authority Affiliation Fee

Amount of affiliation fee as per I & E Account	Rs. 80,389
Name of the University / Council/Approval Authority	Rashtrasant Tukadoji Maharaj Nagpur University, All India Council for Technical Education
No of Years for which the Affiliation fee paid	1 year
Amount of Prepaid affiliation fee i.e. fees paid for subsequent financial years.	60,389

13. Sanctioned Strength of the students by the approving Authority. Please note that the information is required not of the actual no. of students who have taken admission but sanction strength (Please mention branch wise details within the course)

Name of the Course / Branch	Sanctioned no of students for the Academic Year 2019-20	Additional permitted for Academic Year 2020-21	Sanctioned no of students for Academic Year 2020-21
BE Computer	60	0	60
Engineering			
BE Mechanical	60	0	60
Engineering			
BE Electronics &	60	0	60
Telecommunication			





Dr. Milind Khanapurkar Principal Maharshi Karvo Stree Shikshan Sanetha's Cummins College of Engineering for Women Hingna, Nagpur-441110.

Pune Office: GDA House, Plot No. 85, Right Bhusari Colony, Paud Road,

Pune 411 038. Phone: +91 20 2528 0081 Fax: +91 20 2528 0275 Email: audit@gdaca.com

Head Office: No. 83-87, 8th Floor, Mittal Tower, 'B' Wing, Nariman Point, Mumbai – 400 021

Phone: +91 22 4922 0555; Fax: +91 22 4922 0505; Email: audit@gdaca.com

Dr. Milind Khanapurkar Principal Maharshi Karve Stree Shikshan Sanstha's Cummhina College of Engineering for Women Hingan, Nagpur-441110.

Nagpur

Balance Sheet

1-Apr-2019 to 31-Mar-2020

Liabilities	as at 3	1-Mar-2020	Assets	as at 3	1-Mar-2020
Capital Account Depreciation Fund Non Current Liabilities Loans (Liability)	4,34,16,076.00 20,84,997.00		Fixed Assets Fixed Assets-DIK Fixed Assets-Own Fixed Assets-SD Work in Progress	53,549.00 5,86,08,555.97 34,65,276.00 1,10,072.00	
Current Liabilities Duties & Taxes Deposits From Others Deposits From Students Indirect Receipts & Payments Other Current Liabilities Recurring Grants Unutilised Schoarships & Freeships University / Board Payments Specific Donation Unutilised-Recurring	85,452.00 6,150.00 14,47,699.00 63,200.00 53,71,418.15 14,909.00 53,988.00 5,981.00 47,810.00		Current Assets Deposits (Asset) Loans & Advances (Asset) Cash-in-hand Bank Accounts Fees Receivable Other Current Assets University/ Board Exam Exps Receivable	2,64,952.00 2,09,480.00 1,896.00 11,71,793.49 85,46,010.25 2,09,609.00 1,91,544.00	
Branch / Divisions M.K.S.S.S. MKSSS Girls Hostel, Nagpur No.90 Nagpur Project, Nagpur No.83		46,93,99,808.00	Excess of expenditure over income Opening Balance Current Period	39,92,17,414.41 4,99,47,336.03	44,91,64,750.44
Total		52,19,97,488.15	Total		52,19,97,488.15

For G. D. Apte & Co. Chartered Accountants Firm Reg. No. 100515W

s. s. Peshwe Partner Membership No. 121546

2 3 SEP 2020

Place - piene.

Dr. B. P. Joshi
(Principal)

(Principal)

Hingna, Nagpur-441110

Nagpur

Nagpur

Samuel College

Dr. S. P. Joshi

(Principal)

Hisquo, Negour-441110

(Principal) Almonia. Maden

Portion B. Anti di Contacto de Contacto de

Capital Account Group Summary

1-Apr-2019 to 31-Mar-2020

Particulars	Closin	ng Balance
	Debit	Credit
Depreciation Fund		4 4 4 4 4 4 4 4 4 4 4 4 4 4 4 4 4 4 4 4
Depreciation Fund on DIK		4,34,16,076.00
Depreciation Fund on Own Asset		35,658.00
Depreciation Fund Specific Donation		4,19,82,248.00
Non Current Liabilities		13,98,170.00
Non Recurring DIK Utilised		20,84,997.00
Non Recurring Specific Donation Utilised		17,891.00
	*	20,67,106.00
Grand Total		
		4,55,01,073.00

Dr. Milind Khanapurkar Principal Maharshi Karve Stree Shikshan Sans Cummins College of Engineering for Wi Hingna, Nagpur-441110.





रेट एक १ अस्ति कुलावका कुलावका कुलाविक कर्माकि सामित्र ।

Seembern't included you went good

TO SOUTH TO



Current Liabilities
Group Summary 1-Apr-2019 to 31-Mar-2020

Particulars	Closing	Balance
	Debit	Credit
Duties & Taxes	The second secon	85,452.0
GST		30,186.00
TDS		55,266.00
Deposits From Others		100 mg
Secuirty Deposit From Suppliers		6,150.00 6,150.00
Deposits From Students		. 13 - 15 Albertal
Caution Money Deposit		14,47,699.00
Library Deposit		13,47,000.00
Indirect Receipts & Payments		1,00,699.00
Salary Deductions		63,200.00
Other Current Liabilities		63,200.00
Alumnae Association		53,71,418.15
Amounts Payable		200.00
Fee Refundable		2,41,382.00
Prepaid Fees		13,80,597.15
Provision For Expenses		94,329.00
Staff Contingency Fund		33,75,214.00
		2,79,696.00
Recurring Grants Unutilised		14,909.00
Other Grants-Recurring Unutilised		14,909.00
Schoarships & Freeships		53,988.00
Other Schoarships		00,000.00
Samaj Kalyan Scholarships & Freeships		
Interest on Endownment Scholarship		53,988.00
Jniversity / Board Payments		17.000 00 207 100
Exam Fees Payable		5,981.00
Revaluation Fees Payable		5,981.00
Specific Donation Unutilised-Recurring		47,810.00
Grand Total		
		70,96,607.15





Principal
Maharshi Karve Stree Shikshan Sanetha's
Cummins College of Engineering for Women
Hingna, Nagpur-441110.

an galanggelik senatanakeun kio ngelikis nainatan ' nggati senatana daningan panasa ganis





Branch / Divisions

Group Summary 1-Apr-2019 to 31-Mar-2020

Particulars	Opening	Transactions		Closing
	Balance	Debit	Credit	Balance
ITC Claim		1,12,667.00	1,12,667.00	
ITC Claim (CGST) ITC Claim (IGST)		53,031.00	53,031.00	***************************************
ITC Claim (SGST)		6,605.00 53,031.00	6,605.00 53,031.00	
M.K.S.S.S. MKSSS Girls Hostel, Nagpur No.90	41,37,97,438.00 Cr	95,66,475.00 5,29,341.00	5,76,00,000.00	46,18,30,963.00 Cr
Nagpur Project, Nagpur No.83	70,85,535.00 Cr	3,16,244.00	4,78,877.00 8.50.018.00	50,464.00 Dr 76,19,309.00 Cr
Sitabai Nargundkar Nursing College BSC, Nagpur No.86	1,70,000.00 Dr		1,70,000.00	. 0, 10,000.00 01
Grand Total	42,07,12,973.00 Cr	1,05,24,727.00	5,92,11,562.00	46,93,99,808.00 Cr





Principal
i Karve Stree Shikshan Sans
i College of Engineering for Wo
Hingna, Nagpur-441110.

ीमगावर्षक श्रेमंसकुर वर्ष शिवशंककरायतः संकार्यस्य विकास

The state of the s





Fixed Assets

Group Summary 1-Apr-2019 to 31-Mar-2020

Particulars	Closing B	alance
	Debit	Credit
Fixed Assets-DIK Equipment - DIK Library Books -DIK	53,549.00 32,000.00	
Fixed Assets-Own Computers-Own	21,549.00 5,86,08,555.97 97,34,183.50	
Equipment -Own Library Books -Own Furniture & Fixtures (Own) Vehicles (Own)	2,64,60,681.88 30,31,237.00 1,86,22,453.59	
Fixed Assets-SD Computers-Specific Donation Equipment -Specific Donation	7,60,000.00 34,65,276.00 14,68,180.00 19,97,096.00	
Nork in Progress Grand Total	1,10,072.00	

Dr. Milind Khanapurkar Principal

Dr. Millind Khanapurkar Principal Maharshi Karve Stree Shikshan Sanetha's Cummins College of Engineering for Women Hingna, Nagpur-441110.





Constitution College of Contraction in the epstion and the college of Contraction in the college





Current Assets

Group Summary 1-Apr-2019 to 31-Mar-2020

Particulars	Closing Balance
	Debit Credit
Deposits (Asset) Deposits- Electricity	2,64,952.00
Deposits- Gas	2,62,952.00
Deposits- Telephone	1,500.00
Loans & Advances (Asset)	500.00
Advance to Staff	2,09,480.00
Advance to Supplier	1,17,500.00
Cash-in-hand	91,980.00
Cash In Hand	1,896.00
	1,896.00
Bank Accounts	11,71,793.49
Axis SB A/c No.31194	2,29,189.03
UCO SB A/c No.10846 Union Bank A/c No.33743	8,28,476.46
Union Bank A/c No.32629	52,826.00
Union Bank of India A/c No.34710- PM YUVA	21,046.00
	40,256.00
Fees Receivable	85,46,010.25
Fees Receivable From Samaj Kalyan	57,91,327.75
Fees Receivable From Students	27,54,682.50
Other Current Assets	2,09,609.00
Amounts Receivable	1,52,026.00
Prepaid Expenses	57,583.00
DS Receivable	
Jniversity/ Board Exam Exps Receivable	1,91,544.00
NSS Expenses Receivable	32,872.00
Univ. Exam Exp. Receivable: 2nd Term Current Yr	32,477.00
Univ. Exam Exp. Receivable: Last Yr.	1,26,195.00
Grand Total	
	1,05,95,284.74

Dr. Millind Khanapurkar Principal Maharshi Karvo Stree Shikshan Sanetha's Cummins College of Engineering for Women









Nagpur

Income and Expenditure Statement

1-Apr-2019 to 31-Mar-2020

Particulars	1-Apr-2019 to	o 31-Mar-2020	Particulars	1-Apr-2019 to	31-Mar-2020
Direct Expenses Educational Expenses Other Direct Expenses	37,31,335.50 49,65,126.00	4,56,25,922.50	Direct Incomes Fees	2,86,97,668.50	2,86,97,668.50
Salaries & Wages	3,69,29,461.00		Indirect Incomes Other Income	1,15,863.00	1,62,863.00
Indirect Expenses Establishment Expenses	2,93,01,585.03	3,31,81,945.03		47,000.00	
Amounts Written Off Depreciation Account	4,78,078.00 34,02,282.00		Excess of expenditure over income		4,99,47,336.03
Total		7,88,07,867.53	Total	Control of the Contro	7,88,07,867.53

For G. D. Apte & Co. Chartered Accountants Firm Reg. No. 100515W

Partner Membership No. 121546

2 3 SFP 2020

place-pune.

Cummins College o

Dr. B. P. Joshi

(Principal)

MKSSS's, Cummins College of Engg. for Women Hingna, Nagpur-441110

da sin rengela primoriosi la **apalico s**ulumni (

on south mathematic land arrosed

minuted of the second

19.4 de 20.00 de 20.0

Dr. B. P. Joshi (Principal)

MKSSS's, Commins College of Engy, for Worden

Hingan, Negper-441110

Section of the sectio

For G. D. Apie 2 Co. Chartered Actomologics Firm Rep. No. 1885 to W

The second

S. S. Pashvo Pariner Mombaehip No. 121549

mor 972 2 3

0100 - 9001

Direct Expenses Group Summary

1-Apr-2019 to 31-Mar-2020

	Closing B	alance
	Debit	Credit
Educational Expenses	37,31,335.50	
Departmental Expenses	1,41,127.00	
Electronics Lab. Expenses	25,857.00	
Mechanical Lab Expenses	20,149.00	
Networking Dept. Expenses	3,510.00	
Training & Placement Expenses	52,005.00	
Workshop Expenses	39,606.00	
Direct Expenses For Students	31,74,814.50	
Admission Processing Fee Expenses	55,593.00	
Educational Tours Expenses	11,587.00	
Education Fair Expenses	8,64,000.00	
Gathering Expenses	6,14,817.00	
Placement Expenses	21,605.00	
Project Expenses	90,912.00	
Scholarship to Students	1,80,285.50	
Sports Expenses	the state of the s	
Student Activity Expenses	1,77,566.00	
Student Facility Expenses	4,38,449.00	
Professional Charges	7,20,000.00	
Honorarium Paid	3,02,541.00	
University / Board Related	3,02,541.00	
Affiliation Fee Paid	1,12,853.00	
Registration Fee	80,389.00	
University Committee Expenses	23,287.00	
	9,177.00	
Other Direct Expenses	49,65,126.00	
Admission Campaign	49,65,126.00	
alaries & Wages		
Non Teaching Admin Salary	3,69,29,461.00	
Non Teaching Admin Salary	57,90,290.00	
Non Teaching Technical Salary	57,90,290.00	
Non Teaching Technical Salary	43,11,829.00	
Teaching Salary	43,11,829.00	
Teaching Salary	1,94,48,368.00	
Contribution to Retirement Benefits	1,94,48,368.00	
Encashment of Leave Paid	50,18,980.00	
Gratuity Contribution Paid	2,68,191.00	
Mediclaim Policy	10,78,812.00	
P.F.Administration Charges	3,03,932.00	
P.F.EDLI Contribution	28,311.00	
	26,901.00	
Provident Fund - Employer's Contribution	6,45,620.00	
Staff Improvement/ Welfare Expenses	8,227.00	
Grand Total	0,221.00	





Commons College of Cantagarias, Nagyar Nagyar Nagyar

property (1. 16 and 1821) property (2. formit) are those in a contract





Indirect Expenses Group Summary

1-Apr-2019 to 31-Mar-2020

Particulars	Opening		Transactions	
	Balance	Debit '	Credit	Closing Balance
Establishment Expenses		3,24,09,887.23	31.08.302.20	2,93,01,585.03 D
Office Expenses		2,13,90,337.23	23,61,820,20	1,90,28,517.03 Di
Audit Fee		1,97,800.00	37,114.00	
Bank Charges		21,742.23	2,439.20	
Courier Expenses		370.00		370.00 Di
Electricity Expenses		33,28,702.00	5,09,283.00	28,19,419.00 Di
Entertainment Expenses		1,75,063.00	55,432.00	
Function Expenses		2,77,688.00	66,059.00	
Ground Maintenance Expenses		7,20,000.00	,,,,,,,,,,,,,,,,,,,,,,,,,,,,,,,,,,,,,,,	7,20,000.00 Di
Houses Keeping Expenses		11,78,840.00	90,287.00	10,88,553.00 Dr
Infrastructure Facility Expenses		1,02,76,050.00	00,201,00	1,02,76,050.00 Dr
Insurance Expenses		86,513.00	30,271.00	56,242.00 Dr
Internet Expenses		3,16,027.00	4,562.00	
Microsoft License Fee - Expenses		1,69,920.00	1,560.00	1,68,360.00 Dr
NAAC Expenses		300.00	1,000.00	300.00 Dr
News Papers & Periodicals Expenses		14,470.00		14,470.00 Dr
Office Expenses		37,125.00	1,807.00	
Postage Expenses		15,297.00	1,007.00	35,318.00 Dr
Professional Charges Paid		4,130.00	32.00	15,297.00 Dr
Sanitation Expenses		6,92,000.00	32.00	4,098.00 Dr
Security Expenses		14,11,464.00	1 00 522 00	6,92,000.00 Dr
Seminar Expenses		8,26,034.00	1,09,532.00	13,01,932.00 Dr
Software Expenses			3,60,666.00	4,65,368.00 Dr
Subscription for Journal		10,84,268.00	10,80,785.00	3,483.00 Dr
Telephone Expenses		1,63,276.00	344.00	1,62,932.00 Dr
Wastage Management Expenses		10,258.00		10,258.00 Dr
Website Development Expenses		3,60,000.00	A THE SECOND SECOND	3,60,000.00 Dr
		23,000.00	11,647.00	11,353.00 Dr
Printing & Stationery		9,33,533.00	47,933.00	8,85,600.00 Dr
Binding Expenses		300.00		300.00 Dr
Printing Expenses		7,65,443.00	39,044.00	7,26,399.00 Dr
Stationary Expenses		1,37,478.00	1,439.00	1,36,039.00 Dr
Xeroxing Expenses		30,312.00	7,450.00	22,862.00 Dr
Repairs & Maintenance		51,86,246.00	2,25,377.00	49,60,869.00 Dr
Equipment AMC Expenses		1,65,346.00	36,868.00	1,28,478.00 Dr
R & M - Building		15,21,416.00	2,075.00	15,19,341.00 Dr
R & M - Computer		2,52,909.00	5,198.00	2,47,711.00 Dr
R & M - Electrical		8,31,657.00	1,066.00	8,30,591.00 Dr
R & M - Equipment		2,01,525.00	1,00,254.00	1,01,271.00 Dr
R & M - Furniture & Fixture		7,12,510.00	58.00	7,12,452.00 Dr
R & M - Others		9,30,024.00	53,774.00	
R & M - Vehicle		5,52,859.00	1,632.00	8,76,250.00 Dr
Software AMC Expenses		18,000.00		5,51,227.00 Dr
Travelling & Conveyance		48,99,771.00	24,452.00	6,452.00 Cr
Bus Transport Charges Paid		41,39,618.00	4,73,172.00	44,26,599.00 Dr
Conveyance Expenses		83,601.00	3,60,953.00	37,78,665.00 Dr
Transport & Octroi Expenses				83,601.00 Dr
Travelling Expneses		5,050.00	4 40 040 0=	5,050.00 Dr
		6,71,502.00	1,12,219.00	5,59,283.00 Dr
Jenraciation Account	na College	4,78,078.00		4,78,078.00 Dr
Depreciation Account Intelligence	0	53,27,565.00	19,25,283.00	34,02,282.00 Dr
Grand Total	ns College or	3,82,15,530.23	50 33 505 30 3	
(0)	Na Na S	(92,10,000.25	00,00,000.20	,31,81,945.03 Dr
103 1	W W/ 15	\\\\\\\\\\\\\\\\\\\\\\\\\\\\\\\\\\\\\\		

्राच्या राज्यस्थित ह्यानास्थलन्त्रीयाचे **व्यवस्थानिक स्था**र्थ





Fees

Group Summary 1-Apr-2019 to 31-Mar-2020

Particulars	Closing Balance
	Debit Credit
FY Fees F.Y. Development Fund F.Y.Tuition Fees	83,07,94 8,18,77
L.Y.Development Fund L.Y. Tuition Fees	74,89,17 65,09,64 6,47,04
SY Fees S.Y.Development Fund S.Y.Tuition Fees	58,62,600 72,15,53 5,90,689
TY Fees T.Y.Development Fund T.Y.Tuition Fees	66,24,846 66,64,543 6,61,232
Grand Total	60,03,311 2,86,97,668





unbana Copege of Englosociang, Mogana matter





Cummins College of Engineering, Nagpur No.89 Nagpur

Indirect Incomes

Group Summary 1-Apr-2019 to 31-Mar-2020

Particulars	Closina	Balance
	Debit	The same of the sa
Other Income	Jour	Credit
Admission Cancellation Charged Received		1,15,863.00
Bank Interest Received		2,712.00
Fees Forfieted		48,112.00
Interest Accrued on MSEB Deposit		11,608.00
Library Book Fine		24,938.00
Misc. Receipts		17,184.00
Rounding Off A/c		11,302.00
Sale of Admission Form		7.00
Sale of Admission Forms		47,000.00
Grand Total		47,000.00
		1,62,863.00

Dr. Milind Khanapurkar

Dr. Millind Khanapurkar Principal Maharshi Karve Stree Shikshan Sanetha's Cummins College of Engineering for Women Hingna, Nagpur-441110.









Cummins College of Engineering, Nagpur No.89 Nagpur

Trial Balance

1-Apr-2019 to 31-Mar-2020

Particulars	Opening	Transa	ctions	Page Closing
	Balance	Debit	Credit	Balance
Capital Account	4,01,59,956.00 Cr	32,99,975.00	86 41 002 00	4,55,01,073.00 C
Depreciation Fund	3,92,19,302.00 Cr	22,15,383.00	64 12 157 00	4,34,16,076.00 C
Depreciation Fund on DIK	28,148.00 Cr	5,353.00	12,863.00	
Depreciation Fund on Own Asset	3,85,79,966.00 Cr	19,25,283.00		35,658.00 C 4,19,82,248.00 C
Depreciation Fund Specific Donation	6,11,188.00 Cr	2,84,747.00	10,71,729.00	
Non Current Liabilities	9,40,654.00 Cr	10,84,592.00		13,98,170.00 C
Non Recurring DIK Utilised	23,872.00 Cr	12,863.00	22,28,935.00	20,84,997.00 C
Non Recurring Specific Donation Utilised	9,16,782.00 Cr	10,71,729.00	6,882.00 22,22,053.00	17,891.00 C
urrent Liabilities	74,40,424.90 Cr	2,75,65,271.50	The state of the s	20,67,106.00 C
Duties & Taxes	10,662.00 Cr	12,76,578.00	2,72,21,453.75 13,51,368.00	70,96,607.15 C
GST	10,662.00 Cr	1,99,333.00	2,18,857.00	85,452.00 C
CGST	5,331.00 Cr	99,666.50	1,09,428.50	30,186.00 C
SGST	5,331.00 Cr	99,666.50	1,09,428.50	15,093.00 C
TDS	7,777,1137,41	10,77,245.00		15,093.00 C
TDS on Contractor		1,30,496.00	11,32,511.00	55,266.00 C
TDS on Professional Fees		2,00,478.00	1,54,297.00	23,801.00 C
TDS on Salary		7,46,271.00	2,31,943.00	31,465.00 C
Deposits From Others	27,358.00 Cr		7,46,271.00	Service and the service of the servi
Secuirty Deposit From Suppliers	27,358.00 Cr	21,208.00		6,150.00 C
Deposits From Students		21,208.00		6,150.00 C
Caution Money Deposit	12,29,075.00 Cr	58,376.00	2,77,000.00	14,47,699.00 C
Library Deposit	11,45,000.00 Cr	12,000.00	2,14,000.00	13,47,000.00 C
	84,075.00 Cr	46,376.00	63,000.00	1,00,699.00 Cr
ndirect Receipts & Payments	59,855.00 Cr	9,29,656.00	9,33,001.00	63,200.00 Cr
Salary Deductions	59,855.00 Cr	9,29,656.00	9,33,001.00	63,200.00 CI
House Rent Recovery		13,500.00	13,500.00	
Mediclaim		55,784.00	55,784.00	
Other Deduction		36,874.00	36,874.00	
Profession Tax	13,200.00 Cr	1,60,100.00	1,59,700.00	12,800.00 Cr
Provident Fund - Employee's Contri	46,655.00 Cr	6,63,398.00	6,67,143.00	50,400.00 Cr
Other Current Liabilities	53,20,640.90 Cr	1,01,44,076.00	1,01,94,853.25	THE SHELLOW LONDON DESCRIPTION OF THE PARTY
Alumnae Association		301,711,010.00	200.00	53,71,418.15 Cr
Amounts Payable	4,16,510.00 Cr	14,13,014.00	12,37,886.00	200.00 Cr 2,41,382.00 Cr
Fee Refundable	10,82,967.90 Cr	3,91,951.00	6,89,580.25	
Prepaid Fees	85,357.00 Cr	1,028.00	10,000.00	13,80,597.15 Cr 94,329.00 Cr
Provision For Expenses	34,83,195.00 Cr	83,38,083.00	82,30,102.00	Control of the Contro
Staff Contingency Fund	2,52,611.00 Cr	55,55,555.00	27,085.00	33,75,214.00 Cr
Recurring Grants Unutilised	15,949.00 Cr	4,000.00		2,79,696.00 Cr
Other Grants-Recurring Unutilised	15,949.00 Cr	4,000.00	2,960.00	14,909.00 Cr
choarships & Freeships		Color Color	2,960.00	14,909.00 Cr
Other Schoarships	97,849.00 Cr	58,33,676.50	57,89,815.50	53,988.00 Cr
EBC Scholarships	,,,,,,,,,,,,,,,,,,,,,,,,,,,,,,,,,,,,,,,	17,58,081.25	17,58,081.25	
Samaj Kalyan Scholarships & Freeships	07000	17,58,081.25	17,58,081.25	A COLORADO
Samaj Kalyan (Excess Amt Received)	97,849.00 Cr	39,71,295.25	38,73,446.25	
S.K.N.T. Schoarship	97,849.00 Cr	97,849.00		**************************************
S.K.O.B.C. Freeship		1,28,651.50	1,28,651.50	
S.K.O.B.C. Preesnip S.K.O.B.C. Schoarship		6,64,420.50	6,64,420.50	
		17,38,939.75	17,38,939.75	
S.K.S.B.C. Scholarship		77,962.00	77,962.00	
S.K.S.C. Freeship		1,00,686.50	1,00,686.50	
S.K.S.C. Scholarship		6,22,342.50	6,22,342.50	
S.K.S.T. Schoarship Strodely ann		5,40,443.50	5,40,443.50	
Interest on Endownment Scholarship		1,04,300.00	1,58,288.00	53,988.00 Cr
Mingra.			.,,,, -, -, -, -, -, -, -, -,	10 00,000,00

4,76,00,380.90 Cr

3,08,65,246.50

3,58,62,545.75 5,25,97,680.15 Cr

engnih supeh

Cummins College of Engineering, Nagpur No.89 Trial Balance: 1-Apr-2019 to 31-Mar-2020

Particulars	Opening	Tran	sactions	Page 2 Closing
	Balance Debit		Credit	Balance
Brought Forward	4,76,00,380.90 (cr 3,08,65,246.	50 3,58,62,545.75	5 5,25,97,680.15 Cr
University / Board Payments	23,441.00 0	r 19,39,776.0	00 19,22,316.00	E 004 00 0
Exam Fees Payable	16,481.00 0			
Payable F.Y.Exam Fees	690.00 D	S. C. William W. C. W.		
Payable L. Y. Exam Fees		4,58,123.0		
Payable S.Y.Exam Fees	11,596.00 0	r 4,82,846.0		
Payable T.Y. Exam Fees	5,575.00 C			
Revaluation Fees Payable	The state of the state of	42,890.0		
Payable F.Y.Revaluation Fees		12,330.0		
Payable L.Y.Revaluation Fees		2,100.0		
Payable S.Y.Revaluation Fees		20,320.0	0 20,320.00	
Payable T.Y.Revaluation Fees		8,140.0		
Other Fees Payable to University	6,960.00 C	r 6,960.0		
Bhaubij Donation Received		29,99,221.0		
Specific Donation Unutilised-Non Recurring	6,07,785.00 C	r 22,53,799.0		
Specific Donation Unutilised-Recurring	47,810.00 C			
Fixed Assets			- 1- 11-00.00	47,810.00 Cr
Fixed Assets-DIK	5,80,33,224.97 D	***************************************		6,22,37,452.97 Dr
Equipment - DIK	52,020.00 D)	53,549.00 Dr
Mechanical Lab Equipments (DIK)	32,000.00 D			32,000.00 Dr
Library Books -DIK	32,000.00 Di			32,000.00 Dr
Library Books General (DIK)	20,020.00 Di			21,549.00 Dr
Fixed Assets-Own	20,020.00 Di	.,)	21,549.00 Dr
	5,62,24,295.97 Dr)	5,86,08,555.97 Dr
Computers-Own	97,30,683.50 Dr)	97,34,183.50 Dr
Computer Lab Computers (Own)	13,11,220.00 Dr			13,14,720.00 Dr
Electronics Lab Computers (Own)	16,500.00 Dr			16,500.00 Dr
Office / Others Computers (Own)	84,02,963.50 Dr			84,02,963.50 Dr
Equipment -Own	2,42,35,040.88 Dr	, , , , , , , , , , , , , , , , , , , ,		2,64,60,681.88 Dr
Allied Lab Equipments (Own)	12,75,125.63 Dr			12,75,125.63 Dr
Computer Lab Eqquipments (Own)	18,600.00 Dr			18,600.00 Dr
Electrical Lab Equipments (Own)	45,72,204.00 Dr			45,72,204.00 Dr
Electronics Lab Equipments (Own)	6,970.00 Dr			6,970,00 Dr
Mechanical Lab Equipments(Own)	69,52,872.25 Dr			69,52,872.25 Dr
Net Working Project Equipments(Own)	1,36,023.00 Dr			1,36,023.00 Dr
Office/ Other Equipments(Own)	1,12,73,246.00 Dr	22,25,641.00		1,34,98,887.00 Dr
Library Books -Own	30,26,141.00 Dr	5,096.00		30,31,237.00 Dr
Library Books General (Own)	28,63,649.00 Dr	5,096.00		28,68,745.00 Dr
Library Books Students (Own)	1,62,492.00 Dr			
Furniture & Fixtures (Own)	1,84,72,430.59 Dr	1,50,023.00		1,62,492.00 Dr
Vehicles (Own)	7,60,000.00 Dr	1,00,020.00		1,86,22,453.59 Dr
Fixed Assets-SD	15,27,970.00 Dr	19,37,306.00		7,60,000.00 Dr
Computers-Specific Donation	13,19,500.00 Dr	1,48,680.00		34,65,276.00 Dr
Computer Lab Computers (SD)	9,42,500.00 Dr	1,40,000.00		14,68,180.00 Dr
Electronics Lab Computers (SD)	3,77,000.00 Dr			9,42,500.00 Dr
Networking Project Computers (SD)	-,,	1,48,680.00		3,77,000.00 Dr
Equipment -Specific Donation	2,08,470.00 Dr	17,88,626.00		1,48,680.00 Dr
Electronics Lab Equipments (SD)		2,91,292.00	The second secon	19,97,096.00 Dr
Mechanical Lab Equipments (SD)	2,08,470.00 Dr	13,06,260.00		2,91,292.00 Dr
Office/ Other Equipments (SD)	general (), her more than	1,91,074.00		15,14,730.00 Dr
Vork in Progress	2,28,939.00 Dr	55,783.00	4 74 050 00	1,91,074.00 Dr
rrent Assets	· ca wa ii.		1,74,650.00	1,10,072.00 Dr
eposits (Asset) College of	1,10,62,714.52 Dr	13,03,62,079.20	13,08,29,508.98 1,	05,95,284.74 Dr
eposits (Asset) Deposits- Electrony	1,87,452.00 Dr	77,500.00		2,64,952.00 Dr
1 8 6	1,85,452.00 Dr	77,500.00	The same of the sa	2,62,952.00 Dr
sphone Hingna	1,500.00 Dr			1,500.00 Dr
Milind Khanapurkar Principal	500.00 Dr			500.00 Dr
Milind Khanapurkar Principal Principal Care Stres Shikshan Sanetha's close of Engineering for Women clings of Engineering for Women clings, Nagpur-44118.				JUU.UU DI

wagen in

n kelangan tengan ay serjala ng melingan belangan belangan belangan belangan belangan penggan belangan penggan

Cummins College of Engineering, Nagpur No.89

Particulars	Opening	Trans	actions	Page 3	
	Balance	Debit	Credit	Balance	
Brought Forward	2,14,95,558.59 Dr	16,56,06,203.70	16,68,66,704.73	3 2,02,35,057.56 Dr	
Loans & Advances (Asset)	18,00,000.00 Dr	19,02,273.00	34,92,793.00	2 00 400 00 0	
Advance to Staff	1,79,000.00 Dr	17,90,893.00		and the same of th	
Advance for Expenses to Staff	**************************************	15,55,893.00			
Diwali Advance	1,79,000.00 Dr	2,35,000.00			
Advance to Supplier	16,21,000.00 Dr	1,11,380.00			
Advance to Supplier	16,21,000.00 Dr	1,11,380.00	16,40,400.00		
Cash-in-hand	7,396.00 Dr	80,15,136.00	80,20,636.00		
Cash In Hand	7,396.00 Dr	80,14,372.00	80,19,872.00		
Revenue Stamp		764.00	764.00		
Bank Accounts	7,88,581.77 Dr	9,35,73,559.95	9,31,90,348.23		
Axis SB A/c No.31194	5,58,354.88 Dr	8,34,39,431.20	8,37,68,597.05	The state of the s	
UCO SB A/c No.10846	54,810.89 Dr	1,01,14,416.75	93,40,751.18	Control of the Contro	
Union Bank A/c No.33743	38,358.00 Dr	14,468.00	93,40,731.10	The second secon	
Union Bank of India A/c No.32629	17,443.00 Dr	3,603.00		52,826.00 Dr	
Union Bank of India A/c No.34710- PM YUVA	1,19,615.00 Dr	1,641.00	81,000.00	21,046.00 Dr	
Fees Receivable	80,45,264.75 Dr	2,64,54,731.25			
Fees Receivable From Samaj Kalyan	53,56,280.25 Dr	1,45,66,271.50	2,59,53,985.75	85,46,010.25 Dr	
FY Fees Receivable From Samaj Kalyan	14,14,354.75 Dr	48,22,239.50	1,41,31,224.00	57,91,327.75 Dr	
LY Fees Receivable From Samaj Kalyan	14,12,752.75 Dr	33,11,483.00	37,12,242.00	25,24,352.25 Dr	
SY Fees Receivable From Samai Kalyan	12,67,718.75 Dr	32,02,433.75	40,55,458.00	6,68,777.75 Dr	
TY Fees Receivable From Samaj Kalyan	12,61,454.00 Dr	32,30,115.25	31,50,146.75	13,20,005.75 Dr	
Fees Receivable From Students	26,88,984.50 Dr	1,18,88,459.75	32,13,377.25	12,78,192.00 Dr	
FY Fees Receivable From Students	3,77,227.00 Dr		1,18,22,761.75	27,54,682.50 Dr	
LY Fees Receivable From Students	6,64,900.00 Dr	41,50,867.25	41,69,296.75	3,58,797.50 Dr	
SY Fees Receivable From Students	11,11,878.50 Dr	26,16,052.50	24,76,763.50	8,04,189.00 Dr	
TY Fees Receivable From Students	5,34,979.00 Dr	28,42,421.25	30,37,924.50	9,16,375.25 Dr	
ther Current Assets	1,16,592.00 Dr	22,79,118.75	21,38,777.00	6,75,320.75 Dr	
Amounts Receivable	1,16,592.00 Dr	1,88,290.00	95,273.00	2,09,609.00 Dr	
Prepaid Expenses	1,10,392.00 DF	1,30,707.00	95,273.00	1,52,026.00 Dr	
DS Receivable	44 770 00 0	57,583.00		57,583.00 Dr	
TDS Receivable	14,779.00 Dr	2,494.00	17,273.00		
	14,779.00 Dr	2,494.00	17,273.00	Auctions	
niversity/ Board Exam Exps Receivable NSS Expenses Receivable	1,02,649.00 Dr	1,48,095.00	59,200.00	1,91,544.00 Dr	
Div Every Evn Penninghla and Tarre Order	25,637.00 Dr	16,435.00	9,200.00	32,872.00 Dr	
niv. Exam Exp. Receivable: 2nd Term Current Yr		82,477.00	50,000.00	32,477.00 Dr	
Univ. Exam Exp. Receivable: Last Yr.	77,012.00 Dr	49,183.00		1,26,195.00 Dr	
nch / Divisions	42,07,12,973.00 Cr	1,05,24,727.00	5,92,11,562.00		
C Claim		1,12,667.00	1,12,667.00	46,93,99,808.00 Cr	
ITC Claim (CGST)	- MACCONDON	53,031.00	53,031.00	***************************************	
TC Claim (IGST)		6,605.00	6,605.00		
ITC Claim (SGST)		53,031.00	53,031.00		
K.S.S.S.	41,37,97,438.00 Cr	95,66,475.00		16 10 20 002 00 0-	
KSSS Girls Hostel, Nagpur No.90		5,29,341.00	4,78,877.00	16,18,30,963.00 Cr	
agpur Project, Nagpur No.83	70,85,535.00 Cr	3,16,244.00	8,50,018.00	50,464.00 Dr	
bai Nargundkar Nursing College BSC, Nagpur No.86	1,70,000.00 Dr	0,10,271.00	1,70,000.00	76,19,309.00 Cr	
ct Incomes					
es		1,80,73,054.00	4,67,70,722.50 2	,86,97,668.50 Cr	
Y Fees	Affebreau a conse	1,80,73,054.00	4,67,70,722.50 2	,86,97,668.50 Cr	
	- CONTRACTOR OF THE CONTRACTOR	65,79,236.50	1,48,87,176.50	83,07,940.00 Cr	
F.Y.Tuition Fees		2,93,329.00	11,12,099.00	8,18,770.00 Cr	
Y Fees		62,85,907.50	1,37,75,077.50	74,89,170.00 Cr	
L. Y Development Eineliese of	pengin tracenting.	39,30,767.00	See the company of th	65,09,648.50 Cr	
L. Y. Tuition Feet		2,20,599.00	8,67,639.00	6,47,040.00 Cr	
The rest of the second		37,10,168.00	A CONTRACT OF THE PARTY OF THE	58,62,608.50 Cr	
F.Y. Development Fund F.Y. Tuition Fees L.Y. Development Fund L.Y. Tuition Fees Hingna,				71	

engnit o

7

Carried Over

39,92,17,414.41 Cr 24,83,29,035.20 28,15,10,980.23 43,23,99,359.44 Cr

*

engnik og engnik


Cummins College of Engineering, Nagpur No.89

Particulars	Opening	Transa	ctions	Page 5	
	Balance	Debit	Credit	Balance	
Brought Forward	39,92,17,414.41 Cr	24,83,29,035.20	28,15,10,980.23	43,23,99,359.44 C	
Interest Accrued on MSEB Deposit			24,938.00	24,938.00 C	
Library Book Fine			17,184.00		
Misc. Receipts		13,952.00	25,254.00		
Rounding Off A/c		19.00	26.00		
Sale of Admission Form		,	47,000.00		
Sale of Admission Forms	des		47,000.00		
Indirect Expenses		2 92 45 520 22		TO THE RESERVE OF THE PARTY OF	
Establishment Expenses	/446	3,82,15,530.23	50,33,585.20	3,31,81,945.03 D	
Office Expenses		3,24,09,887.23	31,08,302.20	2,93,01,585.03 D	
Audit Fee	About	2,13,90,337.23	23,61,820.20	1,90,28,517.03 D	
Bank Charges		1,97,800.00	37,114.00		
Courier Expenses		21,742.23	2,439.20	19,303.03 D	
Electricity Expenses		370.00		370.00 Di	
Entertainment Expenses		33,28,702.00	5,09,283.00	28, 19,419.00 Di	
Function Expenses		1,75,063.00	55,432.00	1,19,631.00 Di	
Ground Maintenance Expenses		2,77,688.00	66,059.00	2,11,629.00 DI	
Houses Kooping Eventses		7,20,000.00		7,20,000.00 Di	
Houses Keeping Expenses		11,78,840.00	90,287.00	10,88,553.00 Dr	
Infrastructure Facility Expenses		1,02,76,050.00		1,02,76,050.00 Dr	
Insurance Expenses		86,513.00	30,271.00	56,242.00 Dr	
Internet Expenses		3,16,027.00	4,562.00	3,11,465.00 Di	
Microsoft License Fee - Expenses		1,69,920.00	1,560.00		
NAAC Expenses		300.00	1,000.00	1,68,360.00 Dr	
News Papers & Periodicals Expenses		14,470.00		300.00 Dr	
Office Expenses		37,125.00	1 007 00	14,470.00 Dr	
Postage Expenses		15,297.00	1,807.00	35,318.00 Dr	
Professional Charges Paid		4,130.00	00.00	15,297.00 Dr	
Sanitation Expenses			32.00	4,098.00 Dr	
Security Expenses		6,92,000.00		6,92,000.00 Dr	
Seminar Expenses		14,11,464.00	1,09,532.00	13,01,932.00 Dr	
Software Expenses		8,26,034.00	3,60,666.00	4,65,368.00 Dr	
Subscription for Journal		10,84,268.00	10,80,785.00	3,483.00 Dr	
Telephone Expenses		1,63,276.00	344.00	1,62,932.00 Dr	
Wastage Management Expenses		10,258.00		10,258.00 Dr	
Website Development Expenses		3,60,000.00		3,60,000.00 Dr	
Drinting & Otalian		23,000.00	11,647.00	11,353.00 Dr	
Printing & Stationery		9,33,533.00	47,933.00	8,85,600.00 Dr	
Binding Expenses		300.00		300.00 Dr	
Printing Expenses		7,65,443.00	39,044.00	7,26,399.00 Dr	
Stationary Expenses		1,37,478.00		THE COURSE OF STREET SHAPE THE PROPERTY.	
Xeroxing Expenses		30,312.00	1,439.00	1,36,039.00 Dr	
Repairs & Maintenance			7,450.00	22,862.00 Dr	
Equipment AMC Expenses	-	51,86,246.00	2,25,377.00	49,60,869.00 Dr	
R & M - Building		1,65,346.00	36,868.00	1,28,478.00 Dr	
R & M - Computer		15,21,416.00	2,075.00	15,19,341.00 Dr	
R & M - Electrical		2,52,909.00	5,198.00	2,47,711.00 Dr	
R & M - Equipment		8,31,657.00	1,066.00	8,30,591.00 Dr	
R & M - Furniture & Fixture		2,01,525.00	1,00,254.00	1,01,271.00 Dr	
R & M - Others		7,12,510.00	58.00	7,12,452.00 Dr	
R & M - Vehicle	. 1	9,30,024.00	53,774.00	8,76,250.00 Dr	
Software AMC Expenses	Kinhina	5,52,859.00	1,632.00	5,51,227.00 Dr	
	Dr. Milind Khanapurkar	18,000.00	24,452.00	6,452.00 Cr	
Travelling & Conveyance	Principal Maharshi Karve Stree Shikshan Sanetha's Cummins College of Engineering for Women	48,99,771.00		44,26,599.00 Dr	
Bus Transport Charges Paid	Cummins College of Engineering for Women Hingna, Nagpur-441110.	41,39,618.00	The state of the s		
Conveyance Expenses		83,601.00	0,00,000.00	37,78,665.00 Dr	
Bus Transport Charges Paid Conveyance Expenses 1999 1		00,001.00		83,601.00 Dr	



Cummins College of Engineering, Nagpur No.89

Particulars	Opening	Transa	Transactions		
	Balance	Debit	Credit	Closing Balance	
Brought Forward	39,92,17,414.41 Cr	28,65,44,565.43	28,65,44,565.43	39,92,17,414.41 Cr	
Transport & Octroi Expenses Travelling Expneses Amounts Written Off Depreciation Account Profit & Loss A/c Grand Total	39,92,17,414.41 Dr	5,050.00 6,71,502.00 4,78,078.00 53,27,565.00	1,12,219,00 19,25,283.00	5,050.00 Dr 5,59,283.00 Dr 4,78,078.00 Dr	
Olding Total		28,65,44,565.43	28,65,44,565,43	The second secon	



MKSSS's, Cummins College of Engg. for Women Hingna, Nagpur-441110



MKSSS CUMMINS COLLEGE OF ENGINEERING FOR WOMEN, NAGPUR STATEMENT OF RECEIPTS AND PAYMENTS FOR YEAR ENDED ON 31ST MARCH 2020

RECEIPTS	SCH	AMOUNT (RS.)	AMOUNT (RS.)	PAYMENTS	SCH	AMOUNT (RS.)	AMOUNT (RS.)
Opening Balances	A		795,978	Fixed Assets	I		2,599,380
Fees	В		13,629,309	Establishment Expenses	J		64,592,852
Grants	С		2,960	Educational Expenses	к		10,064,844
Income From Other Sources	D		89,800	Advances	L		1,901,273
Interest on Saving Bank			48,112	Deposit Refunded	F		157,084
M.K.S.S.S HO : Received during the year		57,600,000	M. X	Indirect Payments	G		4,490,636
Paid during the year		9292900.00	48,307,100				
MKSSS Nagpur Prakalp: Received during the year Paid during the year		666282.00 274194.00		Provision for Expenses Paid Grants	С	s.	3,483,195 4,000
<u>Sitabai B.Sc Nursing</u> Received during the year Paid during the year		170,000	170,000	Fee Receivable(Students)			16,262
MKSSS Girls Hostel: Received during the year Paid during the year		464263.00 444527.00	19,736	196.0		1 30 8 2	
Advances	L		1,723,682				
Donations	E		3,700,153				
Deposit Received	F		241,000				
Indirect Receipts	G		13,920,275	Closing Balance	A		1,173,689
Fee Receivable(SK) Fee Receivable(Students)		4169729.25 1273294.25	5,443,024				
TOTAL RS.			88,483,216	TOTAL RS.	1		88,483,216

For G. D. Apte & Co. Chartered Accountants Firm Reg. No. 100515W

S. S. Peshwe Partner Membership No. 121546

Place-pune.

APTE & CO. A SILE

Dr. B. P. Joshi
(Principal)

MKSSS's, Cummins College of Engg. for Women
Hizgna, Nagpur-441110

2 3 SEP 2020

Dr. Millind Khanapurkar Principal Maharshi Karvo Stree Shikshan Sanetha's Cummins College of Engineering for Women Hingan, Nagpur-441110.

Dr. E. P. Joahl
(Principal)
##555's, (warmer folloge of Imag. for Women

History Nugger-441110

And the second of the second o

2 J SEF 700

SCHEDULES TO AND FORMING PART OF STATEMENT OF RECEIPTS & PAYMENTS FOR THE YEAR ENDED ON 31st MARCH 2020

Schedule A : Opening Balances

Particulars	Opening Balance Amount (Rs.)	Closing Balance Amount (Rs.)	
A)Cash in Hand	7,396.00	1,896.00	
C) <u>Bank Balances</u> : Axis SB A/c No.31194 UCO SB A/c No.10846 Union Bank A/c No.33743	558,354.88 54,810.89 38,358.00	229,189.03 828,476.46 52,826.00	
Union Bank of India A/c No.32629 Union Bank of India A/c No.34710- PM YUVA	17,443.00 119,615.00	21,046.00 40,256.00	
TOTAL Rs.	795,977.77	1,173,689.49	

Schedule B: Fees

Particulars	Amount (Rs.)
Fees	13,877,445.50
SUB-TOTAL	13,877,445.50
Less : Fees refunded to students Less : Fees refunded to Samaj Kalyan	248,137.00
SUB-TOTAL	248,137.00
TOTAL Rs.	13,629,308.50

Schedule C: Grant Received

Particulars	Amount (Rs.)
Salary Grant	
Non Salary Grant	
Any other Grant:	
Recurring Grant	2,960.00
Non Recurring Grant	2,000.00
SUB-TOTAL	2,960.00
Less : Grant Refunded	4,000.00
TOTAL Rs.	(1,040.00





Dr. Milind Khanapurkar Principal Idharshi Karvo Stree Shikshan Sanetha's Jummins College of Engineering for Women Hingna, Nagpur-44110. The state of the second of the



Schedule D: Income from Other Sources

Particulars	Amount (Rs.)
Admission Cancellation Charged Received	2,895.00
Exam Form Processing Fees Received	18,375.00
Library Book Fine	17,184.00
Misc. Receipts	4,342.00
Rounding Off A/c	3.50
Sale of Admission Form	47,000.00
TOTAL Rs.	89,799.50


Schedule E : Donations (Received from Samstha)

Particulars	Amount (Rs.)
Specific Donations	
Recurring	1,895,851
Non Recurring	1,646,014
Interest on Endowment	158,288
Donation in Kind	
Recurring	
Non Recurring	
TOTAL Rs.	3,700,153

Schedule F: Deposit

Particulars	Receipts Amount (Rs.)	Payments / Refund Amount (Rs.)	
I) Deposit from Students Caution Money Deposit Library Deposit	178,000 63,000	12,000 46,376	
Sub-Total	241,000	58,376	
II) Deposit from others Deposits Electricity		77,500	
Secuirty Deposit From Suppliers Sub-Total	-	21,208 98,708	
TOTAL Rs.	241,000	157,084	







Schedule G: Indirect Receipts & Payments

Deutieuleus	Receipts Amount	Payments Amount	
Particulars	(Rs.)	(Rs.)	
Alumni Assocation Fee	200.00		
Bhaubij Donation Received	2,999,221.00		
Mediclaim	55,784.00	55,784.00	
EBC Scholarship	1,286,236.50		
CGST	8,217.00	46,635.50	
SGST	8,217.00	46,635.50	
House Rent Recovery	13,500.00	13,500.00	
Profession Tax	146900.00	160100.00	
Provident Fund - Employee's Contri	616743.00	663398.00	
Other Deduction	36874.00	36874.00	
Amount Receivable	79,681.00	14,000.00	
Fee Refundable	458,983.50	174,291.00	
S.K. Scholarship	3,873,446.25		
NSS Expenses Receivable	9,200.00	5,535.00	
Univ. Exam Exp. Receivable: 2nd Term Current Yr	50,000.00	82,477.00	
Staff Contigency	8,710.00		
Univ. Exam Exp. Receivable: last year	3 1 1 1 1 1 1 1 1	49,183.00	
Amounts Payable	1235486.00	147250.00	
TDS on Contractor	149,361.00	130,496.00	
TDS on Professional Fees	216,318.00	200,478.00	
TDS on Salary	746,271.00	746,271.00	
University Exam Fee Payable	1,878,036.00	1,874,978.00	
Revaluation Fees	42,890.00	42,750.00	
TOTAL Rs.	13,920,275.25	4,490,636.00	

Schedule H: Assets Written off

Particulars	Amount (Rs.)
	8 2° 1° 1
TOTAL Rs.	





Dr. Milind Khanapurkar Principal Maharshi Karve Stree Shikshan Sanetha's Cummins College of Engineering for Women



SCHEDULES TO AND FORMING PART OF STATEMENT OF RECEIPTS & PAYMENTS FOR THE YEAR ENDED ON 31st MARCH 2020

Schedule I: Fixed Assets

Particulars	Amount Rs.	Amount Rs.
Computers		
Computer	3,500.00	
Networking Equipments	148,680.00	
		152,180.00
Furniture & Fixtures	1	
Furniture, Fixture & Dead stock	37,575.00	37,575.00
Equipments	1 10 10 10 10 10 10 10 10 10 10 10 10 10	
Office/Others Equipments	560,120.00	
Electronic Labs Equiptment	291,292.00	
Mechanical Labs Equipments	1,306,260.00	
Office/Others Equipments	191,074.00	
		2,348,746.00
Work in Progress		55,783.00
Library Books	5,096.00	5,096.00
	27 58 1	
Total Rs.		2,599,380.00

Schedule J: Establishment Expenses


1: Salaries

Particulars	Amount Rs.
Salary Administration	5317234.00
Salary Administration (Technical)	3947010.00
Salary Teaching	17780240.00
Contribution to Retirement Benefits	5018980.00
Encashment Leave	268191.00
Gratuaty Contribution	1078812.00
Mediclaim Policy	303932.00
PF Admin Charges	26211.00
EDLI Charges	24801.00
PF Employer Contribution	595220.00
Staff Improvement/ Welfare Expenses	291440.00
Honorarium	364941.00
Sub-Total Rs.	35,017,012.00





Dr. Milind Khanapurkar Principal Maharshi Karve Stree Shikahan Sanetha' Cummina College of Engineering for Womer Hingan, Nagpur-441119.





II - Establishment Expenses

	Particulars	Amount Rs.
Audit Fee		35400.00
Bank Charges		19303.03
Courier Expenses		370.00
Electricity Expenses		2666510.00
Entertainment Expenses		120240.00
Function Expenses		196716.00
Ground Maintenance Expenses		720000.00
Houses Keeping Expenses		1006822.00
Infrastructure Facility Expenses		10276050.00
Insurance Expenses		86513.00
Internet Expenses		316027.00
Microsoft License Fee - Expenses		169920.00
NAAC Expenses		300.00
News Papers & Periodicals Expenses		12258.00
Office Expenses		36325.00
Postage Expenses		15297.00
Professional Charges Paid		4130.00
Sanitation Expenses		692000.00
Security Expenses		1022588.00
Seminar Expenses		465191.00
Software Expenses		1075942.00
Subscription for Journal		163276.00
Telephone Expenses		9658.00
Wastage Management Expenses		360000.00
Website Development Expenses		23000.00
Binding Expenses	*	300.00
Printing Expenses		728159.00
Stationary Expenses		137478.00
Xeroxing Expenses		23112.00
Bus Transport Charges Paid	r , '	3501743.00
Conveyance Expenses		81903.00
Transport & Octroi Expenses		5050.00
Travelling Expneses		614101.00
	Sub-Total Rs.	24,585,682.03


III - Establishment Expenses

Particulars		Amount Rs.
	0.	* n win Schape in
	Sub-Total Rs.	





Dr. Milind Khanapurkar Principal Maharshi Karvo Stros Shikshan Sanetha's Cummins College of Engineering for Women Hingna, Nagpur-441110.





IV - Repairs And Maintenance

	Amou	Amount Rs.	
Equipment AMC Expenses		11	4636.00
R & M - Building		152	1416.00
R & M - Computer		24	9519.00
R & M - Electrical		83	1657.00
R & M - Equipment		20	1525.00
R & M - Furniture & Fixture		69	5272.00
R & M - Others		85	3784.00
R & M - Vehicle		50	4349.00
Software AMC Expenses		1	8000.00
	Sub-Total Rs.	4,990	,158.00
Living to the state of the stat	Total (I+II+III+IV)	64,592	,852.03

Schedules K: Educational Expenses

AND FEMALES	Amount Rs.	
Electronics Lab. Expenses	·	202,953.00
Mechanical Lab Expenses		20,288.00
Networking Dept. Expenses		3,540.00
Training & Placement Expenses		54,833.00
Workshop Expenses		40,022.00
Admission Processing Fee Expenses		55,593.00
Educational Tours Expenses		14,936.00
Education Fair Expenses		864,000.00
Gathering Expenses		677,178.00
Placement Expenses		508,502.00
Project Expenses		48,611.00
Scholarship to Students		1,288,000.00
Sports Expenses		86,997.00
Student Activity Expenses		438,449.00
Student Facility Expenses		720,000.00
Registration Fee		84,110.00
University Committee Expenses		9,177.00
Affiliation Fee		80,389.00
Admission Campaign		4,867,266.00
	Total Rs.	10,064,844.00

Schedules L : Advances

Particulars	Receipts	Payments Amount Rs.	
ratuculais	Amount Rs.		
Advance for Expenses to Staff	1,407,782.00	1,555,893.00	
Diwali Adv	296,500.00	235,000.00	
Advance to Suppliers	19,400.00	110,380.00	
Total Rs.	1,723,682.00	1,901,273.00	

Hingna, Nagpur CO. APTE & CO. X SIL

Dr. Milind Khanapurkar Principal Maharshi Karvs Stree Shikishan Sanetha Cummins College of Engineering for Wome Hinna. Nappur-43111



Cummins College of Engineering, Nagpur No.89 Nagpur

Receipts and Payments 1-Apr-2019 to 31-Mar-2020

Receipts	1-Apr-2019 to 31-Mar-2020	Payments	Page 1 1-Apr-2019 to 31-Mar-2020
Opening Balance	7,95,977.77	Current Liabilities	79,06,220.00
Bank Accounts	7,88,581.77	Duties & Taxes	11,70,516.00
Axis SB A/c No.31194	5,58,354.88	GST	93,271.00
UCO SB A/c No.10846	54,810.89	CGST	46,635.50
Union Bank A/c No.33743	38,358.00	SGST	46,635.50
Union Bank of India A/c No.32629	17,443.00	TDS	10,77,245.00
Union Bank of India A/c No.34710- PM YUVA	1,19,615.00	TDS on Contractor	1,30,496.00
Cash-in-hand	7,396.00	TDS on Professional Fees	2,00,478.00
Cash In Hand	7,396.00	TDS on Salary	7,46,271.00
Current Liabilities		Donosita From Others	21,208.00
Bhaubij Donation Received	1,77,25,507.25	Secuirty Deposit From Suppliers	21,208.00
Specific Donation Unutilised-Non Recurring	29,99,221.00	Deposits From Students	58,376.00
ACCES AND ACCES	16,46,014.00	Caution Money Deposit	12,000.00
Specific Donation Unutilised-Recurring	18,95,851.00	Library Deposit	46,376.00
Duties & Taxes	11,28,384.00	Indirect Receipts & Payments	9,29,656.00
GST	16,434.00	Salary Deductions	
CGST	8,217.00		9,29,656.00
SGST	8,217.00	House Rent Recovery	13,500.00
TDS	11,11,950.00	Mediclaim	55,784.00
TDS on Contractor	1,49,361.00	Other Deduction	36,874.00
TDS on Professional Fees	2,16,318.00	Profession Tax	1,60,100.00
TDS on Salary	7,46,271.00	Provident Fund - Employee's Contri	6,63,398.00
Deposits From Students	2,41,000.00	Other Current Liabilities	38,04,736.00
Caution Money Deposit	1,78,000.00	Amounts Payable	1,47,250.00
Library Deposit	63,000.00	Fee Refundable	1,74,291.00
Indirect Receipts & Payments	8,69,801.00	Provision For Expenses	34,83,195.00
Salary Deductions	8,69,801.00	Recurring Grants Unutilised	4,000.00
House Rent Recovery	13,500.00	Other Grants-Recurring Unutilised	4,000.00
Mediclaim	55,784.00	University / Board Payments	19,17,728.00
Other Deduction	36,874.00	Exam Fees Payable	18,74,978.00
Profession Tax		Payable F.Y.Exam Fees	4,73,480.00
Provident Fund - Employee's Contri	1,46,900.00	Payable L.Y.Exam Fees	4,56,511.00
Other Current Liabilities	6,16,743.00	Payable S. Y. Exam Fees	4,72,264.00
	17,03,379.50	Payable T.Y. Exam Fees	4,72,723.00
Alumnae Association	200.00	Revaluation Fees Payable	42,750.00
Amounts Payable	12,35,486.00	Payable F.Y.Revaluation Fees	
Fee Refundable	4,58,983.50	Payable L.Y.Revaluation Fees	12,300.00
Staff Contingency Fund	8,710.00		2,100.00
Recurring Grants Unutilised	2,960.00	Payable S.Y.Revaluation Fees	20,250.00
Other Grants-Recurring Unutilised	2,960.00	Payable T.Y.Revaluation Fees	8,100.00
Schoarships & Freeships	53,17,970.75	Fixed Assets	25,99,380.00
Interest on Endownment Scholarship	1,58,288.00	Work in Progress	55,783.00
Other Schoarships	12,86,236.50	Fixed Assets-Own	6,06,291.00
EBC Scholarships	12,86,236.50	Furniture & Fixtures (Own)	37,575.00
Samaj Kalyan Scholarships & Freeships	38,73,446.25	Computers-Own	3,500.00
S.K.N.T. Schoarship	1,28,651.50	Computer Lab Computers (Own)	3,500.00
S.K.O.B.C. Freeship	6,64,420.50	Equipment -Own	5,60,120.00
S.K.O.B.C. Schoarship	17,38,939.75	Office/ Other Equipments(Own)	5,60,120.00
S.K.S.B.C. Scholarship	77,962.00	Library Books -Own	5,096.00
S.K.S.C. Freeship	1,00,686.50	Library Books General (Own)	5.006.00
S.K.S.C. Scholarship	6,22,342.50	Fixed Assets-SD	19,37,306.00
S.K.S.T. Schoarship Ghodegaon	5,40,443.50	Computers-Specific Donation	1,48,680.00
Jniversity / Board Payments	19,20,926.00	Networking Project Computers (SD)	48,680.00
Exam Fees Payable	18,78,036.00	Fixed Assets-SD Computers-Specific Donation Networking Project Computers (SD)	70,000.00
Payable F.Y			Buller
la silind	4,72,780.00	Hingna,	in the second
W BANN	- 1	Nagpur Nagpur	For
Dr. Milind Khanapurkar		11 : 41	191

Calling to the Common RML Action Common Calling to the Calling to

Hingas Walls

And the Management of the case is the table

Cummins (College of	Engineering,	Nagpur No.89
-----------	------------	--------------	--------------

Receipts and Payments Receipts	1-Apr-2019 to 31-Mar-2020	Payments	Page 2 1-Apr-2019 to 31-Mar-2020
Brought Forward	1,85,21,485.02		1,05,05,600.00
Payable L.Y.Exam Fees	4,58,123.00	Equipment Cassific Denstion	47.00.606.00
Payable S.Y.Exam Fees	4,72,946.00	Equipment -Specific Donation	17,88,626.00
Payable T.Y. Exam Fees	4,74,187.00	Electronics Lab Equipments (SD)	2,91,292.00
Revaluation Fees Payable	42,890.00	Mechanical Lab Equipments (SD)	13,06,260.00
Payable F.Y.Revaluation Fees	12,330.00	Office/ Other Equipments (SD)	1,91,074.00
Payable L.Y.Revaluation Fees	2,100.00	Current Assets	21,46,230.00
Payable S.Y.Revaluation Fees	20,320.00	Deposits (Asset)	77,500.00
		Deposits- Electricity	77,500.00
Payable T.Y.Revaluation Fees	8,140.00	Loans & Advances (Asset)	19,01,273.00
urrent Assets	73,05,586.50		17,90,893.00
Loans & Advances (Asset)	17,23,682.00	Advance for Expenses to Staff	15,55,893.00
Advance to Staff	17,04,282.00	Diwali Advance	2,35,000.00
Advance for Expenses to Staff	14,07,782.00	Advance to Supplier	1,10,380.00
Diwali Advance	2,96,500.00	Advance to Supplier	1,10,380.00
Advance to Supplier	19,400.00	Fees Receivable	16,262.00
Advance to Supplier	19,400.00	Fees Receivable From Students	16,262.00
Fees Receivable	54,43,023.50	LY Fees Receivable From Students	16,262.00
Fees Receivable From Samaj Kalyan	41,69,729.25	Other Current Assets	14,000.00
FY Fees Receivable From Samaj Kalyan	6,63,787.75	Amounts Receivable	14,000.00
LY Fees Receivable From Samaj Kalyan	14,03,180.50	University/ Board Exam Exps Receivable	1,37,195.00
SY Fees Receivable From Samaj Kalyan	10,52,592.50	NSS Expenses Receivable	5,535.00
TY Fees Receivable From Samaj Kalyan	10,50,168.50	Univ. Exam Exp. Receivable: 2nd Term Current Yr	82,477.00
Fees Receivable From Students	12,73,294.25	Univ. Exam Exp. Receivable: Last Yr.	49,183.00
FY Fees Receivable From Students	1,20,095.00	Branch / Divisions	
LY Fees Receivable From Students	4,21,324.00	M.K.S.S.S.	1,00,11,621.00 92,92,900.00
SY Fees Receivable From Students	3,88,138.00	MKSSS Girls Hostel, Nagpur No.90	4,44,527.00
TY Fees Receivable From Students	3,43,737.25	Nagpur Project, Nagpur No.83	
Other Current Assets	79,681.00		2,74,194.00
Amounts Receivable	79,681.00	Direct Incomes	2,48,137.00
University/ Board Exam Exps Receivable	59,200.00	Fees	2,48,137.00
NSS Expenses Receivable	9,200.00	FY Fees	41,991.00
Univ. Exam Exp. Receivable: 2nd Term Current Yr	50,000.00	F.Y. Development Fund	12,985.00
Branch / Divisions		F.Y.Tuition Fees	29,006.00
M.K.S.S.S.	5,89,00,545.00 5,76,00,000.00	LY Fees	63,955.00
MKSSS Girls Hostel, Nagpur No.90	4,64,263.00	L.Y.Development Fund	6,091.00
Nagpur Project, Nagpur No.83	6,66,282.00	L.Y. Tuition Fees	57,864.00
Sitabai Nargundkar Nursing College BSC, Nagpur No.86	1,70,000.00	SY Fees	1,36,100.00
		S.Y.Development Fund	20,373.00
irect Incomes	1,38,77,445.50	S.Y.Tuition Fees	1,15,727.00
Fees	1,38,77,445.50	TY Fees	6,091.00
FY Fees	29,64,404.50	T.Y.Development Fund	6,091.00
F.Y. Development Fund	6,51,555.00	Direct Expenses	4,54,39,297.00
F.Y.Tuition Fees	23,12,849.50	Educational Expenses	58,06,389.00
LY Fees	33,59,190.00	Departmental Expenses	3,21,636.00
L.Y.Development Fund	5,69,125.00	Electronics Lab. Expenses	2.02.953.00
L.Y. Tuition Fees	27,90,065.00	Mechanical Lab Expenses	C Allege OF A
SY Fees	38,53,300.00	Networking Dept. Expenses	3,540.00
S.Y.Development Fund	5,53,993.00	Training & Placement Expenses	54 833800
S.Y.Tuition Fees	32,99,307.00	Workshop Expenses	40,02200 Hingna,
TY Fees	37,00,551.00	Direct Expenses For Students	49,41,136.00 Nagpur
T.Y.Development Fund	6,26,961.00	Admission Processing Fee Expenses	55,593,00
T.Y.Tuition Fees	30,73,590.00	Educational Tours Expenses	1,88,936.00
rect Expenses	3,57,441.00	Education Fair Expenses	8,64,000.00
Educational Expenses	2,43,870.00	Gathering Expenses	7,42,048.00 DN
Direct Expenses For Students	2,38,870.00	Placement Expenses	5,08,502.00
Educational Tours European	1,74,000.00	Project Expenses	
Gathering Exper	64,870.00	Scholarship to Students	48,611.00
Kum			12,88,000.00
Carried Over Dr. Milind Khanapurkar	9,89,62,503.02	Carried Over	

continued ...

n # (89/) , anphile かい切室 京村

Cummins C	College of	Engineering,	Nagpur	No.89
-----------	------------	--------------	--------	-------

Carried Over

Receipts and Payments Receipts	1-Apr-2019 to 31-Mar-2020	Payments	1-Apr-2019 to 31-Mar-2020
Brought Forward	9,89,62,503.02	Brought Forward	6,83,50,885.0
Professional Charges	5,000.00	Sports Expenses	86,997.00
Honorarium Paid	5,000.00	Student Activity Expenses	4,38,449.00
Other Direct Expenses	5,887.00	Student Facility Expenses	7,20,000.00
Admission Campaign	5,887.00	Professional Charges	3,69,941.00
Salaries & Wages	1,07,684.00	Honorarium Paid	3,69,941.00
P.F.Administration Charges	3,407.00	University / Board Related	1,73,676.00
P.F.EDLI Contribution	2,841.00	Affiliation Fee Paid	80,389.00
Provident Fund - Employer's Contribution	68,178.00	Registration Fee	84,110.00
Non Teaching Admin Salary	23,160.00	University Committee Expenses	9,177.00
Non Teaching Admin Salary	23,160.00	Other Direct Expenses	48,73,153.00
Teaching Salary	10,098.00	Admission Campaign	48,73,153.00
Teaching Salary	10,098.00	Salaries & Wages	3,47,59,755.00
		Contribution to Retirement Benefits	50,18,980.00
ndirect Incomes	1,38,241.00	Encashment of Leave Paid	2,68,191.00
Other Income	91,241.00	Gratuity Contribution Paid	10,78,812.00
Admission Cancellation Charged Received	2,895.00		3,03,932.00
Bank Interest Received	48,112.00	Mediclaim Policy	29,618.00
Exam Form Processing Fees Received	18,450.00	P.F.Administration Charges	27,642.00
Library Book Fine	17,184.00	P.F.EDLI Contribution	
Misc. Receipts	4,596.00	Provident Fund - Employer's Contribution	6,63,398.00
Rounding Off A/c	4.00	Staff Improvement/ Welfare Expenses	2,91,440.00
Sale of Admission Form	47,000.00	Non Teaching Admin Salary	53,40,394.00
Sale of Admission Forms	47,000.00	Non Teaching Admin Salary	53,40,394.00
direct Expenses	4,20,332.20	Non Teaching Technical Salary	39,47,010.00
Establishment Expenses	4,20,332.20	Non Teaching Technical Salary	39,47,010.00
Office Expenses	4,01,934.20	Teaching Salary	1,77,90,338.00
Audit Fee	1,000.00	Teaching Salary	1,77,90,338.00
Bank Charges		Indirect Incomes	329.50
Electricity Expenses	2,12,030.00	Other Income	329.50
Entertainment Expenses	29,500.00	Exam Form Processing Fees Received	75.00
Function Expenses	29,315.00	Misc. Receipts	254.00
Office Expenses	800.00	Rounding Off A/c	0.50
Seminar Expenses		Indirect Expenses	2,99,96,172.2
Printing & Stationery	3,300.00	Establishment Expenses	2,99,96,172.23
Printing Expenses	3,300.00	Office Expenses	1,98,95,770.23
Repairs & Maintenance	7,553.00	Audit Fee	36,400.00
R & M - Others	7,053.00		21,742.23
R & M - Others	500.00	Bank Charges	
	7,545.00	Courier Expenses	370.00
Travelling & Conveyance	7,545.00	Electricity Expenses	28,78,540.00
Travelling Expneses	7,545.00	Entertainment Expenses	1,49,740.00
		Function Expenses	2,26,031.00
	.,	Ground Maintenance Expenses	7,20,000.00
		Houses Keeping Expenses	10,06,822.00
	v e	Infrastructure Facility Expenses	1,02,76,050.00
		Insurance Expenses	86,513.00
	8	Internet Expenses	3,16,027.00
Roman San Comment	Card S	Microsoft License Fee - Expenses	1,69,920.00
	Callede of Engine	NAAC Expenses	300.00
. 1	2	News Papers & Periodicals Expenses	12,258.00
Dr. Milind Khanapurkar Principal	Wagna, Ja	Office Expenses	37,125.00
Dr. Milind Khanapurkar	Hingna,	Postage Expenses	15,297.00
Principal	Hindus.	Professional Charges Paid	4,130.00
Cummins College of Engineering for Women		Sanitation Expenses	6,92,000.00
Hingna, Nagpur-441110.	0. s.	Security Expenses	10,22,588.00
	1.	Seminar Expenses	5,92,041.00

9,95,21,076.22 Carried Over


9,83,47,386.73

Calcate and the selection of the section of the sec

14. 美数型14.	
10 mm 1 m	
	A Least of the Control of the Contro

399 + Day Hingna. inda an

Brought Forward	9,95,21,076.22	Subscription for Journal Telephone Expenses Wastage Management Expenses Website Development Expenses Printing & Stationery Binding Expenses Printing Expenses Stationary Expenses Xeroxing Expenses Repairs & Maintenance Equipment AMC Expenses R & M - Building R & M - Computer R & M - Electrical R & M - Equipment R & M - Furniture & Fixture R & M - Others	9,83,47,386.7 1,63,276.00 9,658.00 3,60,000.00 23,000.00 8,92,349.00 300.00 7,31,459.00 1,37,478.00 23,112.00 49,97,711.00 1,14,636.00 15,21,416.00 2,49,519.00 8,31,657.00 2,01,525.00 6,95,272.00 8,60,837.00
		Telephone Expenses Wastage Management Expenses Website Development Expenses Printing & Stationery Binding Expenses Printing Expenses Stationary Expenses Xeroxing Expenses Repairs & Maintenance Equipment AMC Expenses R & M - Building R & M - Computer R & M - Electrical R & M - Equipment R & M - Furniture & Fixture R & M - Others	9,658.00 3,60,000.00 23,000.00 8,92,349.00 300.00 7,31,459.00 1,37,478.00 23,112.00 49,97,711.00 1,14,636.00 15,21,416.00 2,49,519.00 8,31,657.00 2,01,525.00 6,95,272.00 8,60,837.00
		Telephone Expenses Wastage Management Expenses Website Development Expenses Printing & Stationery Binding Expenses Printing Expenses Stationary Expenses Xeroxing Expenses Repairs & Maintenance Equipment AMC Expenses R & M - Building R & M - Computer R & M - Electrical R & M - Equipment R & M - Furniture & Fixture R & M - Others	9,658.00 3,60,000.00 23,000.00 8,92,349.00 300.00 7,31,459.00 1,37,478.00 23,112.00 49,97,711.00 1,14,636.00 15,21,416.00 2,49,519.00 8,31,657.00 2,01,525.00 6,95,272.00 8,60,837.00
		Wastage Management Expenses Website Development Expenses Printing & Stationery Binding Expenses Printing Expenses Stationary Expenses Xeroxing Expenses Repairs & Maintenance Equipment AMC Expenses R & M - Building R & M - Computer R & M - Electrical R & M - Equipment R & M - Furniture & Fixture R & M - Others	3,60,000.00 23,000.00 8,92,349.00 300.00 7,31,459.00 1,37,478.00 23,112.00 49,97,711.00 1,14,636.00 15,21,416.00 2,49,519.00 8,31,657.00 2,01,525.00 6,95,272.00 8,60,837.00
		Website Development Expenses Printing & Stationery Binding Expenses Printing Expenses Stationary Expenses Xeroxing Expenses Repairs & Maintenance Equipment AMC Expenses R & M - Building R & M - Computer R & M - Electrical R & M - Equipment R & M - Furniture & Fixture R & M - Others	23,000.00 8,92,349.00 300.00 7,31,459.00 1,37,478.00 23,112.00 49,97,711.00 1,14,636.00 15,21,416.00 2,49,519.00 8,31,657.00 2,01,525.00 6,95,272.00 8,60,837.00
		Printing & Stationery Binding Expenses Printing Expenses Stationary Expenses Xeroxing Expenses Repairs & Maintenance Equipment AMC Expenses R & M - Building R & M - Computer R & M - Electrical R & M - Equipment R & M - Furniture & Fixture R & M - Others	8,92,349.00 300.00 7,31,459.00 1,37,478.00 23,112.00 49,97,711.00 1,14,636.00 15,21,416.00 2,49,519.00 8,31,657.00 2,01,525.00 6,95,272.00 8,60,837.00
		Binding Expenses Printing Expenses Stationary Expenses Xeroxing Expenses Repairs & Maintenance Equipment AMC Expenses R & M - Building R & M - Computer R & M - Electrical R & M - Equipment R & M - Furniture & Fixture R & M - Others	300.00 7,31,459.00 1,37,478.00 23,112.00 49,97,711.00 1,14,636.00 15,21,416.00 2,49,519.00 8,31,657.00 2,01,525.00 6,95,272.00 8,60,837.00
		Printing Expenses Stationary Expenses Xeroxing Expenses Repairs & Maintenance Equipment AMC Expenses R & M - Building R & M - Computer R & M - Electrical R & M - Equipment R & M - Furniture & Fixture R & M - Others	7,31,459.00 1,37,478.00 23,112.00 49,97,711.00 1,14,636.00 15,21,416.00 2,49,519.00 8,31,657.00 2,01,525.00 6,95,272.00 8,60,837.00
		Stationary Expenses Xeroxing Expenses Repairs & Maintenance Equipment AMC Expenses R & M - Building R & M - Computer R & M - Electrical R & M - Equipment R & M - Furniture & Fixture R & M - Others	1,37,478.00 23,112.00 49,97,711.00 1,14,636.00 15,21,416.00 2,49,519.00 8,31,657.00 2,01,525.00 6,95,272.00 8,60,837.00
		Xeroxing Expenses Repairs & Maintenance Equipment AMC Expenses R & M - Building R & M - Computer R & M - Electrical R & M - Equipment R & M - Furniture & Fixture R & M - Others	23,112.00 49,97,711.00 1,14,636.00 15,21,416.00 2,49,519.00 8,31,657.00 2,01,525.00 6,95,272.00 8,60,837.00
		Repairs & Maintenance Equipment AMC Expenses R & M - Building R & M - Computer R & M - Electrical R & M - Equipment R & M - Furniture & Fixture R & M - Others	49,97,711.00 1,14,636.00 15,21,416.00 2,49,519.00 8,31,657.00 2,01,525.00 6,95,272.00 8,60,837.00
		Equipment AMC Expenses R & M - Building R & M - Computer R & M - Electrical R & M - Equipment R & M - Furniture & Fixture R & M - Others	1,14,636.00 15,21,416.00 2,49,519.00 8,31,657.00 2,01,525.00 6,95,272.00 8,60,837.00
		R & M - Building R & M - Computer R & M - Electrical R & M - Equipment R & M - Furniture & Fixture R & M - Others	15,21,416.00 2,49,519.00 8,31,657.00 2,01,525.00 6,95,272.00 8,60,837.00
		R & M - Computer R & M - Electrical R & M - Equipment R & M - Furniture & Fixture R & M - Others	2,49,519.00 8,31,657.00 2,01,525.00 6,95,272.00 8,60,837.00
		R & M - Electrical R & M - Equipment R & M - Furniture & Fixture R & M - Others	8,31,657.00 2,01,525.00 6,95,272.00 8,60,837.00
		R & M - Equipment R & M - Furniture & Fixture R & M - Others	2,01,525.00 6,95,272.00 8,60,837.00
	es e e e e e e e e e e e e e e e e e e	R & M - Furniture & Fixture R & M - Others	6,95,272.00 8,60,837.00
		R & M - Others	8,60,837.00
	a		
		R & M - Vehicle	5,04,849.00
		Software AMC Expenses	18,000.00
		Travelling & Conveyance	42,10,342.00
		Bus Transport Charges Paid	35,01,743.00
	1	Conveyance Expenses	81,903.00
		Transport & Octroi Expenses	5,050.00
	at a	Travelling Expneses	6,21,646.00
		- · · · · · · · · · · · · · · · · · · ·	
		Closing Balance	11,73,689.49
		Bank Accounts	11,71,793.49
5.8		Axis SB A/c No.31194	2,29,189.03
	No.	UCO SB A/c No.10846	8,28,476.46
	1	Union Bank A/c No.33743	52,826.00
	4	Union Bank of India A/c No.32629	21,046.00
		Union Bank of India A/c No.34710- PM YUVA	40,256.00
	5	Cash-in-hand	1,896.00
		Cash In Hand	1,896.00
Total	9,95,21,076.22	Total	9,95,21,076.22



MKSSS's, Cummins College of Engg. for Women P History, Nagpur-441110

> Dr. Milind Khanapurkar Principal Maharshi Karve Stree Shikshan Sanetha's Cummins College of Engineering for Women

Hingna,

Nagpur

00

Dr. B. F. Joské

(Print ipal)

(Kriss, Cuming College af Engg. les Wagseb

Higha, Rapur-441110

Maharshi Karve Stree Shikshan Samstha's



Cummins College of Engineering for Women

Sharpening Engineering Acumen with a difference NAAC Accredited



Approved by AICTE, New Delhi & DTE, Mumbai Affiliated to Rashtrasant Tukadoji Maharaj Nagpur University

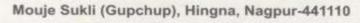
Academic Year

2018-19

Audited Statement of Accounts

Highlighting Financial Support to Teachers

Tel. No.: 9657667030
 E-mail: office@cumminscollege.edu.in,
 website: www.cumminscollege.edu.in









7, Kingsway, Nagpur - 440 001 Ph.: 91-712-6629946 / 47/ 2554223 Fax No.: 91-712-6629948 / 6613404

E-mail: mail@kkmindia.com

AUDITOR'S REPORT

To,
The Managing Committee,
Maharshi Karve Stree Shikshan Samstha,
Cummins College of Engineering for Women
Hingna,
Nagpur-441110

We have audited the attached Balance Sheet of Cummins College of Engineering for Women (Institution), Hingna, Nagpur, which is a constituent of Maharshi Karve Stree Shikshan Samstha at 31st March, 2019 and also the Income & Expenditure Account for the year ended on that day annexed thereto. These financial statements are the responsibility of the management of the Institution. Our responsibility is to express an opinion on these financial statements based on our audit.

We have conducted our audit in accordance with auditing standards generally accepted in India. Those standards require that we plan and perform the audit to obtain reasonable assurance whether the financial statements are free of material misstatement. An audit involves examining, on a test basis, evidence supporting the amounts and disclosures in the financial statements. An audit also includes assessing the accounting principle's used and significant estimates made by management, as well as evaluating the overall financial statement presentation. We believe that our audit provides a reasonable basis for our opinion.

Further, we report that:

- (i) In our opinion, proper books of accounts have been kept by the institution so far as appears from our examination of those books.
- (ii) The Institution is following accrual method of accounting.
- (iii) We have obtained all the information and explanations, which to the best of our knowledge and belief were necessary for the purposes of our audit,
- (iv) The Institution is conducting only the Engineering course, therefore Segment reporting as per Accounting Standard-17 issued by ICAI is not applicable.
- (v) The Cash balance and vouchers in the custody of manager or trustee on the date of audit is in accordance with accounts.
- (vi) The Balance Sheet and Income & Expenditure Account dealt with by this report are in agreement with the books of account.



Dr. Milind Khanapurkar Principal Maharshi Karve Stree Shikshan Sanetha's Cummins College of Engineering for Women Hingna, Nappur-41110.

- (vii) In our opinion and to the best of our information and according to the explanation given to us, the said accounts give a true and fair view in conformity with the accounting principles generally accepted in India.
 - a) In the case of the Balance Sheet, of the state of affairs of the institution as at $31^{\rm st}$ March 2019, and
 - b) In the case of the Income and Expenditure Account of the **Deficit** for the year ended on that date.
- (viii) Significant accounting policies and notes to accounts forming part of financial statements are attached herewith.

Abhay Upadhye

Partner

Membership No. 049354 For and on behalf of

K.K.Mankeshwar& Co.,

Chartered Accountants FRN 106009W Nagpur, dated the

6TH June, 2019

Dr. Milind Khanapurkar
Principal
Maharshi Karve Stree Shikshan Sanetha's
Cummins College of Engineering for Women
Mingra Napuru-41110.

Nagpur

Balance Sheet

1-Apr-2018 to 31-Mar-2019

Liabilities	as at 31	-Mar-2019	Assets	as at 31	-Mar-2019
Capital Account		4,01,59,956.00	Fixed Assets		5,80,33,224.97
Depreciation Fund	3,92,19,302.00		Fixed Assets-DIK	52,020.00	
Non Current Liabilities	9,40,654.00		Fixed Assets-Own	5,62,24,295.97	
58			Fixed Assets-SD	15,27,970.00	
Loans (Liability)			Work in Progress	2,28,939.00	
Current Liabilities		74,40,424.90	Current Assets		1,10,62,714.52
Duties & Taxes	10,662.00		Deposits (Asset)	1,87,452.00	.,,,.
Deposits From Others	27,358.00		Loans & Advances (Asset)	18,00,000.00	
Deposits From Students	12,29,075.00		Cash-in-hand	7.396.00	
Indirect Receipts & Payments	59,855.00		Bank Accounts	7,88,581.77	
Other Current Liabilities	53,20,640.90		Fees Receivable	80,45,264.75	
Recurring Grants Unutilised	15,949.00		Other Current Assets	1,16,592.00	
Schoarships & Freeships	97,849.00		TDS Receivable	14,779.00	
University / Board Payments	23,441.00		University/ Board Exam Exps Receivable	1,02,649.00	
Specific Donation Unutilised-Non Recurring	6,07,785.00		Children, Doub Exam Exportation	1,02,070.00	
Specific Donation Unutilised-Recurring	47,810.00		Profit & Loss A/c		39,92,17,414.41
			Opening Balance	34,41,44,466.45	
Branch / Divisions		42,07,12,973.00	Current Period	5,50,73,422.96	
M.K.S.S.S.	41,37,97,438.00		Less: Transferred	(-)475.00	
Nagpur Project, Nagpur No.83	70,85,535.00				
Sitabai Nargundkar Nursing College BSC, Nagpur No.86	(-)1,70,000.00				
Total		46,83,13,353.90	Total		46,83,13,353.90

As per our report attached on given date.

For K. K. MANKESHWAR & CO. CHARTERED ACCOUNTANTS

ABHAY UPADHYE PARTNER Blam. No. 049354

6 JUN 2019

CHARTERED PARAGEUNIANTS O

Dr. B. P. Joshi
(Principal)

MKSSS's, Cummins College of Engg. for Women

Mingae, Nagpur-441110

Dr. Milind Khanapurkar Principal aharshi Karve Stree Shikshan Sanetha's ummine College of Engineering for Women

Capital Account Group Summary

1-Apr-2018 to 31-Mar-2019

	Closing	Balance
	Debit	Credit
Depreciation Fund		3,92,19,302.00
Depreciation Fund on DIK		28,148.00
Depreciation Fund on Own Asset		3,85,79,966.00
Depreciation Fund Specific Donation		6,11,188.00
Non Current Liabilities		9,40,654.00
Non Recurring DIK Utilised		23,872.00
Non Recurring Specific Donation Utilised		9,16,782.00
Grand Total		4,01,59,956.00





Current Liabilities

	Closing Bal	ance
	Debit	Credit
Duties & Taxes		10,662.00
GST		10,662.00
CGST		5,331.00
SGST		5,331.00
TDS		
Deposits From Others		27,358.00
Secuirty Deposit From Suppliers		27,358.00
Deposits From Students		12,29,075.00
Caution Money Deposit		11,45,000.00
Library Deposit		84,075.00
Indirect Receipts & Payments		59,855.00
Salary Deductions		59,855.00
Profession Tax		13,200.00
Provident Fund - Employee's Contri		46,655.00
Other Current Liabilities		53,20,640.90
Amounts Payable		4,16,510.00
Fee Refundable		10,82,967.90
Prepaid Fees		85,357.00
Provision For Expenses		34,83,195.00
Staff Contingency Fund		2,52,611.00
Recurring Grants Unutilised		15,949.00
Other Grants-Recurring Unutilised		15,949.00
Schoarships & Freeships		97,849.00
Other Schoarships		
Samaj Kalyan Scholarships & Freeships		97,849.00
Samaj Kalyan (Excess Amt Received)		97,849.00
University / Board Payments	690.00	24,131.00
Exam Fees Payable	690.00	17,171.00
Payable F.Y.Exam Fees	690.00	
Payable S.Y.Exam Fees		11,596.00
Payable T.Y. Exam Fees		5,575.00
Revaluation Fees Payable		
Other Fees Payable to University		6,960.00
Specific Donation Unutilised-Non Recurring		6,07,785.00
Specific Donation Unutilised-Recurring		47,810.00
Grand Total	690.00	74,41,114.90







Branch / Divisions

	Closing E	Balance
	Debit	Credit
ITC Claim		
M.K.S.S.S.		41,37,97,438.00
Nagpur Project, Nagpur No.83		70,85,535.00
Sitabai Nargundkar Nursing College BSC, Nagpur No.86	1,70,000.00	. 5,55,555
Grand Total	1,70,000.00	42,08,82,973.00





Fixed Assets

	Closing Balance	
	Debit	Credi
Fixed Assets-DIK	52,020.00	
Equipment - DIK	32,000.00	
Library Books -DIK	20,020.00	
Fixed Assets-Own	5,62,24,295.97	
Computers-Own	97,30,683.50	
Equipment -Own	2,42,35,040.88	
Library Books -Own	30,26,141.00	
Furniture & Fixtures (Own)	1,84,72,430.59	
Vehicles (Own)	7,60,000.00	
Fixed Assets-SD	15,27,970.00	
Computers-Specific Donation	13,19,500.00	
Equipment -Specific Donation	2,08,470.00	
Work in Progress	2,28,939.00	
Grand Total	5,80,33,224.97	





Summary of Fixed Assets as on 31.03.2019

Particulars			Opening Balance		
	Grant	Donation in Kind	Specific Donation	Own Funds	Total
Computer				8,721,553	8,721,553
Furniture				7,649,317	7,649,317
Equipments-Others		32,000	208,470	3,739,256	3,979,726
Equipment-Solar System					-
Library Books		18,836		2,861,993	2,880,829
Vehicles				760,000	760,000
Temporary Shed					-
Science Equipmennts				14,793,746	14,793,746
Machinery				358,631	358,631
Tools & Implements				2,435,790	2,435,790
Furnance					-
Electrical Fittings					-
Intangible Assets					-
Work in Progress				45,807	45,807
Total	-	50,836	208,470	41,366,092	41,625,398

Particulars		Addi	tions during the	year	
	Grant	Donation in Kind	Specific Donation	Own Funds	Total
Computer			1,319,500	1,009,131	2,328,631
Furniture				10,823,114	10,823,114
Equipments-Others				2,124,510	2,124,510
Equipment-Solar System					-
Library Books		1,184		164,338	165,522
Vehicles					-
Temporary Shed					_
Science Equipmennts				783,108	783,108
Machinery					-
Tools & Implements					_
Furnance					-
Electrical Fittings					-
Intangible Assets					-
Work in Progress				219,855	219,855
Total	-	1,184	1,319,500	15,124,056	16,444,740

Particulars	Written off during the year					
	Grant	Donation in Kind	Specific Donation	Own Funds	Total	
Computer					_	
Furniture					_	
Equipments-Others					_	
Equipment-Solar System					_	
Library Books				190	190	
Vehicles					-	
Temporary Shed					_	
Science Equipmennts					-	
Machinery					-	
Tools & Implements					-	
Furnance					-	
Electrical Fittings	- 0				-	
Intangible Assets	AKES	HU	' '		-	
Work in Progress	15	1/2/	hailind	36,723	36,723	
Total	CHAR	TIANTS ()	Kumi	36,913	36,913	

Dr. Milind Khanapurkar Principal Maharshi Karve Stree Shikshan Sanetha's Cummins College of Engineering for Women Hingna, Nagpur-44110. College Of Eco

Particulars	Closing Balance					
	Grant	Donation	Specific	Own Funds	Total	
		in Kind	Donation			
Computer	-	-	1,319,500	9,730,684	11,050,184	
Furniture	-	-	-	18,472,431	18,472,431	
Equipments-Others	-	32,000	208,470	5,863,766	6,104,236	
Equipment-Solar System	-	-	-	-	-	
Library Books	-	20,020	-	3,026,141	3,046,161	
Vehicles	-	-	-	760,000	760,000	
Temporary Shed	-	-	-	-	-	
Science Equipmennts	-	-	-	15,576,854	15,576,854	
Machinery	-	-	-	358,631	358,631	
Tools & Implements	-	-	1-1	2,435,790	2,435,790	
Furnance	-	-	-	-	-	
Electrical Fittings	-	-	-	-	-	
Intangible Assets		-	-	_	_	
Work in Progress	-	-	-	228,939	228,939	
Total	-	52,020	1,527,970	56,453,235	58,033,225	



Dr. B. P. Joshi
(Principal)

MKSSS's, Cummins College of Engg. for Women
Hingna, Nagpur-441110

Dr. Millind Khanapurkar Principal Maharshi Karve Stree Shikshan Sanetha's Cummins College of Engineering for Women Hinnan, Napur-44110.


Depreciation Fund as on 31.03.2019

Particulars		0	pening Balance	9	
	Grant	Donation	Specific	Own Funds	Total
		in Kind	Donation		
Computer				8,401,679	8,401,679
Furniture				4,323,133	4,323,133
Equipments-Others				2,372,631	2,372,631
Equipment-Solar System					-
Library Books		9,440		2,503,052	2,512,492
Vehicles				304,000	304,000
Temporary Shed					-
Science Equipmennts		8,400	41,694	13,918,052	13,968,146
Machinery				143,452	143,452
Tools & Implements	ĺ			2,432,820	2,432,820
Furnance					-
Electrical Fittings					-
Intangible Assets					-
Work in Progress					-
Total	-	17,840	41,694	34,398,819	34,458,353

Particulars		Addit	ions during the	year	
l [Grant	Donation	Specific	Own Funds	Total
		in Kind	Donation		
Computer			527,800	647,430	1,175,230
Furniture				1,847,243	1,847,243
Equipments-Others				826,676	826,676
Equipment-Solar System					-
Library Books		4,003		245,972	249,975
Vehicles				38,000	38,000
Temporary Shed					-
Science Equipmennts		6,400	41,694	501,320	549,414
Machinery				71,726	71,726
Tools & Implements				2,970	2,970
Furnance					-
Electrical Fittings					-
Intangible Assets					-
Work in Progress					-
Total	-	10,403	569,494	4,181,337	4,761,234

Particulars Grant	Written off during the year					
	Grant	Donation	Specific	Own Funds	Total	
		in Kind	Donation			
Computer					-	
Furniture					-	
Equipments-Others					-	
Equipment-Solar System					-	
Library Books				285	285	
Vehicles					-	
Temporary Shed					-	
Science Equipmennts		- Citi			-	
Machinery		NESH			-	
Tools & Implements		CHARTERE	100	Kinlin		





Furnance					-
Electrical Fittings					-
Intangible Assets					- 1
Work in Progress					-
Total	-	-	-	285	285

Particulars	Closing Balance					
	Grant	Donation	Specific	Own Funds	Total	
		in Kind	Donation			
Computer	-	-	527,800	9,049,109	9,576,909	
Furniture	-	-	-	6,170,376	6,170,376	
Equipments-Others	-	-	-	3,199,307	3,199,307	
Equipment-Solar System	-	-	-	-	-	
Library Books	-	13,443	-	2,748,739	2,762,182	
Vehicles	-	-	-	342,000	342,000	
Temporary Shed	-	-	-	-	-	
Science Equipmennts	-	14,800	83,388	14,419,372	14,517,560	
Machinery	-	-	-	215,178	215,178	
Tools & Implements	-	-	-	2,435,790	2,435,790	
Furnance	-	-	-	-	-	
Electrical Fittings	-	-	-	-	-	
Intangible Assets	-	-	-	-	-	
Work in Progress	-	-		-		
Total	-	28,243	611,188	38,579,871	39,219,302	



Dr. B. P. Joshi
(Principal)

MKSSS's, Cummins College of Engg. for Women
Hingna, Nagpur-441110

Dr. Milind Khanapurkar Principal Maharshi Karve Stree Shikshan Sanetha's Curmine College of Engineering for Women Hingna, Nagpur-441110.

Current Assets

Deposits (Asset) Deposits- Electricity	1,87,452.00 1,85,452.00	Credit
Deposits- Electricity	1,85,452.00	
Deposits- Gas	1,500.00	
Deposits- Telephone	500.00	
_oans & Advances (Asset)	18,00,000.00	
Advance to Staff	1,79,000.00	
Advance to Supplier	16,21,000.00	
Cash-in-hand	7,396.00	
Cash In Hand	7,396.00	
Bank Accounts	7,88,581.77	
Axis SB A/c No.31194	5,58,354.88	
UCO SB A/c No.10846	54,810.89	
Union Bank A/c No.33743	38,358.00	
Union Bank of India A/c No.32629	17,443.00	
Union Bank of India A/c No.34710- PM YUVA	1,19,615.00	
Fees Receivable	80,45,264.75	
Fees Receivable From Samaj Kalyan	53,56,280.25	
Fees Receivable From Students	26,88,984.50	
Other Current Assets	1,16,592.00	
Amounts Receivable	1,16,592.00	
TDS Receivable	14,779.00	
TDS Receivable	14,779.00	
University/ Board Exam Exps Receivable	1,02,649.00	
NSS Expenses Receivable	25,637.00	
Univ. Exam Exp. Receivable: Last Yr.	77,012.00	
Grand Total	1,10,62,714.52	







Nagpur

Profit & Loss A/c Income & Expenditure A/c
1-Apr-2018 to 31-Mar-2019

Particulars	1-Apr-2018 to 31-Mar-2019		Particulars	1-Apr-2018 to	31-Mar-2019
Direct Expenses		3,97,89,770.96	Direct Incomes		2,50,47,858.00
Educational Expenses	46,42,998.96		Fees	2,50,47,858.00	* Comm * 1 (20)
Other Direct Expenses	50,12,696.00				
Salaries & Wages	3,01,34,076.00		Indirect Incomes		1,82,449.00
			Other Income	1,37,849.00	
Indirect Expenses		4,05,13,959.00	Sale of Admission Form	44,600.00	
Establishment Expenses	3,63,12,130.00				
Amounts Written Off	20,872.00		Nett Loss Deficit		5,50,73,422.96
Depreciation Account	41,81,337.00		0		
Loss/Profit on Assets Sold/Written Off	(-)380.00				
Total		8,03,03,729.96	Total		8,03,03,729.96

As per our report attached on given date-

FOR K. K. MANKESHWAR & CO. CHARTERED ACCOUNTANTS

ABHAY UPADHYE PARTNER Mam. No. 049354

6 JUN 2019

CHARTERED CHARTERED COUNTAINTS OF THE PAGE OF THE PAGE

Dr. B. P. Joshi
(Principal)

S'a Cumming College of Engal for We

MISSS's, Cummins College of Engg. for Women Mingno, Nagpur-441110

> Dr. Milind Khanapurkar Principal aharshi Karvo Stree Shikshan Sanetha's umming College of Engineering for Women

Direct Expenses
Group Summary 1-Apr-2018 to 31-Mar-2019

	Closing Bala	ance
	Debit	Credit
Educational Expenses	46,42,998.96	
Departmental Expenses	3,76,493.00	
Direct Expenses For Students	38,87,067.96	
Professional Charges	2,74,744.00	
University / Board Related	1,04,694.00	
Other Direct Expenses	50,12,696.00	
Admission Campaign	35,97,193.00	
Advertiesment Expenses	14,15,503.00	
Salaries & Wages	3,01,34,076.00	
Non Teaching Admin Salary	54,77,552.00	
Non Teaching Technical Salary	41,20,605.00	
Teaching Salary	1,89,53,502.00	
Encashment of Leave Paid	32,696.00	
Gratuity Contribution Paid	5,57,401.00	
Mediclaim Policy	3,51,817.00	
P.F.Administration Charges	32,639.00	
P.F.Administrative Charges	393.00	
P.F.EDLI Contribution	23,923.00	
Provident Fund - Employer's Contribution	5,74,274.00	
Staff Improvement/ Welfare Expenses	9,274.00	
Grand Total	3,97,89,770.96	







Indirect Expenses

Group Summary

1-Apr-2018 to 31-Mar-2019

	Transacti	ons	Closing
	Debit	Credit	Balance
Establishment Expenses	3,67,15,940.87	4,03,810.87	3,63,12,130.00 D
Office Expenses	2,42,74,596.87	1,82,698.87	2,40,91,898.00 D
Bank Charges	17,768.87	5,369.87	12,399.00 [
Electricity Expenses	33,79,933.00	63,328.00	33,16,605.00 D
Entertainment Expenses	1,88,950.00	36,228.00	1,52,722.00 🗅
Function Expenses	2,20,425.00	170.00	2,20,255.00 🗅
Ground Maintenance Expenses	7,20,000.00		7,20,000.00
Houses Keeping Expenses	10,64,806.00	5,467.00	10,59,339.00 D
Infrastructure Facility Expenses	1,02,76,050.00	3,707.100	1,02,76,050.00 D
Insurance Expenses	75,979.00		75,979.00 E
Internet Expenses	7,34,295.00	12,283.00	7,22,012.00 D
Management Expenses	39,79,910.00	-,,	39,79,910.00 D
Microsoft License Fee - Expenses	2,46,250.00		2,46,250.00 D
NAAC Expenses	4,08,622.00	37,218.00	3,71,404.00 D
News Papers & Periodicals Expenses	14,897.00	5.,	14,897.00 D
Office Expenses	95,997.00	5,965.00	90,032.00 🗅
Postage Expenses	11,580.00	5,000.00	11,580.00 D
Professional Charges Paid	33,925.00	627.00	33,298.00 D
Sanitation Expenses	6,92,000.00	027,00	6,92,000.00 D
Security Expenses	12,88,888.00	15,454.00	12,73,434.00 Di
Seminar Expenses	2,54,155.00	,	2,54,155.00 Di
Subscription for Journal	1,66,690.00	589.00	1,66,101.00 Di
Telephone Expenses	9,976.00		9,976.00 D
Wastage Management Expenses	3,60,000.00		3,60,000.00 Di
Website Development Expenses	33,500.00		33,500.00 D
Printing & Stationery	9,75,494.00	5,720.00	9,69,774.00 Dr
Binding Expenses	520.00	0,120.00	520.00 D
Printing Expenses	7,25,396.00	4,008.00	7,21,388.00 Dr
Stationary Expenses	2,12,092.00	1,570.00	2,10,522.00 Dr
Xeroxing Expenses	37,486.00	142.00	37,344.00 Dr
Repairs & Maintenance	64,25,408.00	52,200.00	63,73,208.00 Dr
Equipment AMC Expenses	78,156.00	556.00	77,600.00 Dr
R & M - Building	21,13,867.00	10,126.00	21,03,741.00 Dr
R & M - Computer	3,14,547.00	12,528.00	3,02,019.00 Dr
R & M - Electrical	9,39,172.00	2,042.00	9,37,130.00 Dr
R & M - Equipment	8,90,754.00	12,494.00	8,78,260.00 Dr
R & M - Furniture & Fixture	7,67,168.00	480.00	7,66,688.00 Dr
R & M - Others	8,37,632.00	10,539.00	8,27,093.00 Dr
R & M - Vehicle	4,84,112.00	3,435.00	4,80,677.00 Dr
Travelling & Conveyance	50,40,442.00		
Bus Transport Charges Paid	39,80,612.00	1,63,192.00	48,77,250.00 Dr
	72,688.00	18,984.00 1,700.00	39,61,628.00 Dr
Carried Over	3 67 15 040 87	1,700.00	70,988.00 Dr

Carried Over

3,67,15,940.87

Hingna,

Nagpur

LESH4,03,810.87

3,63,12,130.00 Dr



Dr. Milind Khanapurkar Principal Maharshi Karvo Stres Shikshan Sanes Cummins College of Engineering for Wo Hingna, Nagpur-441110.

Cummins College of Engineering, Nagpur No.89
Indirect Expenses Group Summary : 1-Apr-2018 to 31-Mar-2019

Grand Total	4,09,18,149.87	4,04,190.87	4,05,13,959.00 Dr
Loss/Profit on Assets Sold/Written Off		380.00	380.00 Cr
Depreciation Account	41,81,337.00		41,81,337.00 Dr
Amounts Written Off	20,872.00		20,872.00 Dr
Travelling Expneses	9,79,825.00	1,42,508.00	8,37,317.00 Dr
Transport & Octroi Expenses	7,317.00		7,317.00 Dr
Brought Forward	3,67,15,940.87	4,03,810.87	3,63,12,130.00 Dr
	Debit	Credit	Balance
	Transactio	Transactions	



Dr. Millind Khanapurkar Principal ershi Karvo Stree Shikshan Sanetha's mins College of Engineering for Women Hingna, Nagpur-441110.



Direct Incomes

Group Summary 1-Apr-2018 to 31-Mar-2019

	Transact	ions	Closing
	Debit	Credit	Balance
ees	15,01,209.00	2,65,49,067.00	2,50,47,858.00 Cr
FY Fees	7,51,550.00	63,85,878.00	56,34,328.00 Cı
F.Y. Development Fund	93,995.00	5,69,365.00	4,75,370.00 C
F.Y.Tuition Fees	6,57,555.00	58,16,513.00	51,58,958.00 Cr
LY Fees	56,784.00	68,47,542.00	67,90,758.00 Cr
L.Y.Development Fund	1,428.00	6,34,662.00	6,33,234.00 C
L.Y. Tuition Fees	55,356.00	62,12,880.00	61,57,524.00 Ci
SY Fees	5,01,384.00	74,43,927.00	69,42,543.00 Ci
S.Y.Development Fund	26,272.00	7,12,426.00	6,86,154.00 C
S.Y.Tuition Fees	4,68,385.00	67,24,774.00	62,56,389.00 C
S.Y.University Fee	6,727.00	6,727.00	
TY Fees	1,91,491.00	58,71,720.00	56,80,229.00 Cr
T.Y.Development Fund	11,655.00	5,76,524.00	5,64,869.00 C
T.Y.Tuition Fees	1,79,836.00	52,95,196.00	51,15,360.00 Cr
Grand Total	15,01,209.00	2,65,49,067.00	2,50,47,858.00 Cr



Dr. Milind Khanapurkar Principal arshi Karvo Stree Shikshan Sanetha's mins College of Engineering for Women Hingna, Nagpur-441110.



Indirect Incomes

Group Summary 1-Apr-2018 to 31-Mar-2019

	Transactio	ns	Closing	
	Debit	Credit	Balance	
Other Income	66,242.00	2,04,091.00	1,37,849.00 Cr	
Admission Cancellation Charged Received	612.00	2,000.00	1,388.00 Cr	
Bank Interest Received		71,011.00	71,011.00 Cr	
Exam Form Processing Fees Received	45,040.00	45,040.00		
Fees Forfieted		32,350.00	32,350.00 Cr	
Interest Accrued on MSEB Deposit		17,325.00	17,325.00 Cr	
Library Book Fine	18,590.00	18,590.00		
Misc. Receipts	2,000.00	17,773.00	15,773.00 Cr	
Rounding Off A/c		2.00	2.00 C	
Sale of Admission Form	4,068.00	48,668.00	44,600.00 Cr	
Sale of Admission Forms	4,068.00	48,668.00	44,600.00 Cr	
Grand Total	70,310.00	2,52,759.00	1,82,449.00 Cr	

Dr. Milind Khanapurkar Principal ershi Karve Stree Shikshan Sanetha's mins College of Engineering for Women Hingna, Nagpur-441118.





Nagpur

Trial Balance

1-Apr-2018 to 31-Mar-2019

	Opening	Transac	tions	Page Closing
	Balance	Debit	Credit	Balance
Capital Account	3,46,58,600.00 Cr	5,80,562.00	60,81,918.00	4,01,59,956.00 Cr
Depreciation Fund	3,44,58,353.00 Cr	285.00	47,61,234.00	3,92,19,302.00 Cr
Depreciation Fund on DIK	17,840.00 Cr	95.00	10,403.00	28,148.00 Ci
Depreciation Fund on Own Asset	3,43,98,819.00 Cr	190.00	41,81,337.00	3,85,79,966.00 Cr
Depreciation Fund Specific Donation	41,694.00 Cr		5,69,494.00	6,11,188.00 Cr
Non Current Liabilities	2,00,247.00 Cr	5,80,277.00	13,20,684.00	9,40,654.00 Cr
Non Recurring DIK Utilised	33,471.00 Cr	10,783.00	1,184.00	23,872.00 Ci
Non Recurring Specific Donation Utilised	1,66,776.00 Cr	5,69,494.00	13,19,500.00	9,16,782.00 Cr
Current Liabilities	77,69,006.90 Cr	2,27,33,277.29	2,24,04,695.29	74,40,424.90 Cr
Duties & Taxes	29,192.00 Cr	12,45,942.00	12,27,412.00	10,662.00 Cr
GST	29,192.00 Cr	68,622.00	50,092.00	10,662.00 Cr
CGST	14,596.00 Cr	34,311.00	25,046.00	5,331.00 Ci
SGST	14,596.00 Cr	34,311.00	25,046.00	5,331.00 Ci
TDS		11,77,320.00	11,77,320.00	0,001.00 01
TDS on Contractor	-	3,58,230.00	3,58,230.00	
TDS on Professional Fees		69,750.00	69,750.00	
TDS on Salary		7,49,340.00	7,49,340.00	
Deposits From Others	27,358.00 Cr	86,063.00	86,063.00	27,358.00 Cr
Secuirty Deposit From Suppliers	27,358.00 Cr	86,063.00	86,063.00	27,358.00 Cr
Deposits From Students	10,89,646.00 Cr	1,85,695.00	3,25,124.00	12,29,075.00 Cr
Caution Money Deposit	10,37,000.00 Cr	74,000.00	1,82,000.00	11,45,000.00 Cr
Library Deposit	52,646.00 Cr	1,11,695.00	1,43,124.00	84,075.00 Cr
Indirect Receipts & Payments		9,19,764.00	9,79,619.00	59,855.00 Cr
Salary Deductions	-	9,19,764.00	9,79,619.00	59,855.00 Cr
Bhau-Beej Nidhi	_	66,150.00	66,150.00	09,000.00 07
House Rent Recovery		13,500.00	13,500.00	
Mediclaim		63,440.00	63,440.00	
Profession Tax		1,61,000.00	1,74,200.00	13,200.00 Cr
Provident Fund - Employee's Contri		6,15,674.00	6,62,329.00	46,655.00 Cr
Other Current Liabilities	64,87,108.90 Cr	1,02,45,538.00	90,79,070.00	53,20,640.90 Cr
Alumnae Association	the second secon	3,300.00	3,300.00	00,20,010.00 01
Amounts Payable	2,50,609.00 Cr	41,45,293.00	43,11,194.00	4,16,510.00 Cr
Fee Refundable	3,09,040.90 Cr	4,00,559.00	11,74,486.00	10,82,967.90 Cr
Prepaid Fees	1,14,884.00 Cr	29,527.00	,	85,357.00 Cr
Provision For Expenses	55,94,393.00 Cr	56,54,248.00	35,43,050.00	34,83,195.00 Cr
Staff Contingency Fund	2,18,182.00 Cr	12,611.00	47,040.00	2,52,611.00 Cr
Recurring Grants Unutilised	34,289.00 Cr	25,000.00	6,660.00	15,949.00 Cr
Other Grants-Recurring Unutilised	34,289.00 Cr	25,000.00	6,660.00	15,949.00 Cr
Schoarships & Freeships	90,108.00 Cr	45,80,970.25	45,88,711.25	97,849.00 Cr
Other Schoarships		16,31,158.25	16,31,158.25	2.,010.00 01
EBC Scholarships		16,31,158.25	16,31,158.25	

Carried Over

4,24,27,606.90 Cr

2,33,13,839.29

4,76,00,380.90 Cr



Dr. Milind Khanapurkar
Principal
Maharshi Karve Stres Shikshan Sanetha's
Cummins College of Engineering for Women
Hingna, Nagpur-441110.

Hingna continued ...

	Opening	Transac	ctions	Pag Closing
	Balance	Debit	Credit	Balance
Brought Forward	4,24,27,606.90 Cr	2,33,13,839.29	2,84,86,613.29	4,76,00,380.90 C
Samaj Kalyan Scholarships & Freeships	90,108.00 Cr	28,48,492.00	28,56,233.00	97,849.00
Samaj Kalyan (Excess Amt Received)	90,108.00 Cr		7,741.00	97,849.00
S.K.O.B.C. Freeship		5,98,069.25	5,98,069.25	07,070.00
S.K.O.B.C. Schoarship		10,94,914.25	10,94,914.25	
S.K.S.B.C. Scholarship		1,28,182.00	1,28,182.00	
S.K.S.C. Freeship		1,89,080.50	1,89,080.50	
S.K.S.C. Scholarship		7,24,135.00	7,24,135.00	
S.K.S.T. Schoarship Ghodegaon		1,14,111.00	1,14,111.00	
Interest on Endownment Scholarship		1,01,320.00	1,01,320.00	
University / Board Payments	11,305.00 Cr	18,55,734.00	18,67,870.00	23,441.00 (
Exam Fees Payable	4,345.00 Cr	18,30,534.00	18,42,670.00	16,481.00 (
Payable F.Y.Exam Fees	1,570.00 Cr	4,05,100.00	4,02,840.00	690.00
Payable L.Y.Exam Fees	,,,,,,,,,,,,,,,,,,,,,,,,,,,,,,,,,,,,,,,	4,12,342.00	4,12,342.00	030.00
Payable S.Y.Exam Fees	2,800.00 Dr	5,69,824.00	5,84,220.00	11,596.00 (
Payable T.Y. Exam Fees	5,575.00 Cr	4,43,268.00	4,43,268.00	5,575.00
Revaluation Fees Payable		25,200.00	25,200.00	0,070.00 (
Payable F.Y.Revaluation Fees	300.00 Dr	13,200.00	13,500.00	
Payable L.Y.Revaluation Fees		150.00	150.00	
Payable S.Y.Revaluation Fees	750.00 Cr	9,000.00	8,250.00	
Payable T.Y.Revaluation Fees	450.00 Dr	2,850.00	3,300.00	
Other Fees Payable to University	6,960.00 Cr	2,000.00	3,300.00	6 060 00 /
Bhaubij Donation Received	0,000.00 01	9,74,680.00	0.74.000.00	6,960.00 (
Specific Donation Unutilised-Non Recurring		13,19,500.00	9,74,680.00	0.07.707.00
Specific Donation Unutilised-Recurring		12,94,391.04	19,27,285.00	6,07,785.00 C
red Assets	4.40.05.007.07.0		13,42,201.04	47,810.00 C
Fixed Assets-DIK	4,16,25,397.97 Dr	1,65,57,480.00	1,49,653.00	5,80,33,224.97 Dr
Equipment - DIK	50,836.00 Dr	1,184.00		52,020.00 D
	32,000.00 Dr			32,000.00 D
Mechanical Lab Equipments (DIK)	32,000.00 Dr			32,000.00 E
Library Books -DIK	18,836.00 Dr	1,184.00		20,020.00 D
Library Books General (DIK)	18,836.00 Dr	1,184.00		20,020.00 D
Fixed Assets-Own	4,13,20,284.97 Dr	1,50,16,941.00	1,12,930.00	5,62,24,295.97 Dr
Computers-Own	87,21,552.50 Dr	10,09,131.00		97,30,683.50 Di
Computer Lab Computers (Own)	3,63,980.00 Dr	9,47,240.00		13,11,220.00 Di
Electronics Lab Computers (Own)	16,500.00 Dr			16,500.00 D
Office / Others Computers (Own)	83,41,072.50 Dr	61,891.00		84,02,963.50 Di
Equipment -Own	2,13,27,422.88 Dr	29,07,668.00	50.00	2,42,35,040.88 Dr
Allied Lab Equipments (Own)	12,75,125.63 Dr			12,75,125.63 Dr
Computer Lab Eqquipments (Own)	6,000.00 Dr	12,600.00		18,600.00 D
Electrical Lab Equipments (Own)	45,72,204.00 Dr			45,72,204.00 Dr
Electronics Lab Equipments (Own)	1,770.00 Dr	5,200.00		6,970.00 D
Mechanical Lab Equipments(Own)	63,04,137.25 Dr	6,48,735.00		69,52,872.25 Dr
Net Working Project Equipments(Own)	19,450.00 Dr	1,16,573.00		1,36,023.00 Dr
Office/ Other Equipments(Own)	91,48,736.00 Dr	21,24,560.00	50.00	1,12,73,246.00 Dr
arried Over	8,02,208.93 Cr	3,98,71,319.29	2,86,36,266.29	1,04,32,844.07 Dr
	v	· lind	Ten no	1000
		illind Khanapurkar Principal rve Stree Shikshan Sanetha's	Magpur	continued







	Opening	Transa	ections	Page 3
	Balance	Debit	Credit	Balance
Brought Forward	8,02,208.93 Cr	3,98,71,319.29	2,86,36,266.29	1,04,32,844.07 Dr
Library Books -Own	28,61,993.00 Dr	1,64,338.00	190.00	30,26,141.00 Dr
Library Books General (Own)	27,96,632.00 Dr	67,207.00	190.00	28,63,649.00 Dr
Library Books Students (Own)	65,361.00 Dr	97,131.00		1,62,492.00 Dr
Furniture & Fixtures (Own)	76,49,316.59 Dr	1,09,35,804.00	1,12,690.00	1,84,72,430.59 Dr
Vehicles (Own)	7,60,000.00 Dr			7,60,000.00 Dr
Fixed Assets-SD	2,08,470.00 Dr	13,19,500.00		15,27,970.00 Dr
Computers-Specific Donation		13,19,500.00		13,19,500.00 Dr
Computer Lab Computers (SD)		9,42,500.00		9,42,500.00 Dr
Electronics Lab Computers (SD)		3,77,000.00		3,77,000.00 Dr
Equipment -Specific Donation	2,08,470.00 Dr			2,08,470.00 Dr
Mechanical Lab Equipments (SD)	2,08,470.00 Dr			2,08,470.00 Dr
Work in Progress	45,807.00 Dr	2,19,855.00	36,723.00	2,28,939.00 Dr
urrent Assets	1,44,25,765.48 Dr	12,51,40,828.91	12,85,03,879.87	1,10,62,714.52 Dr
Deposits (Asset)	1,54,752.00 Dr	32,700.00		1,87,452.00 Dr
Deposits- Electricity	1,52,752.00 Dr	32,700.00		1,85,452.00 Dr
Deposits- Gas	1,500.00 Dr			1,500.00 Dr
Deposits- Telephone	500.00 Dr			500.00 Dr
Loans & Advances (Asset)	7,72,302.00 Dr	23,59,614.00	13,31,916.00	18,00,000.00 Dr
Advance to Staff	1,74,430.00 Dr	13,12,914.00	13,08,344.00	1,79,000.00 Dr
Advance for Expenses to Staff		9,50,344.00	9,50,344.00	
Diwali Advance	1,74,430.00 Dr	3,62,570.00	3,58,000.00	1,79,000.00 Dr
Advance to Supplier	5,97,872.00 Dr	10,46,700.00	23,572.00	16,21,000.00 Dr
Advance to Supplier	5,97,872.00 Dr	10,46,700.00	23,572.00	16,21,000.00 Dr
Cash-in-hand	8,694.00 Dr	88,46,861.00	88,48,159.00	7,396.00 Dr
Cash In Hand	8,694.00 Dr	88,46,087.00	88,47,385.00	7,396.00 Dr
Revenue Stamp		774.00	774.00	
Bank Accounts	3,27,953.48 Dr	10,60,75,837.16	10,56,15,208.87	7,88,581.77 Dr
Axis SB A/c No.31194	2,52,025.76 Dr	9,26,13,206.91	9,23,06,877.79	5,58,354.88 Dr
UCO SB A/c No.10846	33,172.72 Dr	1,33,29,969.25	1,33,08,331.08	54,810.89 Dr
Union Bank A/c No.33743	27,225.00 Dr	11,133.00		38,358.00 Dr
Union Bank of India A/c No.32629	14,530.00 Dr	2,913.00		17,443.00 Dr
Union Bank of India A/c No.34710- PM YUVA	1,000.00 Dr	1,18,615.00		1,19,615.00 Dr
Fees Receivable	1,30,85,727.00 Dr	69,49,789.75	1,19,90,252.00	80,45,264.75 Dr
Fees Receivable From Samaj Kalyan	92,29,183.00 Dr	44,75,528.25	83,48,431.00	53,56,280.25 Dr
FY Fees Receivable From Samaj Kalyan	21,48,943.00 Dr	7,91,217.75	15,25,806.00	14,14,354.75 Dr
LY Fees Receivable From Samaj Kalyan	22,77,394.00 Dr	14,41,941.75	23,06,583.00	14,12,752.75 Dr
SY Fees Receivable From Samaj Kalyan	17,34,654.00 Dr	12,04,248.75	16,71,184.00	12,67,718.75 Dr
TY Fees Receivable From Samaj Kalyan	30,68,192.00 Dr	10,38,120.00	28,44,858.00	12,61,454.00 Dr
Fees Receivable From Students	38,56,544.00 Dr	24,74,261.50	36,41,821.00	26,88,984.50 Dr
FY Fees Receivable From Students LY Fees Receivable From Students	3,55,043.00 Dr	4,02,861.00	3,80,677.00	3,77,227.00 Dr
SY Fees Receivable From Students	6,16,847.00 Dr	7,34,343.00	6,86,290.00	6,64,900.00 Dr
TY Fees Receivable From Students	15,42,558.00 Dr	8,76,920.50	13,07,600.00	11,11,878.50 Dr
The controlly able in the Students	13,42,096.00 Dr	4,60,137.00	12,67,254.00	5,34,979.00 Dr

Carried Over

1,36,23,556.55 Dr

2,14,95,558.59 Dr







	Opening Transactions		ctions	Closing
	Balance	Debit	Credit	Balance
Brought Forward	1,36,23,556.55 Dr	16,50,12,148.20	15,71,40,146.16	2,14,95,558.59 Dr
Other Current Assets	12,883.00 Dr	7,45,291.00	6,41,582.00	1,16,592.00 Dr
Amounts Receivable	12,883.00 Dr	7,45,291.00	6,41,582.00	1,16,592.00 Dr
TDS Receivable	4,046.00 Dr	10,733.00		14,779.00 Dr
TDS Receivable	4,046.00 Dr	10,733.00		14,779.00 Dr
University/ Board Exam Exps Receivable	59,408.00 Dr	1,20,003.00	76,762.00	1,02,649.00 Dr
NSS Expenses Receivable	16,097.00 Dr	11,440.00	1,900.00	25,637.00 Dr
Univ. Exam Exp. Receivable: 1st Term Current Yr		49,377.00	49,377.00	***************************************
Univ. Exam Exp. Receivable: 2nd Term Current Yr		25,485.00	25,485.00	
Univ. Exam Exp. Receivable: Last Yr.	43,311.00 Dr	33,701.00	and army and arm and arm are army	77,012.00 Dr
Branch / Divisions	35,77,68,023.00 Cr	69,57,993.00	6,99,02,943.00	42,07,12,973.00 Cr
ITC Claim	36,382.00 Dr	1,32,191.00	1,68,573.00	12,01,12,010.00
ITC Claim (CGST)	17,810.00 Dr	65,312.00	83,122.00	
ITC Claim (IGST)	762.00 Dr	1,567.00	2,329.00	
ITC Claim (SGST)	17,810.00 Dr	65,312.00	83,122.00	
M.K.S.S.S.	35,04,85,557.00 Cr	49,89,875.00	6,83,01,756.00	41,37,97,438.00 Cr
MKSSS Girls Hostel, Nagpur No.90	4,009.00 Dr	5,01,969.00	5,05,978.00	+1,01,91,+30.00 OI
Nagpur Project, Nagpur No.83	73,22,857.00 Cr	11,52,782.00	9,15,460.00	70,85,535.00 Cr
Sitabai Nargundkar Nursing College BSC, Nagpur No.86	70,22,007.00 07	1,81,176.00	11,176.00	1,70,000.00 Dr
irect Incomes		15,01,209.00	2,65,49,067.00	2,50,47,858.00 Cr
Fees		15,01,209.00	2,65,49,067.00	2,50,47,858.00 Cr
FY Fees		7,51,550.00	63,85,878.00	56,34,328.00 Cr
F.Y. Development Fund		93,995.00	5,69,365.00	4,75,370.00 Cr
F.Y.Tuition Fees		6,57,555.00	58,16,513.00	51,58,958.00 Cr
LY Fees		56,784.00	68,47,542.00	67,90,758.00 Cr
L.Y.Development Fund		1,428.00	6,34,662.00	6,33,234.00 Cr
L.Y. Tuition Fees		55,356.00	62,12,880.00	61,57,524.00 Cr
SY Fees		5,01,384.00	74,43,927.00	69,42,543.00 Cr
S.Y.Development Fund		26,272.00	7,12,426.00	6,86,154.00 Cr
S.Y.Tuition Fees		4,68,385.00	67,24,774.00	62,56,389.00 Cr
S.Y.University Fee		6,727.00	6,727.00	02,00,000.00
TY Fees		1,91,491.00	58,71,720.00	56,80,229.00 Cr
T.Y.Development Fund		11,655.00	5,76,524.00	5,64,869.00 Cr
T.Y.Tuition Fees		1,79,836.00	52,95,196.00	51,15,360.00 Cr
irect Expenses		4,19,48,459.00	21,58,688.04	3,97,89,770.96 Dr
Educational Expenses		67,25,045.00	20,82,046.04	46,42,998.96 Dr
Departmental Expenses		4,18,479.00	41,986.00	3,76,493.00 Dr
Allied Science Expenses		3,560.00	11,000.00	3,560.00 Dr
Chemistry Lab Expenses		14,517.00		14,517.00 Dr
Electrical Lab. Expenses		6,057.00	64.00	5,993.00 Dr
Electronics Lab. Expenses		52,026.00	32.00	51,994.00 Dr
Library Expenses		35,585.00	37.00	35,548.00 Dr
Mechanical Lab Expenses		1,754.00	6.00	1,748.00 Dr
Networking Dept. Expenses		1,90,602.00	1,437.00	1,89,165.00 Dr
Training & Placement Expenses		85,504.00	40,000.00	45,504.00 Dr
			201	



Dr. Milind Khanapurkar Principal Maharshi Karve Stree Shikshan Sanetha's Cummine College of Engineering for Women Hingna, Nagpur-441110.

continued ...

Trial Balance : 1-Apr-2018 to 31-Mar-2019

Page 5

1ai Balance : 1-Apr-2018 to 31-Mar-2019	Opening	Transactions		Closing	
Ва	Balance	Debit	Credit	Balance	
Brought Forward	34,41,44,466.45 Cr	21,54,19,809.20	25,57,50,844.20	38,44,75,501.45 Cr	
Workshop Expenses		28,874.00	410.00	28,464.00 D	
Direct Expenses For Students		59,22,128.00	20,35,060.04	38,87,067.96 Dr	
Admission Processing Fee Expenses		60,020.00		60,020.00 D	
Education Fair Expenses		8,64,000.00		8,64,000.00 D	
Gathering Expenses		8,73,955.00	8,831.00	8,65,124.00 D	
Placement Expenses		4,18,780.00	4,09,872.00	8,908.00 D	
Printing of Souviner		1,25,760.00	331.00	1,25,429.00 D	
Project Expenses		99,545.00	5,084.00	94,461.00 D	
Scholarship to Students		22,67,871.00	16,10,608.04	6,57,262.96 D	
Sports Expenses		89,049.00	270.00	88,779.00 D	
Student Activity Expenses		3,98,948.00		3,98,948.00 Di	
Student Facility Expenses		7,24,200.00	64.00	7,24,136.00 Di	
Professional Charges		2,74,744.00		2,74,744.00 D	
Honorarium Paid		2,74,744.00		2,74,744.00 Di	
University / Board Related		1,09,694.00	5,000.00	1,04,694.00 D	
Affiliation Fee Paid		98,932.00	5,000.00	98,932.00 D	
University Committee Expenses		10,762.00	5,000.00	5,762.00 D	
Other Direct Expenses		50,41,898.00	29,202.00	50,12,696.00 Di	
Admission Campaign		36,23,187.00	25,994.00	35,97,193.00 Dr	
Advertiesment Expenses		14,18,711.00	3,208.00	14,15,503.00 Di	
Salaries & Wages		3,01,81,516.00	47,440.00	3,01,34,076.00 Dr	
Non Teaching Admin Salary		54,77,552.00	77,740.00	54,77,552.00 DI	
Non Teaching Admin Salary		54,77,552.00		54,77,552.00 Di	
Non Teaching Technical Salary		41,20,605.00		41,20,605.00 Di	
Non Teaching Technical Salary		41,20,605.00		41,20,605.00 Di	
Teaching Salary		1,89,55,437.00	1,935.00		
Teaching Salary		1,89,55,437.00	1,935.00	1,89,53,502.00 Dr 1,89,53,502.00 Dr	
Encashment of Leave Paid			1,935.00		
Gratuity Contribution Paid		32,696.00		32,696.00 D	
		5,57,401.00		5,57,401.00 Di	
Mediclaim Policy P.F.Administration Charges		3,51,817.00	0.070.00	3,51,817.00 Dr	
_		35,012.00	2,373.00	32,639.00 D	
P.F.Administrative Charges P.F.EDLI Contribution		400.00	7.00	393.00 D	
		25,648.00	1,725.00	23,923.00 D	
Provident Fund - Employer's Contribution		6,15,674.00	41,400.00	5,74,274.00 Dr	
Staff Improvement/ Welfare Expenses		9,274.00		9,274.00 D	
direct Incomes		70,310.00	2,52,759.00	1,82,449.00 Cr	
Other Income		66,242.00	2,04,091.00	1,37,849.00 Cr	
Admission Cancellation Charged Received		612.00	2,000.00	1,388.00 C	
Bank Interest Received		, m = 1 = -	71,011.00	71,011.00 Cr	
Exam Form Processing Fees Received		45,040.00	45,040.00		
Fees Forfieted			32,350.00	32,350.00 Cr	
Interest Accrued on MSEB Deposit		10 700	17,325.00	17,325.00 Cr	
Library Book Fine		18,590.00	18,590.00		
Misc. Receipts		2,000.00	17,773.00	15,773.00 Cr	

Carried Over

34,41,44,466.45 Cr

21,54,90,119.20 25,60,03,603.20

Hagpu:

38,46,57,950.45 Cr





	Opening	Transactions		Closing	
	Balance	Debit	Credit	Balance	
Brought Forward	34,41,44,466.45 Cr	21,54,90,119.20	25,60,03,603.20	38,46,57,950.45 Cr	
Rounding Off A/c			2.00	2.00 C	
Sale of Admission Form		4,068.00	48,668.00	44,600.00 Cr	
Sale of Admission Forms		4,068.00	48,668.00	44,600.00 Cr	
direct Expenses		4,09,18,149.87	4,04,190.87	4,05,13,959.00 Dr	
Establishment Expenses		3,67,15,940.87	4,03,810.87	3,63,12,130.00 Dr	
Office Expenses		2,42,74,596.87	1,82,698.87	2,40,91,898.00 Dr	
Bank Charges		17,768.87	5,369.87	12,399.00 Dr	
Electricity Expenses		33,79,933.00	63,328.00	33,16,605.00 Dr	
Entertainment Expenses		1,88,950.00	36,228.00	1,52,722.00 Dr	
Function Expenses		2,20,425.00	170.00	2,20,255.00 Dr	
Ground Maintenance Expenses		7,20,000.00		7,20,000.00 Dr	
Houses Keeping Expenses		10,64,806.00	5,467.00	10,59,339.00 Dr	
Infrastructure Facility Expenses		1,02,76,050.00	,	1,02,76,050.00 Dr	
Insurance Expenses		75,979.00		75,979.00 Di	
Internet Expenses		7,34,295.00	12,283.00	7,22,012.00 Dr	
Management Expenses		39,79,910.00	,_,_,,	39,79,910.00 Dr	
Microsoft License Fee - Expenses		2,46,250.00		2,46,250.00 Dr	
NAAC Expenses		4,08,622.00	37,218.00	3,71,404.00 Dr	
News Papers & Periodicals Expenses		14,897.00	,	14,897.00 D	
Office Expenses		95,997.00	5,965.00	90,032.00 D	
Postage Expenses		11,580.00	3,000.00	11,580.00 D	
Professional Charges Paid		33,925.00	627.00	33,298.00 D	
Sanitation Expenses		6,92,000.00	021100	6,92,000.00 Di	
Security Expenses		12,88,888.00	15,454.00	12,73,434.00 Dr	
Seminar Expenses		2,54,155.00	10,101100	2,54,155.00 Di	
Subscription for Journal		1,66,690.00	589.00	1,66,101.00 Di	
Telephone Expenses		9,976.00		9,976.00 D	
Wastage Management Expenses		3,60,000.00		3,60,000.00 Di	
		33,500.00		33,500.00 D	
Website Development Expenses		9,75,494.00	5,720.00	9,69,774.00 Di	
Printing & Stationery		9,75,494.00 520.00	5,720.00	520.00 D	
Binding Expenses		7,25,396.00	4,008.00	7,21,388.00 Di	
Printing Expenses		2,12,092.00	1,570.00	2,10,522.00 Di	
Stationary Expenses		37,486.00	142.00	37,344.00 D	
Xeroxing Expenses			52,200.00	63,73,208.00 Di	
Repairs & Maintenance		64,25,408.00	556.00	77,600.00 D	
Equipment AMC Expenses		78,156.00			
R & M - Building		21,13,867.00	10,126.00	21,03,741.00 Dr	
R & M - Computer		3,14,547.00	12,528.00	3,02,019.00 Di 9,37,130.00 Di	
R & M - Electrical		9,39,172.00	2,042.00	8,78,260.00 Di	
R & M - Equipment		8,90,754.00	12,494.00 480.00	7,66,688.00 D	
R & M - Furniture & Fixture		7,67,168.00		8,27,093.00 D	
R & M - Others		8,37,632.00	10,539.00	4,80,677.00 D	
R & M - Vehicle		4,84,112.00	3,435.00		
Travelling & Conveyance		50,40,442.00	1,63,192.00	48,77,250.00 Di	
Bus Transport Charges Paid		39,80,612.00	18,984.00 25,64,07,794.07	39,61,628.00 Di	
Carried Over	34,41,44,466.45 Cr	25,64,08,269.07	25,64,07,794.07	34,41,43,991.45 Cr	
\triangle		namuins.	Hagpui Nagpui	Kaislind	

Grand Total		25,64,08,269.07	25,64,08,269.07	
Profit & Loss A/c	34,41,44,466.45 Dr		475.00	34,41,43,991.45 Dr
Loss/Profit on Assets Sold/Written Off			380.00	380.00 Cr
Depreciation Account		41,81,337.00		41,81,337.00 Dr
Amounts Written Off		20,872.00		20,872.00 Dr
Travelling Expneses		9,79,825.00	1,42,508.00	8,37,317.00 Dr
Transport & Octroi Expenses		7,317.00		7,317.00 Dr
Conveyance Expenses		72,688.00	1,700.00	70,988.00 Dr
Brought Forward	34,41,44,466.45 Cr	25,64,08,269.07	25,64,07,794.07	34,41,43,991.45 Cr
	Balance	Debit	Credit	Balance
	Opening	Transactions		Closing
Trial Balance : 1-Apr-2018 to 31-Mar-2019			Page 7	





Dr. B. P. Joshi
(Principal)

MKSSS's, Cummins College of Engg. for Women

Hingae, Nagpur-441110

Dr. Milind Khanapurkar Principal Adharshi Karvo Stres Shikshan Sanetha's Furnmine College of Engineering for Women Hingna, Nagpur-441110.

Maharshi Karve Stree Shikshan Samstha MKSSS Cummins college of Engineering for Women, Nagpur Significant Accounting Policies and Notes to Accounts For the year 2018-19

A. Significant Accounting Policies

1. Basis of Accounting:

The Financial Statement have been prepared in accordance with Generally Accepted Accounting Principles (GAAP) in India under historical cost convention.

2. Revenue and Expenditure Recognition:

In accordance with the extant hosted on the official website of the Shikshan Shulka Samiti, Maharashtra State, Income as well as Expenditure of Cummins college of Engineering, Nagpur is accounted for on accrual basis.

3. Donations:

General donations as well as conditional donations are credited either to Reserve fund or Permanent fund or Endowment fund or Specific donations, as per the stipulations specified in the Rules of the Samstha.

4. Employee Benefits:

Contribution paid towards Gratuity to Life Insurance Corporation of India (LIC) is treated as expenditure. Gratuity amount is paid to employee at the time of separation or Retirement through Head Office.

5. Fixed Assets:

Fixed Assets are stated at their Original cost of acquisition including incidental expenses related to acquisition and installation.

6. Depreciation:

- i) Depreciation on fixed assets is provided on the straight line basis at the rates as decided by the Management.
- ii) Depreciation on addition during the year is provided for the full year, irrespective of the actual date of acquisition. Depreciation on asset sold / discarded / demolished during the year is not provided.





iii) Depreciation on Fixed assets acquired out of Government grants, Specific donations & Donations in kind is adjusted against the respective funds.

Abhay Upadhye

Partner

Membership No. 049354

For and on behalf of

K.K. Mankeshwar & Co.,

Chartered Accountants FRN 106009W Nagpur, dated the

6th June, 2019



Dr. Milind Khanapurkar Principal Mahershi Karve Stree Shikshan Sanetha's Cummins College of Engineering for Women Hingna, Nagyur-44110.